

Technical Data Sheet

0805 Package Chip LED(1.0mm Height)

17-21/GHC-XS1T2M/3T

Features

- Package in 8mm tape on 7" diameter reel.
- Compatible with automatic placement equipment.
- Compatible with infrared and vapor phase reflow solder process.
- Mono-color type.
- Pb-free.
- The product itself will remain with in RoHS compliant version.

Descriptions

- The 17-21 SMD LED is much smaller than lead frame type components, thus enable smaller board size, higher packing density, reduced storage space and finally smaller equipment to be obtained.
- Besides, lightweight makes them ideal for miniature applications. etc.

Applications

- Backlighting in dashboard and switch.
- Telecommunication: indicator and backlighting in telephone and fax.
- Flat backlight for LCD, switch and symbol.
- General use.

Device Selection Guide

David No.	Chip	E:44 - J.Cl	Resin Color	
Part No.	Material	Emitted Color		
17-21/GHC-XS1T2M/3T	InGaN	Brilliant Green	Water Clear	

Everlight Electronics Co., Ltd. http://www.everlight.com Rev.1 Page: 1 of 10

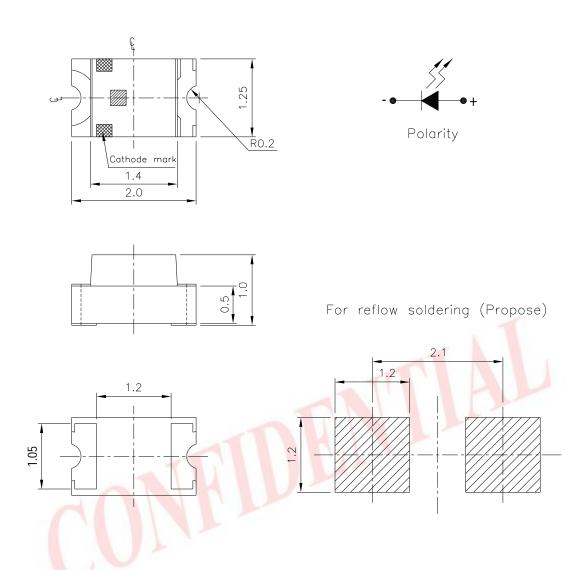
Device No.: SZDSE-171-G63 Prepared date:19-May-2008 Prepared by:Deng AnJia
Release Date:2008-09-20 00:16:10.0

Expired Period: Forever

LifecyclePhase:正式發行

Revision

Package Outline Dimensions



Note: The tolerances unless mentioned is ± 0.1 mm, Unit = mm

Everlight Electronics Co., Ltd.

Device No.: SZDSE-171-G63

Revision : 1

LifecyclePhase:正式發行

http://www.everlight.com

Rev.1

Page: 2 of 10

Prepared date:19-May-2008 Prepared by:DengAnJia Release Date:2008-09-20 00:16:10.0

Expired Period: Forever



Absolute Maximum Ratings (Ta=25

Parameter	Symbol	Rating	Unit
Reverse Voltage	V_R	5	V
Forward Current	I_{F}	25	mA
Peak Forward Current (Duty 1/10 @1KHz)	I_{FP}	100	mA
Power Dissipation	P_d	95	mW
ElectrostaticDischarge (HBM)	ESD	150	V
Operating Temperature	Topr	- 40 ∼ +85	
Storage Temperature	Tstg	-40 ~ +90	
Soldering Temperature	Tsol	Reflow Soldering: 260 Hand Soldering: 350	for 10 sec

Electro-Optical Ch	aracteristi	ics (Ta=2	5)	- 11	TI	L	
Parameter	Symbol	Min.	Тур.	Max.	Unit	Condition	
Luminous Intensity	I _v	180	1	450	mcd		
Viewing Angle	2 1/2	4-1	140		deg		
Peak Wavelength	p	<u></u>	518		nm		
Dominant Wavelength	d	515		530	nm	I _F =20mA	
Spectrum Radiation Bandwidth			35		nm		
Forward Voltage	V_{F}	2.75		3.95	V		
Reverse Current	I_R			50	μA	$V_R=5V$	

Notes:

- 1.Tolerance of Luminous Intensity ±11%
- 2. Tolerance of Dominant Wavelength ±1nm
- 3.Tolerance of Forward Voltage ±0.1V

Everlight Electronics Co., Ltd. http://www.everlight.com Rev.1 Page: 3 of 10 Device No.: SZDSE-171-G63 Prepared date:19-May-2008 Prepared by:DengAnJia Revision Release Date:2008-09-20 00:16:10.0 : 1

LifecyclePhase:正式發行 **Expired Period: Forever**



Bin Range Of Dom. Wavelength

Groups	Bin	Min	Max	Unit	Condition	
X	W	515	520			
	X	520	525	nm	I _F =20mA	
	Y	525	530			

Bin Range Of Luminous Intensity

Bin	Min	Max	Unit	Condition	
S1	180	225			
S2	225	285]	I _F =20mA	
T1	285	360	mcd		
T2	360	450			

Bin Range Of Forward Voltage

Groups	Bin	Min	Max	Unit	Condition	
М	5	2.75	3.05		1	
	6	3.05	3.35	nm	I _F =20mA	
	7	3.35	3.65			
	8	3.65	3.95		1	

Notes:

Revision

: 1

- 1. Tolerance of Luminous Intensity ±11%
- 2.Tolerance of Dominant Wavelength ±1nm
- 3. Tolerance of Forward Voltage ±0.1V

Everlight Electronics Co., Ltd. http://www.everlight.com Rev.1 Page: 4 of 10 Device No.: SZDSE-171-G63 Prepared date:19-May-2008 Prepared by:DengAnJia

Release Date:2008-09-20 00:16:10.0

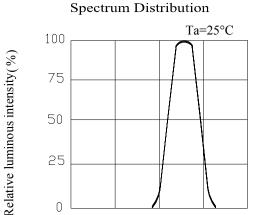
LifecyclePhase:正式發行 Expired Period: Forever

25

400

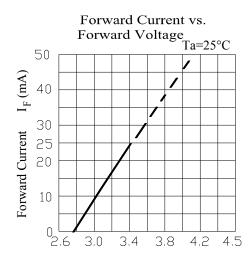
17-21/GHC-XS1T2M/3T

Typical Electro-Optical Characteri



Wavelength λ(nm)

450



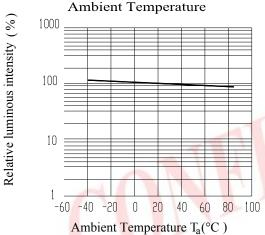
Forward Voltage $V_F(V)$

Luminous Intensity vs.

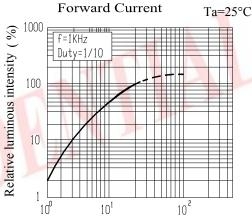
500

550

600

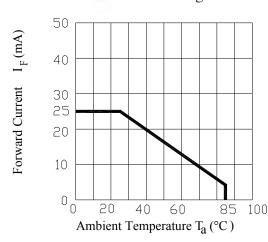


Luminous Intensity vs

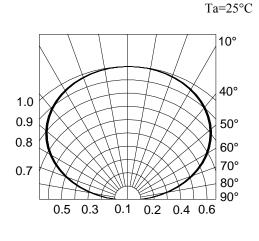


Forward Current I_F (mA)

Forward Current Derating Curve



Radiation Diagram



Everlight Electronics Co., Ltd.

: 1

Revision

Device No.: SZDSE-171-G63

http://www.everlight.com Prepared date:19-May-2008 Rev.1

Page: 5 of 10

Prepared by:DengAnJia

Release Date:2008-09-20 00:16:10.0

LifecyclePhase:正式發行 **Expired Period: Forever**



Label explanation

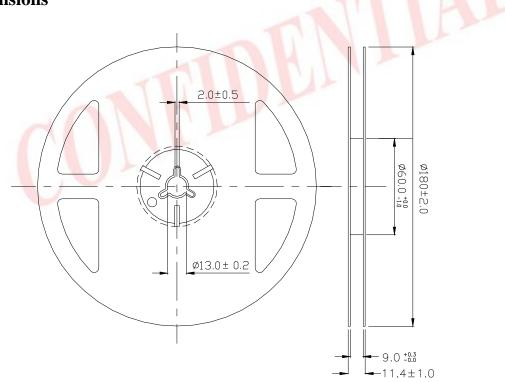
CAT: Luminous Intensity (mcd)

HUE: Dom. Wavelength (nm)

REF: Forward Voltage (V)



Reel Dimensions



Note: The tolerances unless mentioned is ± 0.1 mm, Unit = mm

Everlight Electronics Co., Ltd.

Prepared date:19-May-2008

Rev.1

Page: 6 of 10

Device No.: SZDSE-171-G63

: 1

Revision

Release Date:2008-09-20 00:16:10.0

Prepared by:DengAnJia

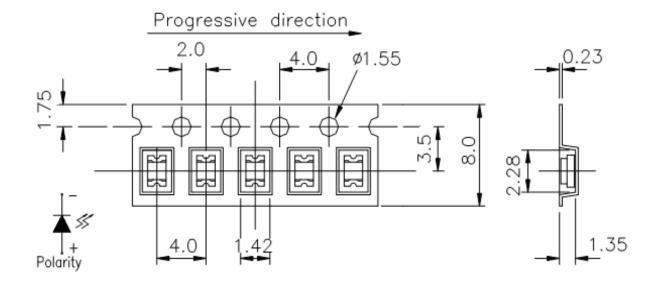
LifecyclePhase:正式發行

http://www.everlight.com

Expired Period: Forever

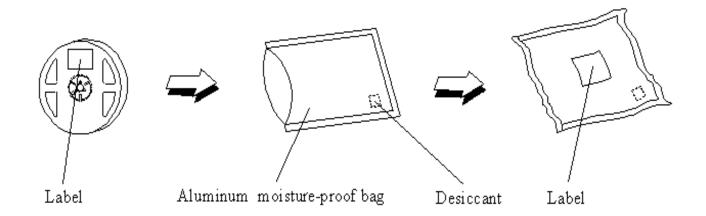


Carrier Tape Dimensions: Loaded quantity 3000 PCS per reel



Note: The tolerances unless mentioned is ± 0.1 mm, Unit = mm

Moisture Resistant Packaging



Everlight Electronics Co., Ltd.

Device No.: SZDSE-171-G63

Revision : 1

LifecyclePhase:正式發行

http://www.everlight.com

Rev.1

Page: 7 of 10

Prepared date:19-May-2008

Prepared by:DengAnJia Release Date:2008-09-20 00:16:10.0

Expired Period: Forever



Reliability Test Items And Conditions

The reliability of products shall be satisfied with items listed below.

Confidence level: 90 %

LTPD: 10 %

No.	Items	Test Condition	Test Hours/Cycles	Sample Size	Ac/Re
1	Reflow Soldering	Temp.: 260 ±5 Min. 5sec.	6 Min.	22 PCS.	0/1
2	Temperature Cycle	H:+100 15min 5 min L:-40 15min	300 Cycles	22 PCS.	0/1
3	Thermal Shock	H:+100 5min 10 sec L:-10 5min	300 Cycles	22 PCS.	0/1
4	High Temperature Storage	Temp.: 100	1000 Hrs.	22 PCS.	0/1
5	Low Temperature Storage	Temp. : -40	1000 Hrs.	22 PCS.	0/1
6	DC Operating Life	$I_F = 20 \text{ mA}$	1000 Hrs.	22 PCS.	0/1
7	Hig <mark>h</mark> Tem <mark>pe</mark> rat <mark>u</mark> re / H <mark>ig</mark> h Humidity	85 / 85%RH	1000 Hrs.	22 PCS.	0/1

Everlight Electronics Co., Ltd. http://www.everlight.com Rev.1 Page: 8 of 10 Device No.: SZDSE-171-G63 Prepared date:19-May-2008 Prepared by:DengAnJia

Expired Period: Forever

Revision : 1 Release Date:2008-09-20 00:16:10.0

LifecyclePhase:正式發行

Precautions For Use

1. Over-current-proof

Customer must apply resistors for protection, otherwise slight voltage shift will cause big current change (Burn out will happen).

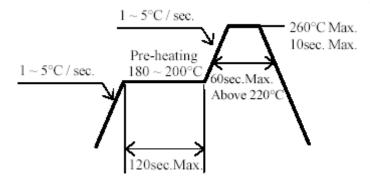
2. Storage time

- 2.1 Do not open moisture proof bag before the products are ready to use.
- 2.2 Before opening the package: The LEDs should be kept at 30 or less and 90%RH or less.
- 2.3 After opening the package: The LED's floor life is 1 year under 30 or less and 60% RH or less. If unused LEDs remain, it should be stored in moisture proof packages.
- 2.4 If the moisture absorbent material (silica gel) has faded away or the LEDs have exceeded the storage time, baking treatment should be performed using the following conditions.

 Baking treatment: 60±5 for 24 hours.

3. Soldering Condition

3.1 Pb-free solder temperature profile



- 3.2 Reflow soldering should not be done more than two times.
- 3.3 When soldering, do not put stress on the LEDs during heating.
- 3.4 After soldering, do not warp the circuit board.

Everlight Electronics Co., Ltd. http://www.everlight.com Rev.1 Page: 9 of 10

Device No.: SZDSE-171-G63 Prepared date:19-May-2008 Prepared by:DengAnJia

Revision: 1 Release Date:2008-09-20 00:16:10.0

LifecyclePhase:正式發行 Expired Period: Forever

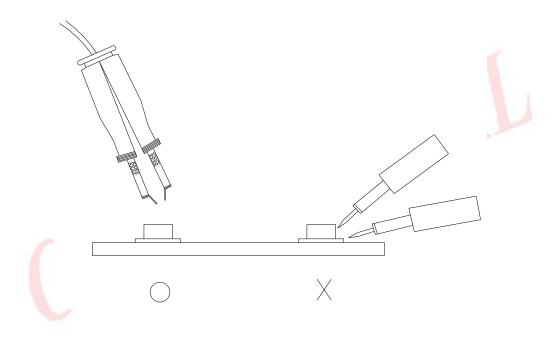


4. Soldering Iron

Each terminal is to go to the tip of soldering iron temperature less than 350 for 3 seconds within once in less than the soldering iron capacity 25W. Leave two seconds and more intervals, and do soldering of each terminal. Be careful because the damage of the product is often started at the time of the hand solder.

5.Repairing

Repair should not be done after the LEDs have been soldered. When repairing is unavoidable, a double-head soldering iron should be used (as below figure). It should be confirmed beforehand whether the characteristics of the LEDs will or will not be damaged by repairing.



EVERLIGHT ELECTRONICS CO., LTD.

Office: No 25, Lane 76, Sec 3, Chung Yang Rd, Tucheng, Taipei 236, Taiwan, R.O.C Tel: 886-2-2267-2000, 2267-9936

Fax: 886-2267-6244, 2267-6189, 2267-6306

http://www.everlight.com

Everlight Electronics Co., Ltd. http://www.everlight.com Rev.1 Page: 10 of 10 Device No.: SZDSE-171-G63 Prepared date:19-May-2008 Prepared by:DengAnJia

Revision : 1 Release Date:2008-09-20 00:16:10.0

LifecyclePhase:正式發行 Expired Period: Forever