



the sensor people





Figure can vary

Part no.: 50118823 CML730i-R05-480.A/CV-M12 Light curtain receiver





# **Contents**

- Technical data
- . Dimensioned drawings
- Electrical connection
- · Operation and display
- Suitable transmitters
- · Part number code
- Notes
- Accessories



### **Technical data**

| Basic data                         |   |
|------------------------------------|---|
| Series                             | 730   |
| Operating principle                | Throughbeam principle   |
| Device type                        | Receiver  |
| Contains                           | 2x BT-NC sliding block  |
| Application                        | Detection of transparent objects Object measurement   |
| Optical data                       |   |
| Operating range                    | Guaranteed operating range  |
| Operating range                    | 0.1 4.5 m   |
| Operating range, transparent media | 0.1 1.75 m  |
| Operating range limit              | Typical operating range   |
| Operating range limit              | 0.1 6 m   |
| Measurement field length           | 480 mm  |
| Number of beams                    | 96 Piece(s)   |
| Beam spacing                       | 5 mm  |
| Measurement data                   |   |
| Minimum object diameter            | 10 mm   |
| Electrical data                    |   |
| Protective circuit                 | Polarity reversal protection<br>Short circuit protected<br>Transient protection                     |
| Performance data                   |   |
| Supply voltage U <sub>B</sub>      | 18 30 V , DC  |
| Residual ripple                    | 0 15 % , From U <sub>B</sub>  |
| Open-circuit current               | 0 165 mA , The specified values refer to the entire package consisting of transmitter and receiver. |
| Outputs                            |   |
| Number of analog outputs           | 2 Piece(s)  |
| Analog outputs                     |   |
| Current                            | 0 24 mA   |
| Voltage                            | 0 11 V  |
| Analog output 1                    |   |
| Туре                               | Voltage   |
| **                                 |   |
| Analog output 2                    |   |



| Inputs/outputs selectable           | 400 4  |   |
|-------------------------------------|--|---|
| Output current, max.                | 100 mA   |   |
| Input resistance                    | 6,000 Ω  |   |
| Number of inputs/outputs selectable | 2 Piece(s)   |   |
| Туре                                | Inputs/outputs selectable  |   |
| Voltage type, outputs               | DC   |   |
| Switching voltage, outputs          | Typ. U <sub>B</sub> / 0 V  |   |
| Voltage type, inputs                | DC   |   |
| Switching voltage, inputs           | high: ≥6V<br>low: ≤4V  |   |
| Input/output 1                      |  |   |
| Activation/disable delay            | 1 ms   |   |
| iming                               |  |   |
| eadiness delay                      | 450 ms   |   |
| ycle time                           | 1.11 ms  |   |
| esponse time per beam               | 10 μs  |   |
| aurica interfera                    |  |   |
| ervice interface<br>ype             | IO-Link  |   |
| IO-Link                             |  |   |
| Function                            | Configuration via software<br>Service                                |   |
|                                     |  |   |
| onnection umber of connections      | 2 Piece(s)   |   |
| lug outlet                          | Axial  |   |
|                                     | Axiai  | _ |
| Connection 1                        | Configuration interface  |   |
| Function                            | Configuration interface<br>Signal IN<br>Signal OUT<br>Voltage supply |   |
| Type of connection                  | Connector  |   |
| Thread size                         | M12  |   |
| Туре                                | Male   |   |
| Material                            | Metal  |   |
| No. of pins                         | 8 -pin   |   |
| Encoding                            | A-coded  |   |
| Connection 2                        |  |   |
| Function                            | Connection to transmitter  |   |
| Type of connection                  | Connector  |   |
| Thread size                         | M12  |   |
| Туре                                | Female   |   |
| Material                            | Metal  |   |
| No. of pins                         | 5 -pin   |   |
| Encoding                            | A-coded  |   |
|                                     |  |   |
| lechanical data                     |  |   |

Cubic

29 mm x 35.4 mm x 555 mm

Metal , Aluminum

Design

Dimension (W x H x L)

Housing material



| Lens cover material | Plastic                                      |  |
|---------------------|--|--|
| Net weight          | 700 g  |  |
| Housing color       | Silver                                       |  |
| Type of fastening   | Groove mounting Via optional mounting device |  |

| Operation and display |                      |  |
|-----------------------|----------------------|--|
| Type of display       | LED<br>OLED display  |  |
| Number of LEDs        | 2 Piece(s)           |  |
| Type of configuration | Software<br>Teach-in |  |
| Operational controls  | Membrane keyboard    |  |

| Environmental data             |           |
|--------------------------------|-----------|
| Ambient temperature, operation | -30 60 °C |
| Ambient temperature, storage   | -40 70 °C |

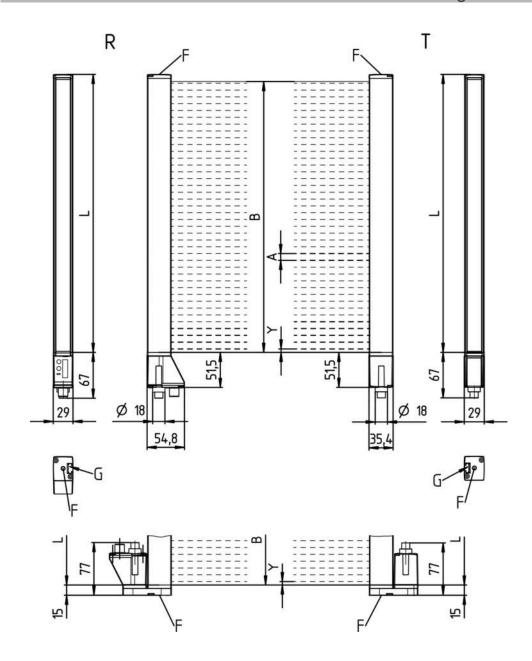
| Certifications       |               |
|----------------------|---------------|
| Degree of protection | IP 65         |
| Protection class     | III           |
| Certifications       | c CSA US      |
| Standards applied    | IEC 60947-5-2 |

| Classification        |          |  |
|-----------------------|----------|--|
| Customs tariff number | 90314990 |  |
| eCl@ss 8.0            | 27270910 |  |
| eCl@ss 9.0            | 27270910 |  |
| ETIM 5.0              | EC002549 |  |
| ETIM 6.0              | EC002549 |  |

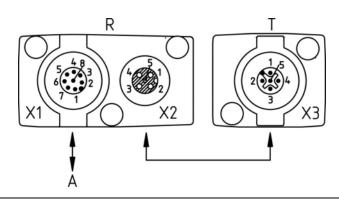
# **Dimensioned drawings**

All dimensions in millimeters





- A Beam spacing 5 mm B Measurement field length 480 mm
- F M6 thread
- G Fastening groove
- L Profile length 488 mm
- T Transmitter
- R Receiver
- Y 2.5 mm



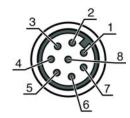


APWR / SW IN/OUT

### **Electrical connection**

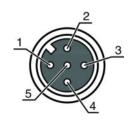
| Connection 1       |   |  |
|--------------------|---|--|
| Function           | Configuration interface Signal IN Signal OUT Voltage supply |  |
| Type of connection | Connector   |  |
| Thread size        | M12   |  |
| Туре               | Male  |  |
| Material           | Metal   |  |
| No. of pins        | 8 -pin  |  |
| Encoding           | A-coded   |  |

| Pin | Pin assignment |
|-----|----------------|
| 1   | V+             |
| 2   | I/O 1          |
| 3   | GND            |
| 4   | IO-Link        |
| 5   | I/O 2          |
| 6   | OUT V          |
| 7   | OUT mA         |
| 8   | AGND           |



| Connection 2       |                           |
|--------------------|---------------------------|
| Function           | Connection to transmitter |
| Type of connection | Connector                 |
| Thread size        | M12                       |
| Туре               | Female                    |
| Material           | Metal                     |
| No. of pins        | 5 -pin                    |
| Encoding           | A-coded                   |

| Pin | Pin assignment |
|-----|----------------|
| 1   | FE/SHIELD      |
| 2   | V+             |
| 3   | GND            |
| 4   | RS 485 Tx+     |
| 5   | RS 485 Tx-     |





### **Operation and display**

### **LEDs**

| LED | Display                  | Meaning                                |
|-----|--------------------------|--|
| 1   | Green, continuous light  | Operational readiness                  |
|     | Green, flashing          | Teach / error                          |
|     |                          | Measurement frequency display          |
| 2   | Yellow, continuous light | Light path free, with function reserve |
|     | Yellow, flashing         | No function reserve                    |
|     | Off                      | Object detected                        |

### Suitable transmitters

| Part no. | Designation               | Article                      | Description   |
|----------|---------------------------|------------------------------|---|
| 50118581 | CML730i-<br>T05-480.A-M12 | Light curtain<br>transmitter | Operating range: 0.1 4 m<br>Connection: Connector, M12, Axial, 5 -pin |

### Part number code

Part designation: CML7XXi-YZZ-AAAA.BCCCDDD-EEEFFF

| CML  | Operating principle: Measuring light curtain   |  |  |  |  |
|------|--|--|--|--|--|
| 7XXi | <b>Series:</b> 720i: 720i series 730i: 730i series   |  |  |  |  |
| Υ    | Device type: T: transmitter R: receiver  |  |  |  |  |
| ZZ   | Beam spacing: 05: 5 mm 10: 10 mm 20: 20 mm 40: 40 mm   |  |  |  |  |
| AAAA | Measurement field length [mm], dependent on beam spacing   |  |  |  |  |
| В    | Equipment: A: connector outlet, axial R: rear connector outlet   |  |  |  |  |
| ccc  | Interface: L: IO-Link /CN: CANopen /PB: PROFIBUS /PN: PROFINET /CV: Analog current and voltage output /D3: RS 485 Modbus |  |  |  |  |
| DDD  | Special equipment: -PS: Power Setting  |  |  |  |  |
| EEE  | Electrical connection:<br>M12: M12 connector   |  |  |  |  |
| FFF  | -EX: Explosion protection:   |  |  |  |  |

| N  | _ | 4 | • |
|----|---|---|---|
| 14 | v | u |   |

A list with all available device types can be found on the Leuze electronic website at www.leuze.com.



#### **Notes**

#### Observe intended use!

- · This product is not a safety sensor and is not intended as personnel protection.
- · The product may only be put into operation by competent persons.
- · Only use the product in accordance with its intended use.

#### For UL applications:

- · For UL applications, use is only permitted in Class 2 circuits in accordance with the NEC (National Electric Code).
- These proximity switches shall be used with UL Listed Cable assemblies rated 30V, 0.5A min, in the field installation, or equivalent (categories: CYJV/CYJV7 or PVVA/PVVA7)

#### **Accessories**

# Connection technology - Connection cables

| Part no. | Designation            | Article          | Description  |
|----------|------------------------|------------------|--|
| 50135128 | KD S-M12-8A-<br>P1-050 | Connection cable | Connection 1: Connector, M12, Axial, Female, A-coded, 8 -pin Connection 2: Open end Shielded: Yes Cable length: 5,000 mm Sheathing material: PUR |

### Connection technology - Interconnection cables

| Part no. | Designation                     | Article               | Description   |
|----------|---------------------------------|-----------------------|---|
|          | KDS DN-M12-5A-<br>M12-5A-P3-050 | Interconnection cable | Suitable for interface: IO-Link, DeviceNet, CANopen<br>Connection 1: Connector, M12, Axial, Female, A-coded, 5 -pin<br>Connection 2: Connector, M12, Axial, Male, A-coded, 5 -pin<br>Shielded: Yes<br>Cable length: 5,000 mm<br>Sheathing material: PUR |

# Mounting technology - Mounting brackets

| Part no.     | Designation    | Article             | Description  |
|--------------|----------------|---------------------|--|
| <br>50142900 | BT 700M.5-2SET | Mounting device set | Contains: 2x mounting brackets, 1 teach template, 4 M6 x 10 screws Design of mounting device: Bracket mounting Fastening, at system: Through-hole mounting, T slotted hole Mounting bracket, at device: Screw type, Sliding block Type of mounting device: Rigid Material: Steel |

Leuze electronic GmbH + Co. KG, In der Braike 1, 73277 Owen Phone: +49 7021 573-0, Fax: +49 7021 573-199



# Mounting technology - Swivel mounts

|     | Part no. | Designation | Article | Description   |
|-----|----------|-------------|---------|---|
| EE. | 429046   | BT-2R1      | set     | Contains: 2x BT-R swivel mount, 1 cylinder for mounting on the light curtain Fastening, at system: Through-hole mounting Mounting bracket, at device: Clampable Type of mounting device: Turning, 360° Material: Metal, Plastic |

|     | Part no. | Designation                     | Article | Description  |
|-----|----------|---------------------------------|---------|--|
| 166 | 50121098 | SET<br>MD12-US2-IL1.1<br>+ Zub. |         | Interface: USB Connections: 2 Piece(s) Degree of protection: IP 20 |

### Services

| Part no. | Designation | Article          | Description   |
|----------|-------------|------------------|---|
| S981001  | CS10-S-110  | Start-up support | Details: Performed at location of customer's choosing, duration: max. 10 hours. Conditions: Devices and connection cables are already mounted, price not including travel costs and, if applicable, accommodation expenses. Restrictions: No mechanical (mounting) and electrical (wiring) work performed, no changes (attachments, wiring, programming) to third-party components in the nearby environment. |
| S981005  | CS10-T-110  | Product training | Details: Location and content to be agreed upon, duration: max. 10 hours. Conditions: Price not including travel costs and, if applicable, accommodation expenses. Restrictions: Travel costs and accommodation expenses charged separately and according to expenditure.   |

#### Note

A list with all available accessories can be found on the Leuze electronic website in the Download tab of the article detailed page.