



the sensor people





Part no.: 50138507 Set PRK5.R3/4P DTKS 30x50 Polarized retro-reflective photoelectric sensor set







Figure can vary

Contents

- Technical data
- Dimensioned drawings
- Electrical connection
- Diagrams
- · Operation and display
- · Reflectors & reflective tapes
- · Part number code
- Notes
- Accessories



Technical data

Basic data			
Series	5		
Operating principle	Reflection principle		
Contains	Reflector DTKS 30x50 (50136770)		
Application	Detection of empty bottles		
Special design			
Special design	Article set		
Optical data			
Operating range	Guaranteed operating range		
Operating range	0.1 0.3 m , With reflector DTKS 30x50		
Operating range limit	Typical operating range		
Operating range limit	0.1 0.3 m , With reflector DTKS 30x50		
Light source	LED , Red		
LED light wavelength	620 nm		
LED group	Exempt group (in acc. with EN 62471)		
Transmitted-signal shape	Pulsed		
Electrical data			
Protective circuit			
Performance data			
Supply voltage U _B	10 30 V , DC , Incl. residual ripple		
Residual ripple	0 15 % , From U _B		
Open-circuit current	0 20 mA		
Outputs			
Number of digital switching outputs	2 Piece(s)		
Switching outputs			
Voltage type	DC		
Switching current, max.	100 mA		
Switching voltage	high: ≥(U _B -2.5V) low: ≤2.5V		
Switching output 1			
Switching element	Transistor , PNP		
Switching principle	Light switching		
Switching output 2			
Switching element	Transistor , PNP		
Switching principle	Dark switching		
Timing			
Timing Switching frequency	500 H ₂		
Switching frequency Response time	500 Hz 1 ms		
Readiness delay	300 ms		
Connection			
Connection			



Connection 1		
Function	Signal OUT Voltage supply	
Type of connection	Cable	
Cable length	2,000 mm	
Sheathing material	PUR	
Cable color	Black	
Number of conductors	4 -wire	
Wire cross section	0.2 mm ²	

Mechanical data		
Dimension (W x H x L)	14 mm x 32.5 mm x 20.2 mm	
Housing material	Plastic , ABS	
Lens cover material	Plastic	
Net weight	70 g	
Housing color	Black Red	

Operation and display		
Type of display	LED	
Number of LEDs	2 Piece(s)	

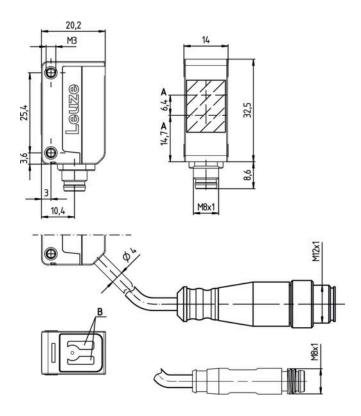
Environmental data		
Ambient temperature, operation	-40 60 °C	
Ambient temperature, storage	-40 70 °C	

Certifications	
Degree of protection	IP 67
Protection class	III
Certifications	c UL US
Standards applied	IEC 60947-5-2

Classification	
Customs tariff number	85365019
eCl@ss 8.0	27270902
eCl@ss 9.0	27270902
ETIM 5.0	EC002717
ETIM 6.0	EC002717

Dimensioned drawings

All dimensions in millimeters



A Optical axis B Indicator diode

Electrical connection

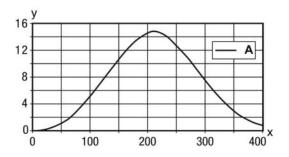
Connection 1	
Function	Signal OUT Voltage supply
Type of connection	Cable
Cable length	2,000 mm
Sheathing material	PUR
Cable color	Black
Number of conductors	4 -wire
Wire cross section	0.2 mm ²

Conductor color	Conductor assignment
Brown	V+
White	OUT 2
Blue	GND
Black	OUT 1



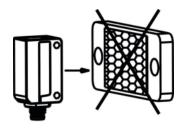
Diagrams

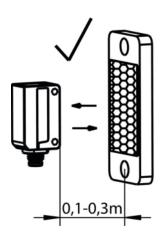
Typ. function reserve



- Distance [mm] Function reserve DTKS 30x50

Mounting





Operation and display

LEDs

LED	Display	Meaning
1	Yellow, continuous light	Light path free
	Yellow, flashing	No function reserve
2	Green, continuous light	Operational readiness



Reflectors & reflective tapes

	Part no.	Designation	Operating range/ Operating range limit	Description
•	50136770	DTKS 30x50	0.1 0.3 m 0.1 0.3 m	Design: Rectangular Reflective surface: 25.9 mm x 42.5 mm Triple reflector size: 2.3 mm Material: Plastic Base material: Plastic Chemical designation of the material: PMMA Fastening: Through-hole mounting, Adhesive

Part number code

Part designation: AAA5d.EE/ ff-GG-hh-I

AAA5	Operating principle / construction: HT5: diffuse reflection sensor with background suppression LS5: throughbeam photoelectric sensor transmitter LE5: throughbeam photoelectric sensor receiver ET5: energetic diffuse reflection sensor FT5: diffuse reflection sensor with fading PRK5: retro-reflective photoelectric sensor with polarization filter
d	Light type: n/a: red light I: infrared light
EE	Equipment: 1: adjustable range M: for semi-transparent objects H: for the detection of transparent films X: reinforced fading 3: teach-in via button R: combination product for reflector DTKS 30x50
ff	Switching output / function / OUT10UT2 (OUT1 = pin 4, OUT2 = pin 2): 2: NPN transistor output, light switching N: NPN transistor output, dark switching 4: PNP transistor output, light switching P: PNP transistor output, dark switching X: pin not used 9: deactivation input (deactivation with high signal) D: deactivation input (deactivation with low signal)
GG	Design: P1: narrow light beam
hh	Electrical connection: n/a: cable, standard length 2000 mm, 4-wire M8: M8 connector, 4-pin (plug) M8.3: M8 connector, 3-pin (plug) 200-M8: cable, length 200 mm with M8 connector, 4-pin, axial (plug) 200-M8.3: cable, length 200 mm with M8 connector, 3-pin, axial (plug) 200-M12: cable, length 200 mm with M12 connector, 4-pin, axial (plug) M8.1: Snap-in, M8 connector, 4-pin (plug)
I	Configuration: P1: different configuration

Note					
A list with all available device types can be found on the Leuze electronic website at www.leuze.com.					



Notes

Observe intended use!

- · This product is not a safety sensor and is not intended as personnel protection.
- · The product may only be put into operation by competent persons.
- · Only use the product in accordance with its intended use.

For UL applications:

- · Only for use in "class 2" circuits
- These proximity switches shall be used with UL Listed Cable assemblies rated 30V, 0.5A min, in the field installation, or equivalent (categories: CYJV/CYJV7 or PVVA/PVVA7)
- Sum of the output currents for both outputs, 50 mA for ambient temperatures > 40 °C

Accessories

Mounting technology - Mounting brackets

Part no.	Designation	Article	Description
50118542	BT 200M.5	Mounting bracket	Design of mounting device: Angle, L-shape Fastening, at system: Through-hole mounting Mounting bracket, at device: Screw type, Suited for M3 screws Type of mounting device: Adjustable Material: Stainless steel
50124651	BT 205M-10SET	Mounting device set	Contains: 10x Design of mounting device: Angle, L-shape Fastening, at system: Through-hole mounting Mounting bracket, at device: Screw type Type of mounting device: Rigid Material: Metal

Mounting technology - Rod mounts

Part no.	Designation	Article	Description
50117255	BTU 200M-D12	Mounting system	Contains: 2x M3 x 16 screw, 2 M3 x 20 screws, 2x position washers Design of mounting device: Mounting system Fastening, at system: For 12 mm rod, Sheet-metal mounting Mounting bracket, at device: Screw type, Suited for M3 screws Type of mounting device: Clampable, Adjustable, Turning, 360° Material: Metal

Note

A list with all available accessories can be found on the Leuze electronic website in the Download tab of the article detailed page.