IEC Appliance Inlet C14 or C18 with Fuseholder 1- or 2-pole







70° C

Description

Panel mount :

Screw-on mounting from front or rear-side

- 2 Functions:

Appliance Inlet protection class I or II, fuse-links 5 x 20 mm 1- or 2-pole

- V-Lock notch standard
- Meets the requirements of IEC 60335-1 for appliances in unattended use. This includes the enhanced requirements of glow wire tests acc. to IEC 60695-2-11 or -12 &-13.
- Solder terminals 3.8 x 0.8 mm or quick connect terminals 6.3 x 0.8

See below:

Approvals and Compliances

Characteristics

- All single elements are already wired
- With slotted screw type fuseholder
- Suitable for use in equipment according to IEC/UL 62368-1

Other versions on request

- Fuse carrier with IP65 protection degree

pdf data sheet, html datasheet, General Product Information, Approvals, Distributor-Stock-Check, Accessories, Detailed request for product

Technical Data

Ratings IEC	10A / 250VAC; 50Hz	Appliance inlet/-outlet	C1
Ratings UL/CSA	10A / 250VAC; 60Hz		UL
Dielectric Strength	> 2 kVAC between L-N > 3 kVAC between L/N-PE		(foi
	(1 min/50 Hz)	Fuseholder	1-/
Allowable Operation Temperature	-25°C to 70°C		for
IP-Protection	from front side IP40 acc. to IEC 60529	Rated Power Acceptance @	5 x
Protection against electric shock	Suitable for appliances with protection class I or II acc. to IEC 61140	Ta 23 °C Power Acceptance @ Ta >	_pe
Terminal	Solder/Quick Connect Terminal	23°C	am
Panel Thickness S	Screw: max 6 mm Mounting screw torque max 0.5 Nm		ves
Material: Housing	Thermoplastic, black, UL 94V-0		

Appliance inlet/-outlet	C14 or C18 acc. to IEC 60320-1,
	UL 60320-1, CSA C22.2 no. 60320-1
	(for cold conditions) pin-temperature 70
	°C, 10A, Protection Class I or II
Fuseholder	1-/2-pole, Shocksafe category PC2
	acc. to IEC 60127-6,
	for fuse-links 5 x 20 mm
Rated Power Acceptance @	5 x 20: 1.6W (1 pole)/ 1.6W (2-pole)
Ta 23 °C	per pole
Power Acceptance @ Ta >	Admissible power acceptance at higher
23°C	ambient temperature see derating cur-
	ves

Approvals and Compliances

Detailed information on product approvals, code requirements, usage instructions and detailed test conditions can be looked up in Details about Approvals

SCHURTER products are designed for use in industrial environments. They have approvals from independent testing bodies according to national and international standards. Products with specific characteristics and requirements such as required in the automotive sector according to IATF 16949, medical technology according to ISO 13485 or in the aerospace industry can be offered exclusively with customer-specific, individual agreements by SCHURTER.

Approvals

The approval mark is used by the testing authorities to certify compliance with the safety requirements placed on electronic products. Approval Reference Type: 4707

Approval Logo	Certificates	Certification Body	Description
10	VDE Approvals	VDE	Certificate Number: 40006816
. 	UL Approvals	UL	UL File Number: E93617

Product standards

Product standards that are referenced

Organization	Design	Standard	Description
<u>IEC</u>	Designed according to	IEC 60320-1	Appliance couplers for household and similar general purposes
<u>IEC</u> .	Designed according to	IEC 60127-6	Miniature fuses. Part 6. Fuse-holders for miniature fuse-links
<u>IEC</u>	Designed according to	IEC 61058-1	Switches for appliances. Part 1. General requirements
(UL)	Designed according to	UL 60320-1	Standard for Attachment Plugs and Receptacles
GB Group	Designed according to	CSA C22.2 no. 60320-1	General Use Receptacles, Attachment Plugs, and Similar Wiring Devices

Application standards

Application standards where the product can be used

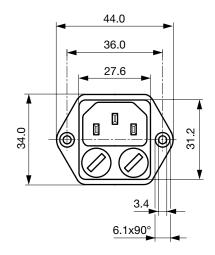
Organization	Design	Standard	Description
<u>IEC</u>	Designed for applications acc.	IEC/UL 62368-1	IEC 62368-1 includes the basic requirements for safety of audio, video, information technology and office equipment.
<u>IEC</u>	Designed for applications acc.	IEC 60601-1	Medical electrical equipment - Part 1: General requirements for basic safety and essential performance
<u>IEC</u>	Designed for applications acc.	IEC 60335-1	Safety of electrical appliances for household and similar purposes. Meets the requirements for appliances in unattended use. This includes the enhanced requirements of glow wire tests acc. to IEC 60695-2-11 or -12 & -13.

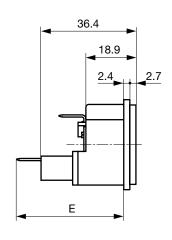
Compliances

The product complies with following Guide Lines

Identification	Details	Initiator	Description
C€	CE declaration of conformity	SCHURTER AG	The CE marking declares that the product complies with the applicable requirements laid down in the harmonisation of Community legislation on its affixing in accordance with EU Regulation 765/2008.
RoHS	RoHS	SCHURTER AG	Directive RoHS 2011/65/EU, Amendment (EU) 2015/863
©	China RoHS	SCHURTER AG	The law SJ / T 11363-2006 (China RoHS) has been in force since 1 March 2007. It is similar to the EU directive RoHS.
REACH	REACH	SCHURTER AG	On 1 June 2007, Regulation (EC) No 1907/2006 on the Registration, Evaluation, Authorization and Restriction of Chemicals 1 (abbreviated as "REACH") entered into force.
V -Lock		SCHURTER AG	V-Lock system are based on a matching plug-dose combination. The connector is equipped with a notch intended for use with the latching cordset. The cord latching system prevents against accidental removal of the cordset.
00	White Paper Glow wire test	SCHURTER AG	Meets the requirements of IEC 60335-1 for appliances in unattended use. This includes the enhanced requirements of glow wire tests acc. to IEC 60695-2-11 or -12 &-13.
T	Medical Equipment	SCHURTER AG	Suitable for use in medical equipment according to IEC/UL 60601-1

Dimensions [mm]



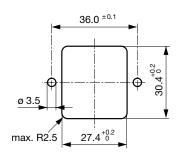


E: solder terminals = 38 mm

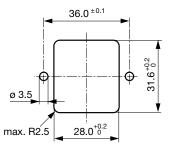
E: quick-connect terminals 6.3x0.8 = 41 mm

E: quick-connect terminals 4.8x0.8 = 39.5 mm

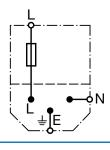
Panel cut-out for front mounting

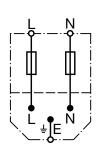


Panel cutout for rear side mounting



Diagrams

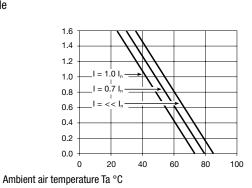




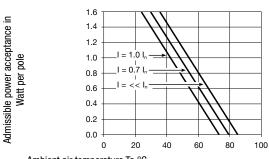
Derating Curves

Admissible power acceptance in

1-pole



2-pole



Ambient air temperature Ta °C

All Variants

Protection Class	Terminal	Fuseholder	Order Number	
I	Quick connect terminals 6.3 x 0.8 mm	1-pole	4707.1000	
I	Solder terminals	1-pole	4707.1300	
I	Quick connect terminals 6.3 x 0.8 mm	2-pole	4707.2000	
I	Solder terminals	2-pole	4707.2300	
II	Quick connect terminals 6.3 x 0.8 mm	2-pole	3-111-264	

Most Popular.

Availability for all products can be searched real-time:https://www.schurter.com/en/Stock-Check/Stock-Check-SCHURTER

Packaging unit

100 Pcs

Accessories

Description



Assorted Covers Rear Cover

0859.0047

4311.9403



RC320 Rear Cover for Power Entry Module



Cord retaining kits Cord retaining strain relief

Countersunk, B 4700.0002

Mating Outlets/Connectors

Category / Description



Appliance Outlet Overview complete

4788, Mounting: Snap-in version, Appliance Outlet: IEC Solder/Quick Connect Terminal, 10 A, Suitable for appliances with protection class I	4788
IEC Appliance Outlet F or H, Screw-on Mounting, Front Side, Solder, PCB or Quick-connect Terminal	5091

Connector Overview complete



4782 Mounting: Power Cord, 3 x 1 mm² / 3 x 18 AWG, Cable, Connector: IEC C13	4782
4785 Mounting: Power Cord, 3 x 1 mm ² / 3 x 18 AWG, Cable, Connector: IEC C13	4785
4300-06 Mounting: Power Cord, 3 x 1 mm² / 3 x 18 AWG, Cable, Connector: IEC C13	4300-06
4781 Mounting: Power Cord, Cable, Connector: IEC C15	4781
4784 Mounting: Power Cord, 3 x 1 mm ² / 3 x 18 AWG, Cable, Connector: IEC C15	4784

Mating Outlets/Connectors shuttered



Connector Overview complete

4783 Mounting: Power Cord, 3 x 1 mm² / 3 x 18 AWG, Cable, Connector: IEC C13	4783	
--	------	--



Power Cord Overview complete

VAC13KS, Overview, V-Lock cord retaining, diverse Connector IEC C13, diverse, black	VAC13KS
VAC17KS, V-Lock cord retaining, diverse m, Connector IEC C17, diverse, black / grey / white	VAC17KS