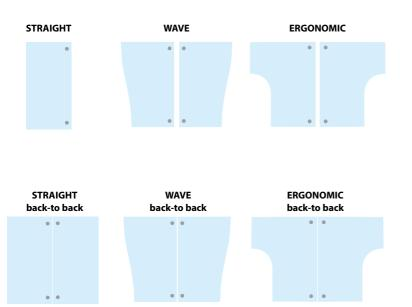
MAESTRO 25

BENCH LEG

A staple for the modern office, The Maestro 25 desking range, with its minimal, modern styling and multiple colour options is there when you need it, but doesn't demand constant attention. With a coordinated suite of desk sizes and shapes with single and back-to-back options, it's easy to achieve the corporate image that you're looking to create.

The Maestro 25 Bench strikes a balance between individual and group activities in the workplace with fully welded H-Frame legs in black, silver and white that are shared between desks with a modesty panel to complement the 25mm melamine desktops. A wide range of storage options are available including mobile pedestals and a selection of bookcases and cupboards, offering sensible storage solutions where efficiency and productivity are paramount.

STYLES








MAESTRO 25 Bench Leg

Desktops



Finish Options

Desktops available in Beech, Maple, Oak, Walnut and White. Frames available in Black, Silver and White



Details & Features



H-Frame Bench Leg


The sturdy goal post legs allow you to create a design to suit the exact bench you need, with matching single desks ideal for creating continuity throughout



25mm Desktops

Featuring durable 25mm melamine worktops available in five finish options, with a choice of straight, wave and ergonomic desktops to suit all office spaces





Wooden Storage

A wide range of primary and secondary storage options accompanies the Maestro 25 range in all wood finishes to suit any office environment



Maestro 25 Choice

The Maestro 25 range has been designed to give you a wide choice of leg styles, colours, desk sizes and top designs – manufactured in the UK

Maestro 25 - Bench Leg Single Desks

Straight Desk 600mm



Single straight desks 600mm deep with single cable access ports

CODE

MB608

MB610

MB612

MB614

MB616

MB618

• Fully welded H-Frame leg design ensures a strong and stable workstation

Straight Desk 800mm



- Single straight desks 800mm deep with two cable ports (MB8 & MB10 only 1)
- Fully welded H-Frame leg design ensures a strong and stable workstation

Left Hand Wave Desk



						w
CODE	W	D	Н	d	RRP	
MB12WL	1200	800	725	990	£275	d
MB14WL	1400	800	725	990	£290	
MB16WL	1600	800	725	990	£315	

- Modern left hand wave desktops for a larger working area with H-frame leg
- · Use individually or side-by-side with the right hand desk for a full wave effect

Right Hand Wave Desk



- Modern right hand wave desktops for a larger working area with H-frame leg
- · Use individually or side-by-side with the left hand desk for a full wave effect

Left Hand Ergonomic Desk



							w
CODE	W	D	Н	w	d	RRP	
MB14EL	1400	800	725	600	1200	£385	d
MB16EL	1600	800	725	600	1200	£415	
MB18EL	1800	800	725	600	1200	£460	_w_

- Ergonomic left hand desktops with full H-Frame leg return
- Ideal to fit into corners or cluster together to maximise office space

Right Hand Ergonomic Desk

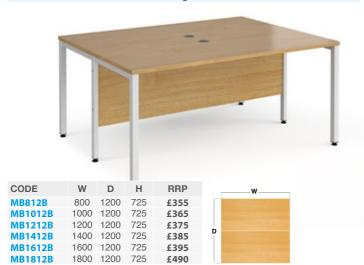


- MB18ER 1800 800 725 600 1200 £460
- Ergonomic right hand desktops with full H-Frame leg return
 Ideal to fit into corners or cluster together to maximise office space



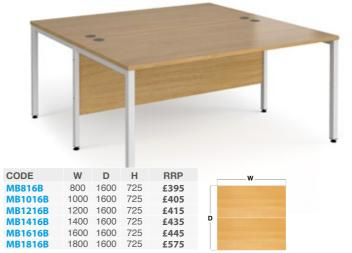
Maestro 25 - Bench Leg Back-to-Back Desks

Back To Back Straight Desks 1200mm



- Two straight 600mm desks back-to-back, both with single cable access ports
- Fully welded H-Frame leg design with shared leg and modesty panel

Back To Back Straight Desks 1600mm



- Two straight 800mm desks back-to-back, two cable ports (MB816B & MB1016B only1)
- Fully welded H-Frame leg design with shared leg and modesty panel

Back To Back Wave Desks



- · Two wave desks in a back-to-back cluster
- · H-Frame legs are shared between desks with a modesty panel

Back To Back Ergonomic Desks



H-Frame legs are shared between desks with a modesty panel

