

DULUX T/E PLUS 42 W/830

OSRAM DULUX T/E PLUS | CFLni, 3 tubes, with 4-pin base for ECG operation



Areas of application

- Offices, public buildings
- Shops
- Supermarkets and department stores
- Hotels, restaurants
- Industrial lighting

Product benefits

- Extremly economical
- Good quality of light
- Excellent luminous flux
- Long service life
- Improved maintenance
- OSRAM System+ Guarantee in combination with OSRAM QUICKTRONIC ECG

Product features

- Average life: 20,000 h (with QUICKTRONIC)
- Color rendering index R₂: 80...89
- Dimmable (3...100 %)
- Short and compact pin-base lamp with triple-turn tubes
- Single-ended four-pin plug-in GX24q base with shortened base casing



Technical data

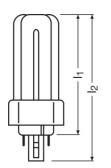
Electrical data

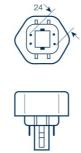
Nominal wattage	43.00 W			
Rated wattage	43.00 W			
Rated lamp efficacy (HF data 25 °C)	Under clarification by authority and standardization body			

Photometrical data

Nominal luminous flux	3200 lm		
Rated luminous flux	3200 lm		
Color temperature	3000 К		
Light color	830		
Light color as per EN 12464-1	LUMILUX Warm White		
Color rendering index Ra	8089		
Luminous flux at 25 °C 3200 lm			
Rated LLMF at 4,000 h	0.84		
Rated LLMF at 6,000 h	0.82		
Rated LLMF at 8,000 h	0.81		
Rated LLMF at 12,000 h	0.79		
Rated LLMF at 16,000 h	0.78		
Rated LLMF at 20,000 h	0.76		
Luminance	7 cd/cm ²		
Color rendering group	18		

Dimensions & weight





Overall length	169.0 mm
Product weight	76.00 g
Tube diameter	12 mm

Length	169.0 mm
Length acc. to IEC standard	155 mm
Length with base excl. base pins/connection	153.00 mm

Temperatures

Rated ambient temp.w.max.luminous flux	25.0 °C

Lifespan

Nominal lamp life time	13000 h			
Rated lamp life time	13000 h			
Service life	13000 h			
Rated lamp survival factor at 2,000 h	0.99			
Rated lamp survival factor at 4,000 h	0.99			
Rated lamp survival factor at 6,000 h	0.99			
Rated lamp survival factor at 8,000 h	0.98			
Rated lamp survival factor at 12,000 h	0.95			
Rated lamp survival factor at 16,000 h	0.81			
Rated lamp survival factor at 20,000 h	0.50			
Operation mode LLMF/LSF	HF			
Lifespan	20000 h ¹⁾			

 $^{1)}$ With preheat ECG

Additional product data

Base (standard designation)	GX24q-4		
Lamp mercury content 2.6 mg			
Appropriate disposal acc. to WEEE Yes			
Product remark	For ECG operation only		

Capabilities

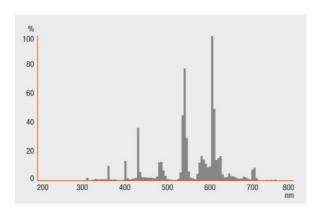
Dimmable	Yes
Suitable for indoor	Yes

Certificates & standards

Energy efficiency class	A		
Energy consumption	48 kWh/1000h		

Country specific categorizations

Light Distribution



Spectral power distribution



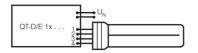
Guarantee

Equipment / Accessories

- Suitable for operation on electronic control gear

Safety advice

In case of lamp breakage: www.osram.com/brokenlamp



Circuit diagram

Logistical Data

Product code	Product description	Packaging unit (Pieces/Unit)	Dimensions (length x width x height)	Volume	Gross weight
4050300425641	DULUX T/E PLUS 42 W/830	Shipping carton box 10	218 mm x 191 mm x 140 mm	5.83 dm³	999.00 g

The mentioned product code describes the smallest quantity unit which can be ordered. One shipping unit can contain one or more single products. When placing an order, for the quantity please enter single or multiples of a shipping unit.

References / Links

For more information on QUICKTRONIC electronic control gear go to

www.osram.com/QUICKTRONIC

Disclaimer

Subject to change without notice. Errors and omission excepted. Always make sure to use the most recent release.

DULUX T/E PLUS 42 W/830

OSRAM DULUX T/E PLUS | CFLni, 3 tubes, with 4-pin base for ECG operation

Product name	Product name ECG	EAN	Nominal current	Nominal wattage + Power loss	Luminous flux at 25 °C	Number of lighting outlets
DULUX T/E 42W/830 PLUS GX24Q	QTi DALI-T/E 1x18-57 DIM	4008321060808	0.21 A	47.00 W	3200 lm	1
	QTi DALI-T/E 2x18-42 DIM	4008321060822	0.39 A	90.00 W	3200 lm	2
	QTi-T/E 1x18-57 DIM	4008321060860	0.21 A	47.00 W	3200 lm	1
	QTi-T/E 2x18-42 DIM	4008321060846	0.39 A	90.00 W	3200 lm	2
	QT-M 2x26-42/220-240 S	4008321110022	0.39 A	92.00 W	3200 lm	2
	QTP-M 1x26-42	4008321329134	0.20 A	46.00 W	3200 lm	1
	QTP-M 2x26-32	4008321329158	0.20 A	46.00 W	3200 lm	1
	QTP-T/E 1x26-42, (2x26)	4008321537089	0.20 A	45.00 W	3200 lm	1