SMART SENSOR BUSINESS

Leuze electronic

the sensor people



Part no.: 50131835 CML730i-R40-2850.R/PN-M12 Light curtain receiver



Figure can vary

Contents

- Technical data
- · Dimensioned drawings
- Electrical connection
- · Operation and display
- Suitable transmitters
- Part number code
- Notes
- Accessories

Part no.: 50131835 – CML730i-R40-2850.R/PN-M12 – Light curtain receiver

Technical data

Basic data			
Series	730		
Operating principle	Throughbeam principle		
Device type	Receiver		
Contains	Accessories for the use of the BT-2R1		
Application	Detection of transparent objects Object measurement		
Optical data			
Operating range	Guaranteed operating range		
Operating range	0.3 9.5 m		
Operating range, transparent media	0.3 3.5 m		
Operating range limit	Typical operating range		
Operating range limit	0.2 12 m		
Measurement field length	2,850 mm		
Number of beams	71 Piece(s)		
Beam spacing	40 mm		
Measurement data			
Minimum object diameter	50 mm		
Electrical data			
Protective circuit	Polarity reversal protection Short circuit protected Transient protection		
Performance data			
Supply voltage U _B	18 30 V , DC		
Residual ripple	0 15 % , From U _B		
Open-circuit current	0 435 mA , The specified values refer to the entire package con- sisting of transmitter and receiver.		
Inputs/outputs selectable			
Output current, max.	100 mA		
Input resistance	6,000 Ω		
Number of inputs/outputs selectable	2 Piece(s)		
Туре	Inputs/outputs selectable		
Voltage type, outputs	DC		
Switching voltage, outputs	Typ. U _B / 0 V		
Voltage type, inputs	DC		
Switching voltage, inputs	high: ≥6V Iow: ≤4V		
Input/output 1			
Activation/disable delay	1 ms		
Timing			
Readiness delay	1,500 ms		
Cycle time	1 ms		
Response time per beam	10 µs		

Interface

Part no.: 50131835 – CML730i-R40-2850.R/PN-M12 – Light curtain receiver

Туре	PROFINET
Profinet	
Function	Process
Conformance class	В
Protocol	PROFINET RT
Switch functionality	Integrated
Transmission speed	10 Mbit/s 100 Mbit/s
Service interface	
Туре	IO-Link
IO-Link	
Function	Configuration via software Service
Connection Number of connections	3 Piece(s)
Plug outlet	Rear side
Connection 1	
Function	Configuration interface Connection to transmitter Signal IN Signal OUT Voltage supply
Type of connection	Connector
Thread size	M12
Туре	Male
Material	Metal
No. of pins	8 -pin
Encoding	A-coded
Connection 2	
Function	BUS IN
Type of connection	Connector
Thread size	M12
Туре	Female
Material	Metal
No. of pins	4 -pin
Encoding	D-coded
Connection 3	
Function	BUS OUT
Type of connection	Connector
Thread size	M12
Туре	Female
Material	Metal
No. of pins	4 -pin
Encoding	D-coded
Machanical data	
<i>Mechanical data</i> Design	Cubic
Dimension (W x H x L)	29 mm x 35.4 mm x 2,903 mm
Housing material	Metal , Aluminum
Lens cover material	Plastic

Leuze electronic GmbH + Co. KG, In der Braike 1, 73277 Owen Phone: +49 7021 573-0, Fax: +49 7021 573-199 info@leuze.com • www.leuze.com We reserve the right to make technical changes • eng 2019-12-11 3 / 10

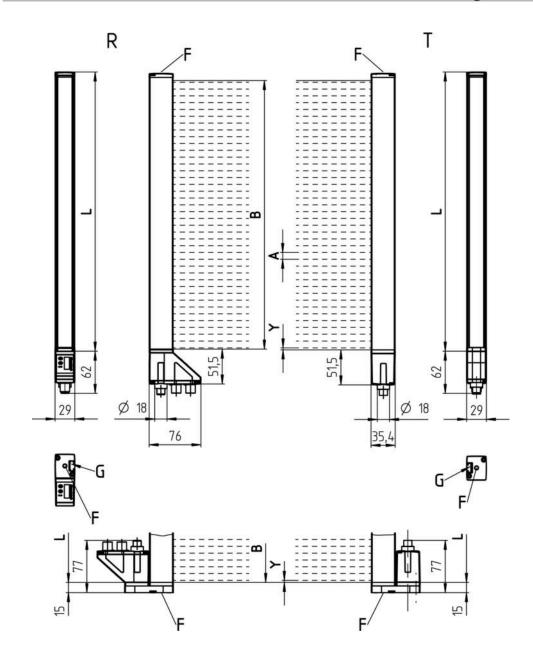
Part no.: 50131835 – CML730i-R40-2850.R/PN-M12 – Light curtain receiver

Net weight	2,950 g	
Housing color	Silver	
Type of fastening	Groove mounting Via optional mounting device	
Operation and display		
Type of display	LED OLED display	
Number of LEDs	4 Piece(s)	
Type of configuration	Software Teach-in	
Operational controls	Membrane keyboard	
Environmental data		
Ambient temperature, operation	-30 60 °C	
Ambient temperature, storage	-40 70 °C	
Certifications		
Degree of protection	IP 65	
Protection class	III	
Certifications	c CSA US	
Standards applied	IEC 60947-5-2	
Classification		
Customs tariff number	90314990	
eCl@ss 8.0	27270910	
eCl@ss 9.0	27270910	
ETIM 5.0	EC002549	
ETIM 6.0	EC002549	

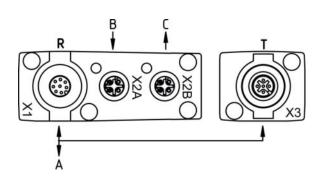
Dimensioned drawings

All dimensions in millimeters

Part no.: 50131835 – CML730i-R40-2850.R/PN-M12 – Light curtain receiver



- A Beam spacing 40 mm B Measurement field length 2850 mm
- F M6 thread
- G Fastening groove L Profile length 2888 mm
- T Transmitter
- R Receiver
- Y 5 mm



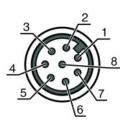
Part no.: 50131835 – CML730i-R40-2850.R/PN-M12 – Light curtain receiver

A PWR / SW IN/OUT B BUS IN C BUS OUT

Electrical connection

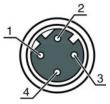
Connection 1	X1	
Function	Configuration interface Connection to transmitter Signal IN Signal OUT Voltage supply	
Type of connection	Connector	
Thread size	M12	
Туре	Male	
Material	Metal	
No. of pins	8 -pin	
Encoding	A-coded	

Pin	Pin assignment
1	V+
2	I/O 1
3	GND
4	IO-Link
5	I/O 2
6	RS 485 Tx+
7	RS 485 Tx+
8	FE/SHIELD



Connection 2	X2A		
Function	BUS IN		
Type of connection	Connector		
Thread size	M12		
Туре	Female	Female	
Material	Metal		
No. of pins	4 -pin		
Encoding	D-coded		

Pin	Pin assignment		
1	TD0+		
2	RD0+		
3	TD0-		
4	RD0-		

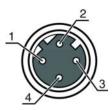


Connection 3	X2B
Function	BUS OUT
Type of connection	Connector
Thread size	M12
Туре	Female

Part no.: 50131835 – CML730i-R40-2850.R/PN-M12 – Light curtain receiver

Connection 3	Х2В
Material	Metal
No. of pins	4 -pin
Encoding	D-coded

Pin	Pin assignment		
1	TD0+		
2	RD0+		
3	TD0-		
4	RD0-		



Operation and display

LEDs

LED	Display	Meaning
1	Green, continuous light	Operational readiness
	Green, flashing	Teach / error
		Measurement frequency display
2	Yellow, continuous light	Light path free, with function reserve
	Yellow, flashing	No function reserve
	Off	Object detected
3	Green, continuous light (at the X2A / X2B connector)	Link
4	Yellow, continuous light (at the X2A / X2B connector)	Activity

Suitable transmitters

Part no.	Designation	Article	Description
50118992	CML730i- T40-2850.R-M12	Light curtain transmitter	Operating range: 0.3 9.5 m Connection: Connector, M12, Rear side, 5 -pin

Part number code

Part designation: CML7XXi-YZZ-AAAA.BCCCDDD-EEEFFF

CML	Operating principle: Measuring light curtain
7XXi	Series: 720i: 720i series 730i: 730i series
Y	Device type: T: transmitter R: receiver

Part no.: 50131835 – CML730i-R40-2850.R/PN-M12 – Light curtain receiver

ZZ	Beam spacing: 05: 5 mm 10: 10 mm 20: 20 mm 40: 40 mm
AAAA	Measurement field length [mm], dependent on beam spacing
В	Equipment: A: connector outlet, axial R: rear connector outlet
ССС	Interface: L: IO-Link /CN: CANopen /PB: PROFIBUS /PN: PROFINET /CV: Analog current and voltage output /D3: RS 485 Modbus
DDD	Special equipment: -PS: Power Setting
EEE	Electrical connection: M12: M12 connector
FFF	-EX: Explosion protection:

Note
A list with all available device types can be found on the Leuze electronic website at www.leuze.com.

Notes

Observe intended use!

- This product is not a safety sensor and is not intended as personnel protection.
- The product may only be put into operation by competent persons.
- Only use the product in accordance with its intended use.

For UL applications:

- For UL applications, use is only permitted in Class 2 circuits in accordance with the NEC (National Electric Code).
- These proximity switches shall be used with UL Listed Cable assemblies rated 30V, 0.5A min, in the field installation, or equivalent (categories: CYJV/CYJV7 or PVVA/PVVA7)

Accessories

Connection technology - Connection cables

Part no.	Designation	Article	Description
50132079	KD U-M12-5A- V1-050		Connection 1: Connector, M12, Axial, Female, A-coded, 5 -pin Connection 2: Open end Shielded: No Cable length: 5,000 mm Sheathing material: PVC

Part no.: 50131835 – CML730i-R40-2850.R/PN-M12 – Light curtain receiver

Part no	Designation	Article	Description
50135074	KS ET-M12-4A- P7-050	Connection cable	Suitable for interface: Ethernet Connection 1: Connector, M12, Axial, Male, D-coded, 4 -pin Connection 2: Open end Shielded: Yes Cable length: 5,000 mm Sheathing material: PUR

Connection technology - Interconnection cables

Part no.	Designation	Article	Description
50135081	KSS ET-M12-4A- RJ45-A-P7-050	Interconnection cable	Suitable for interface: Ethernet Connection 1: Connector, M12, Axial, Male, D-coded, 4 -pin Connection 2: RJ45 Shielded: Yes Cable length: 5,000 mm Sheathing material: PUR

Connection technology - Y distribution cables

Part no.	Designation	Article	Description
	K-Y1 M12A-5m- M12A-S-PUR	Interconnection cable	Connection 1: Connector, M12, Axial, Female, A-coded, 5 -pin Connection 2: Connector, M12, Axial, Male, A-coded, 5 -pin Connection 3: Connector, M12, Axial, Female, A-coded, 8 -pin Shielded: Yes Cable length fork 1: 5,000 mm Cable length fork 2: 150 mm Sheathing material: PUR

Mounting technology - Mounting brackets

Part no.	Designation	Article	Description
50142900	BT 700M.5-2SET	Mounting device set	Contains: 2x mounting brackets, 1 teach template, 4 M6 x 10 screws Design of mounting device: Bracket mounting Fastening, at system: Through-hole mounting, T slotted hole Mounting bracket, at device: Screw type, Sliding block Type of mounting device: Rigid Material: Steel

Mounting technology - Swivel mounts

	Part no.	Designation	Article	Description
ęr.	429046	BT-2R1	Mounting bracket set	Contains: 2x BT-R swivel mount, 1 cylinder for mounting on the light curtain Fastening, at system: Through-hole mounting Mounting bracket, at device: Clampable Type of mounting device: Turning, 360° Material: Metal, Plastic

Part no.	Designation	Article	Description
50121098	SET MD12-US2-IL1.1 + Zub.	0	Interface: USB Connections: 2 Piece(s) Degree of protection: IP 20

Part no.: 50131835 – CML730i-R40-2850.R/PN-M12 – Light curtain receiver

Services

Part no.	Designation	Article	Description
S981001	CS10-S-110	Start-up support	Details: Performed at location of customer's choosing, duration: max. 10 hours. Conditions: Devices and connection cables are already mounted, price not including travel costs and, if applicable, accommodation expenses. Restrictions: No mechanical (mounting) and electrical (wiring) work performed, no changes (attachments, wiring, programming) to third-party components in the nearby environment.
S981005	CS10-T-110	Product training	Details: Location and content to be agreed upon, duration: max. 10 hours. Conditions: Price not including travel costs and, if applicable, accommodation expenses. Restrictions: Travel costs and accommodation expenses charged separately and according to expenditure.

Note

A list with all available accessories can be found on the Leuze electronic website in the Download tab of the article detailed page.