

**Balun transformers Wound SMD ATB** series











# ATB2012V type


### **FEATURES**

- The ATB2012 case size is L2.0×W1.2.
- O The case size is smaller than conventional Baluns.
- O Low insertion loss and good balance parameters.
- Operating temperature range: -40 to +105°C
- Ocompliant with AEC-Q200

### APPLICATION

- In-vehicle TV and mobile device tuners (DVB-T/H, ISDB-T, etc.)
- STB / tuner power divider

### **■ PART NUMBER CONSTRUCTION**



### ■ CHARACTERISTICS SPECIFICATION TABLE

| Frequency range | UB/B<br>Impedance   | Insertion<br>loss | DC resistance    | Rated current | Rated voltage | Insulation resistance | Part No.           |
|-----------------|---------------------|-------------------|------------------|---------------|---------------|-----------------------|--------------------|
| (MHz)           | <b>(</b> Ω <b>)</b> | (dB)max.          | ( $\Omega$ )max. | (mA)          | (V)           | (M $\Omega$ )min.     |                    |
| 50 to 1000      | 75/75               | 1.2               | 0.7              | 100           | 20            | 10                    | ATB2012V-75011-T01 |

### Measurement equipment

| Measurement item      | Product No. | Manufacturer          |
|-----------------------|-------------|-----------------------|
| DC resistance         | 4338A       | Keysight Technologies |
| Insulation resistance | 4339A       | Keysight Technologies |
| Insertion loss        | E5071B      | Keysight Technologies |
| Return loss           | E5071B      | Keysight Technologies |
| Amplitude imbalance   | E5071B      | Keysight Technologies |
| Phase balance         | E5071B      | Keysight Technologies |

<sup>\*</sup> Equivalent measurement equipment may be used.





(1/4)

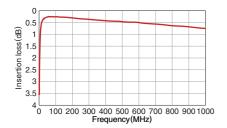


# ATB2012V type

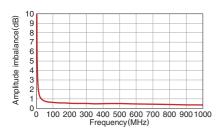
## **■FREQUENCY CHARACTERISTICS**

### ATB2012V-75011-T01

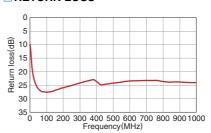
### **□INSERTION LOSS**



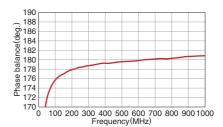
### **■ AMPLITUDE IMBALANCE**



### ☐ RETURN LOSS



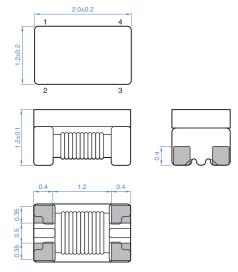
### ☐ PHASE BALANCE





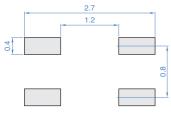
# ATB2012V type

### ■SHAPE & DIMENSIONS



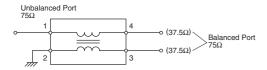
Dimensions in mm

### ■ RECOMMENDED LAND PATTERN

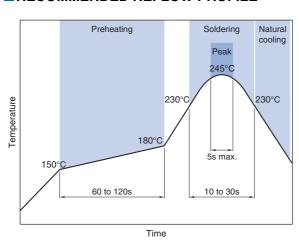


Dimensions in mm

### **CIRCUIT DIAGRAM**

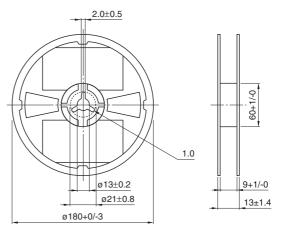


### ■ RECOMMENDED REFLOW PROFILE



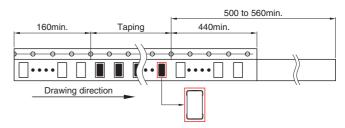
### **■ PACKAGING STYLE**

#### **REEL DIMENSIONS**



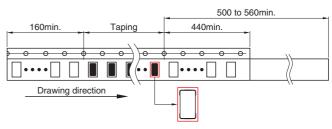
Dimensions in mm

#### **TAPE DIMENSIONS**



Dimensions in mm

| Type     | Α       | В        | K       |
|----------|---------|----------|---------|
| ΔTR2012V | 1 4+0 1 | 2 25+0 1 | 1 4+0 1 |



Dimensions in mm

### **□PACKAGE QUANTITY**

| Package quantity | 2000 pcs/reel |
|------------------|---------------|

### **TEMPERATURE RANGE, INDIVIDUAL WEIGHT**

| Operating temperature range | Storage temperature range* | Individual<br>weight |
|-----------------------------|----------------------------|----------------------|
| -40 to +105°C               | −40 to +105°C              | 10 mg                |

<sup>\*</sup> The storage temperature range is for after the assembly.

# REMINDERS FOR USING THESE PRODUCTS

Before using these products, be sure to request the delivery specifications.

### SAFETY REMINDERS

Please pay sufficient attention to the warnings for safe designing when using this products.

| ⚠ REMINDERS   |                   |  |  |
|---|-------------------|--|--|
| The storage period is within 6 months. Be sure to follow the storage conditions (temperature: 5 to 40°C, humidity: 10 to 75% less).  If the storage period elapses, the soldering of the terminal electrodes may deteriorate.   | RH or             |  |  |
| Do not use or store in locations where there are conditions such as gas corrosion (salt, acid, alkali, etc.).   |                   |  |  |
| Before soldering, be sure to preheat components.  The preheating temperature should be set so that the temperature difference between the solder temperature and chip temperature not exceed 150°C.   | rature            |  |  |
| Soldering corrections after mounting should be within the range of the conditions determined in the specifications. If overheated, a short circuit, performance deterioration, or lifespan shortening may occur.  |                   |  |  |
| When embedding a printed circuit board where a chip is mounted to a set, be sure that residual stress is not given to the chip of the overall distortion of the printed circuit board and partial distortion such as at screw tightening portions.  | due to            |  |  |
| Self heating (temperature increase) occurs when the power is turned ON, so the tolerance should be sufficient for the set the design.   | ermal             |  |  |
| Carefully lay out the coil for the circuit board design of the non-magnetic shield type.<br>A malfunction may occur due to magnetic interference.   |                   |  |  |
| Use a wrist band to discharge static electricity in your body through the grounding wire.   |                   |  |  |
| Do not expose the products to magnets or magnetic fields.   |                   |  |  |
| Do not use for a purpose outside of the contents regulated in the delivery specifications.  |                   |  |  |
| The products listed on this catalog are intended for use in general electronic equipment (AV equipment, telecommunications ement, home appliances, amusement equipment, computer equipment, personal equipment, office equipment, measurement ement, industrial robots) under a normal operation and use condition.  The products are not designed or warranted to meet the requirements of the applications listed below, whose performance and/or ity requires a more stringent level of safety or reliability or whose failure, malfunction or trouble could cause serious demand to ser | equip-<br>r qual- |  |  |

- (1) Aerospace/aviation equipment
- (2) Transportation equipment (cars, electric trains, ships, etc.)
- (3) Medical equipment

person or property.

(4) Power-generation control equipment

set forth in the each catalog, please contact us.

- (5) Atomic energy-related equipment
- (6) Seabed equipment
- (7) Transportation control equipment

- (8) Public information-processing equipment
- (9) Military equipment
- (10) Electric heating apparatus, burning equipment
- (11) Disaster prevention/crime prevention equipment
- (12) Safety equipment
- (13) Other applications that are not considered general-purpose applications

When designing your equipment even for general-purpose applications, you are kindly requested to take into consideration securing protection circuit/device or providing backup circuits in your equipment.

If you intend to use the products in the applications listed below or if you have special requirements exceeding the range or conditions