

# **612 SERIES** PANEL INDICATOR LED



#### **FEATURES**

- Ø6.35mm mounting
- · Black anodised aluminium housing
- · Sealed to IP67 weatherproof
- · Wide viewing angle smoked lens
- · Internal potting
- · Range of LED colour options
- · Range of voltage options

#### **BENEFITS**

- · Standard industrial mounting size
- · Suitable for portable equipment
- · Suitable for external applications
- · Smoked lens gives good on/off contrast ratio
- · Suitable for high vibration applications
- · Suitable for status panel indication
- · Manufactured with internal resistor
- · Outstanding reliability
- · Vandal resistant

Marl Part Number	LED Colour	Typical Voltage DC Vopr	Max. Reverse Voltage	Typical Current DC lopr	Typical LED Luminous Intensity	Typical LED Wavelength λp	Operating Temp Topr *	Storage Temp Tstg
612-301-04	Red	1.85 **	3	20	33	660	-40 to +85	-40 to +85
612-325-04	Yellow	2.0 **	3	20	401	590	-40 to +85	-40 to +85
612-324-04	Green	3.2 **	3	20	1010	525	-30 to +85	-40 to +85
612-330-04	Red/Green Bi-Colour	2.0/2.2 **	3	20	20	627/565	-40 to +85	-40 to +85
612-338-04-15	Red/Green/Amber Tri-Colour †	2.0/2.2 **	3	20	30/40	627/565	-40 to +85	-40 to +85
612-934-04	Blue	3.2 **	3	20	225	465	-30 to +85	-40 to +85
612-998-04	Cool White	3.2 **	3	20	1194	See Below	-30 to +85	-40 to +85
612-301-20	Red	5-6	75	19	33	660	-40 to +85	-40 to +85
612-325-20	Yellow	5-6	75	18	401	590	-40 to +85	-40 to +85
612-324-20	Green	5-6	75	16	830	525	-30 to +85	-40 to +85
612-330-20	Red/Green Bi-Colour	5-6	75	20	20	627/565	-40 to +85	-40 to +85
612-934-20	Blue	5-6	75	20	225	465	-30 to +85	-40 to +85
612-998-20	Cool White	5-6	75	16	932	See Below	-30 to +85	-40 to +85
612-301-21	Red	12	75	18	33	660	-40 to +85	-40 to +85
612-325-21	Yellow	12	75	18	401	590	-40 to +85	-40 to +85
612-324-21	Green	12	75	19	1010	525	-30 to +85	-40 to +85
612-330-21	Red/Green Bi-Colour	12	75	20	20	627/565	-40 to +85	-40 to +85
612-934-21	Blue	12	75	19	225	465	-30 to +85	-40 to +85
612-998-21	Cool White	12	75	18	1194	See Below	-30 to +85	-40 to +85
612-301-23	Red	24-28	75	17 @ 28V	27	660	-40 to +85	-40 to +85
612-325-23	Yellow	24-28	75	17 @ 28V	308	590	-40 to +85	-40 to +85
612-324-23	Green	24-28	75	16 @ 28V	830	525	-30 to +85	-40 to +85
612-330-23	Red/Green Bi-Colour	24-28	75	17 @ 28V	20 @ 20mA	627/565	-40 to +85	-40 to +85
612-934-23	Blue	24-28	75	14 @ 28V	175	465	-30 to +85	-40 to +85
612-998-23	Cool White	24-28	75	14 @ 28V	932	See Below	-30 to +85	-40 to +85
		Vdc	Vdc	mA	mcd	nm	°C	°C

Typical Emission Colours Cool White LED						
Χ	0.296	0.283	0.330	0.330		
Υ	0.276	0.305	0.360	0.318		

### OPTIONAL FLYING LEAD TERMINATORS

Marl Part No Suffix	Wire Length	Wire Colour	No/Diameter of Conductors	Diameter of Insulation	Wire Specification
612-301-04 <b>-15</b>	150mm	Red - Anode	19/0.16mm	1.2mm	Type 44, 22 Gauge High Performance Wire
612-301-04 <b>-19</b>	1000mm	Black - Cathode	19/0.10111111		

# **NOTES**

Intensities (Iv) and colour shades of white (X-Y co-ordinates) may vary between LEDs within a batch. Additional LED Colours, Voltage Options and Flying Lead lengths available for semicustom projects. Please contact our Sales Team. All LED components are supplied in anti-static packaging.

- † Tri-Colour model has 3x 150mm flying leads (Anode Red, Anode Green and Common Cathode). Amber is generated by powering Red and Green simultaneously.
- \* LED Characteristics stated at Ta = 25°C. For operating temperature derating graphs, please refer to sheet 2.
- \*\* These are Current models and the voltage shown is Vf at 20mA, not Vopr. Additionally, there is no reverse protection diode in Current models.

To order please contact us on +44 (0) 1229 582 430

F +44 (0) 1229 585 155 | E sales@marl.co.uk | www.leds.co.uk















# 612 SERIES PANEL INDICATOR LED

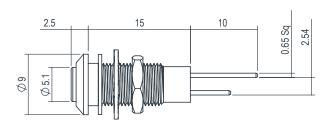
#### **TECHNICAL CHARACTERISTICS**

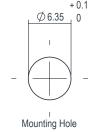
Series	Max. Power Dissipation	Panel Cutout	Nut Mounting Torque	Min. Mounting Centres	Min Max. Panel Thickness
612	500	6.35	0.6	11.0	1.5 - 7.0
	mW	mm	Nm	mm	mm

#### **TECHNICAL DRAWING**

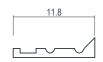
#### Weight (g): 5

Dimensions in mm (typical). Not to scale. Mounting hole to be clean and burr free. Anode termination denoted by long pin. Tri-colour model uses 3x 150mm flying leads instead of pins: Red = Red Anode, Green = Green Anode, Black = Common Cathode.



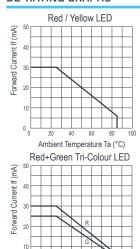


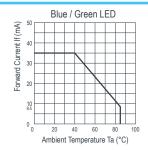
### **PUSH ON CONNECTOR**

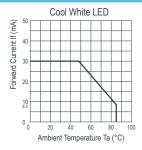


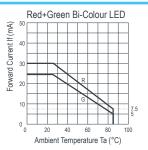
909-000-00 is gold plated, 910-000-00 is tin plated - for use with 612 series lamps Dimensions in mm (typical). Not to scale.

#### **DE-RATING GRAPHS**









# **MATERIALS**

Body Black Anodised Aluminium Polycarbonate Lock Washer Spring Steel Lens Silver Flash Coated Brass Nickel Plated Brass Encapsulation Black Polyurethane Termination Nut Panel Seal Viton

# **DESIGN CONSIDERATIONS**

Ambient Temperature Ta (°C)

#### Electro-Static Discharge (ESD)

Build up of electro-static discharge occurs in many situations involving people moving and handling products. The range of possible situations is very diverse but voltage levels as high as several thousand volts can and do arise in many individual situations. When an operator charged up to these levels handles a static sensitive device, there is a very probable likelihood that the device will be irreversibly damaged. It is essential that precautions are taken at all stages during manufacture and assembly of these products. Although LEDs were never considered to be static sensitive

devices, changes in manufacturing technology and materials used to produce higher intensity products over a large range of the wavelength spectrum have changed this. Marl has an approved system of ESD control from goods in, through production and into final packing and despatch. Marl recommend all users of LED based products follow the guidelines of BS 100015.

# Voltage, Current and Temperature

The forward voltage / current value of an LED is dependent upon the ambient temperature of the environment in which it is operated. Therefore, care must be taken to operate the LED at the correct voltage / current values, depending upon the ambient temperature.

Marl should be contacted if the device is to be operated outside the temperature range specified. Marl accept no liability for any product that is operated outside the stated voltage or temperature range.

To order please contact us on +44 (0) 1229 582 430

F +44 (0) 1229 585 155 | E sales@marl.co.uk | www.leds.co.uk



marlleds f marlinternationallimited in company/marl-international-limited





