SIEMENS

Data sheet

3VA1180-3EF46-0AA0



CIRCUIT BREAKER 3VA1 IEC FRAME 160 BREAKING CAPACITY CLASS N ICU=25KA @ 415 V 4-POLE, LINE PROTECTION TM240, ATAM, IN=80A OVERLOAD PROTECTION IR=56A ...80A SHORT CIRCUIT PROTECTION II=5...10 X IN NEUTRAL UNPROTECTED CABLE CONNECTION

Figure similar

Model					
product brand name		SENTRON			
Product designation		Molded case circuit breaker			
Design of the product		Line protection			
Product variations		General Applications			
Ground fault monitoring version		Without			
Design of the auxiliary release		Without auxiliary release			
Design of the auxiliary switch		Without			
Design of the operating mechanism		toggle handle			
Type of the driving mechanism / motor drive		No			
Design of the overcurrent release		TM240			
General technical data					
Number of poles		4			
Trip class / of the L-trip / with I2t characteristic / initial value		1			
Trip class / of the L-trip / with I2t characteristic / Full- scale value		1			
Electrical endurance (switching cycles)					
• at AC-1 / at 380/415 V / at 50/60 Hz		8 000			
circuit-breaker / Design		3VA			
Mechanical service life (switching cycles) / typical		15 000			
Voltage					
Insulation voltage / Rated value	V	800			
Protection class					

Protection class IP	-	IP40
Protection class IP / on the front	_	IP40
Protective function of the overcurrent release		Ц
Switching capacity		
Switching capacity class of the circuit breaker		N
Dissipation		
Active power loss		
• maximum	W	19.2
Electricity		
Continuous current / Rated value / maximum	А	160
Continuous current / Rated value	A	80
Adjustable response value current	_	
 of the current-dependent overload release / Full-scale value 	A	1
 of the instantaneous short-circuit release / initial value 	A	5
Main circuit		
Operating voltage		
 with AC / at 50/60 Hz / Rated value 	V	690
 for DC / Rated value 	V	600
Operating current	-	
• at 40 °C / Rated value	А	80
• at 50 °C / Rated value	А	80
• at 55 °C / Rated value	А	78
• at 60 °C / Rated value	А	77
• at 65 °C / Rated value	А	75
• at 70 °C / Rated value	А	74
Auxiliary circuit		
Number of CO contacts / for auxiliary contacts		0
Suitability		
Suitability for use		system protection
Adjustable parameters		
Adjustable response value current		
• of I-trip / Full-scale value	А	10
 for N-conductor protection / initial value 	А	0
 for N-conductor protection / Full-scale value 	А	0
Adjustable response value current / of the current- dependent overload release / initial value	A	0.7
Product details		
Product component		

• Trin indicator		No
Trip indicator		No
• display		
Voltage trigger		No
undervoltage release		No
undervoltage release with leading contact		No
Product property		
 for neutral conductors / upgradeable/retrofittable / Short-circuit and overload proof 		No
Product expansion / optional / motor drive		Yes
Product function		
Product function		
 Intrinsic device protection 		Yes
 communication function 		No
 Phase failure detection 		No
 other measurement function 		No
Accessories		
Manufacturer article number / of the supplied basic switch		<u>3VA1180-3EF46-0AA0</u>
Short circuit		
Operational short-circuit current breaking capacity (Ics)		
• at 240 V / Rated value	kA	36
• at 415 V / Rated value	kA	25
• at 440 V / Rated value	kA	16
• at 500 V / Rated value	kA	8
• at 690 V / Rated value	kA	5
Maximum short-circuit current breaking capacity (Icu)		
• at 240 V / Rated value	kA	36
• at 415 V / Rated value	kA	25
• at 440 V / Rated value	kA	16
• at 500 V / Rated value	kA	8
• at 690 V / Rated value	kA	7
Short-circuit current making capacity (Icm)		
• at 240 V / Rated value	kA	75.6
• at 415 V / Rated value	kA	52.5
• at 690 V / Rated value	kA	7.5
Connections		
Arrangement of electrical connectors / for main current circuit		Front terminal

Type of connectable conductor cross-section

• of the round co	onductor terminal / str	anded		1 x (1.5 - 70 mm²)		
Type of electrical co	nnection / for main cu	urrent circuit		Box terminal		
Mechanical Design						
Height			mm	130		
Width			mm	101.6		
Depth	Depth		mm	70		
Mounting type				fixed mounting		
Environmental cond	litions					
Ambient temperature	9					
 during operation 	on / minimum		°C	-25		
 during operation 	on / maximum		°C	70		
 during storage 	/ minimum		°C	-40		
 during storage 	during storage / maximum		°C	80		
Certificates						
Equipment marking						
• acc. to DIN EN 61346-2			Q			
 acc. to DIN EN 	81346-2			Q		
General Product Approval	EMC	Declaration Conformity		pping Approval	other	
EHC	other	EG-Konf.			other	

Further information

Information- and Downloadcenter (Catalogs, Brochures,...) http://www.siemens.com/lowvoltage/catalogs

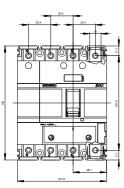
Industry Mall (Online ordering system) https://eb.automation.siemens.com/mall/en/WW/Catalog/Product/3VA11803EF460AA0

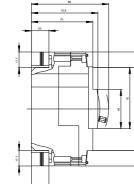
Service&Support (Manuals, Certificates, Characteristics, FAQs,...) http://support.automation.siemens.com/WW/view/en/3VA11803EF460AA0/all

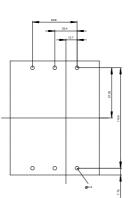
Image database (product images, 2D dimension drawings, 3D models, device circuit diagrams, ...) http://www.automation.siemens.com/bilddb/cax_en.aspx?mlfb=3VA11803EF460AA0

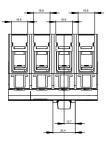
CAx-Online-Generator http://www.siemens.com/cax

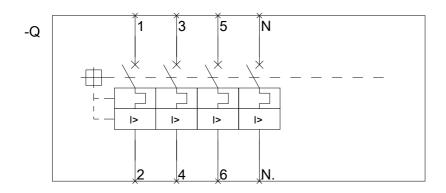
Tender specifications http://ausschreibungstexte.siemens.com/tiplv











last modified:

11.03.2015