# **SIEMENS**

## Data sheet

# 3VA2440-6JP32-0AA0



CIRCUIT BREAKER 3VA2 IEC FRAME 630 BREAKING CAPACITY CLASS H ICU=85KA @ 415 V 3-POLE, LINE PROTECTION ETU550, LSI, IN=400A OVERLOAD PROTECTION IR=160A ...400A SHORT CIRCUIT PROTECTION ISD=0,6..10X IN, II=1,5..15X IN NEUTRAL PROTECTION OPTIONAL WITH EXT. CT;UPTO 160% BUSBAR CONNECTION

Figure similar

Model				
product brand name		SENTRON		
Product designation		Molded case circuit breaker		
Design of the product		Line protection		
Product variations		Selective Applications		
Ground fault monitoring version		Without		
Design of the auxiliary release		without auxiliaryrelease		
Design of the auxiliary switch		Without		
Design of the operating mechanism		toggle handle		
Type of the driving mechanism / motor drive		No		
Design of the overcurrent release		ETU550		
General technical data				
Number of poles		3		
Trip class / of the L-trip / with I2t characteristic / initial value		0.5		
Trip class / of the L-trip / with I2t characteristic / Full- scale value		25		
Electrical endurance (switching cycles)				
• at AC-1 / at 380/415 V / at 50/60 Hz		4 000		
circuit-breaker / Design		3VA		
Mechanical service life (switching cycles) / typical		15 000		
Voltage				
Insulation voltage / Rated value	V	800		
Protection class				

Protection class IP		IP40
Protection class IP / on the front		IP40
Protective function of the overcurrent release		LSI
Switching capacity		
Switching capacity class of the circuit breaker		Н
Dissipation		
Active power loss		
• maximum	W	70
Electricity		
Continuous current / Rated value / maximum	А	630
Continuous current / Rated value	А	400
Adjustable response value current / of the	А	1.5
instantaneous short-circuit release / initial value		
Main circuit		
Operating voltage		
<ul> <li>with AC / at 50/60 Hz / Rated value</li> </ul>	V	690
Operating current		
• at 40 °C / Rated value	А	400
• at 50 °C / Rated value	А	400
● at 60 °C / Rated value	А	380
● at 65 °C / Rated value	А	368
● at 70 °C / Rated value	А	352
Auxiliary circuit		
Number of NC contacts / for auxiliary contacts		0
Number of NO contacts / for auxiliary contacts		0
Suitability	_	
Suitability for use		system protection
Adjustable parameters		
Adjustable response value current		
<ul> <li>of I-trip / Full-scale value</li> </ul>	A	15
<ul> <li>of the short-time delayed short-circuit release / initial value</li> </ul>	A	0.6
<ul> <li>of the short-time delayed short-circuit release / Full-scale value</li> </ul>	A	10
<ul> <li>of S-trip / with standard characteristic / initial value</li> </ul>	A	0.6
<ul> <li>of S-trip / with standard characteristic / Full- scale value</li> </ul>	A	10
Adjustable delay time		
• of S-trip / with I2t characteristic / initial value	S	0.05

<ul> <li>of S-trip / with I2t characteristic / Full-scale value</li> </ul>	S	0.5
<ul> <li>of S-trip / with standard characteristic / initial value</li> </ul>	S	0.05
<ul> <li>of S-trip / with standard characteristic / Full- scale value</li> </ul>	S	0.5
Adjustable response value current / of the current-	А	0.4
dependent overload release / initial value		
Product details		
Product component		
Trip indicator		No
• display		Yes
<ul> <li>undervoltage release</li> </ul>		No
Product property	-	
<ul> <li>for neutral conductors / upgradeable/retrofittable / Short-circuit and overload proof</li> </ul>		Yes
Product expansion / optional / motor drive	_	Yes
Product function	_	
Product function		
Intrinsic device protection		Yes
<ul> <li>communication function</li> </ul>		Yes
Phase failure detection		No
<ul> <li>other measurement function</li> </ul>		No
Accessories		
Manufacturer article number / of the supplied basic switch		<u>3VA2440-6JP32-0AA0</u>
Short circuit		
Operational short-circuit current breaking capacity		
(lcs)		
• at 240 V / Rated value	kA	110
• at 415 V / Rated value	kA	85
• at 690 V / Rated value	kA	6
Maximum short-circuit current breaking capacity (Icu)		
• at 240 V / Rated value	kA	110
• at 415 V / Rated value	kA	85
• at 690 V / Rated value	kA	6
Short-circuit current making capacity (Icm)		
• at 240 V / Rated value	kA	242
• at 415 V / Rated value	kA	187
• at 690 V / Rated value	kA	9

Connections		
Arrangement of electrical connectors / for main		Front terminal
current circuit		
Type of connectable conductor cross-section		
<ul> <li>for flat-bar terminal connection / minimum</li> </ul>		20 x 1
<ul> <li>for flat-bar terminal connection / maximum</li> </ul>		35 x 10
Type of electrical connection / for main current circuit	_	Lug terminal
Mechanical Design		
Height	mm	248
Width	mm	138
Depth	mm	137
Mounting type		fixed mounting
Environmental conditions		
Ambient temperature		
<ul> <li>during operation / minimum</li> </ul>	°C	-25
<ul> <li>during operation / maximum</li> </ul>	°C	70
<ul> <li>during storage / minimum</li> </ul>	°C	-40
<ul> <li>during storage / maximum</li> </ul>	°C	80
Certificates		
Equipment marking		
• acc. to DIN EN 61346-2		Q
• acc. to DIN EN 81346-2		Q
General Product Approval EMC		claration of other nformity
VDE EFFC	EG-	e <u>other</u> Konf.

### Further information

Information- and Downloadcenter (Catalogs, Brochures,...) http://www.siemens.com/lowvoltage/catalogs

#### Industry Mall (Online ordering system)

https://eb.automation.siemens.com/mall/en/WW/Catalog/Product/3VA24406JP320AA0

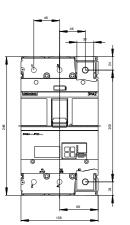
Service&Support (Manuals, Certificates, Characteristics, FAQs,...) http://support.automation.siemens.com/WW/view/en/3VA24406JP320AA0/all

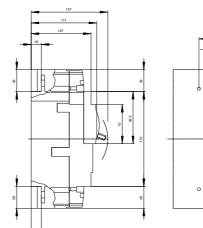
Image database (product images, 2D dimension drawings, 3D models, device circuit diagrams, ...) http://www.automation.siemens.com/bilddb/cax\_en.aspx?mlfb=3VA24406JP320AA0

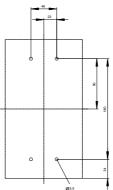
CAx-Online-Generator http://www.siemens.com/cax

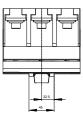
# Tender specifications

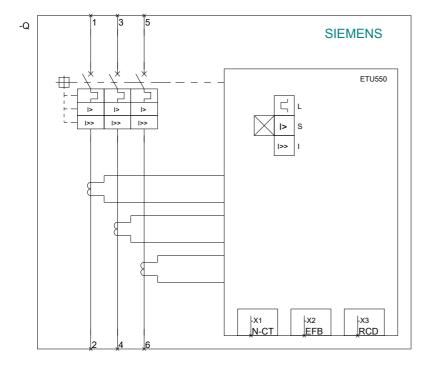
http://ausschreibungstexte.siemens.com/tiplv











last modified:

11.03.2015