FPA2K Thick Film Power Resistor



For variable speed drivers, power supplies, control devices, robotics, motor control and other power designs. The easy mounting fixture guarantees an autocalibarted pressure to the cooking plate of approx 300 N

- 2000 Watt operating power
- Non-Inductive Design
- High insulation and partial discharge performance
- Materials in accordance with UL94-V0
- RoHS Compliant



Characteristics

Resistance values 1R to 6K

Resistance tolerance J (5%) and K (10%)

Temperature coefficient ± 150 ppm/°C - others available on request, measured +25°C to +85°C Maximum working voltage 5kVdc - others available on request not exceeding maximum power

Short time overload 2400W at 70°C for 10 sec $\Delta R = 0.4\%$ max

Power rating 2000W at 125°C bottom case temperature resp. 60°C heat sink temp

Maximum continous current 120 A

Electric strength voltage 7kVrms/50Hz/500VA , test time 1 min between case and terminal

Single shot voltage up to 12kV normwave (1.5/50 µsec)

Partial discharge 4kVrms < 10pCInsulation resistance $10G\Omega$ min at 1000VCreepage distance >42mm min Air distance >14mm min

 Inductance
 ≥80nH typical, measuring frequecy 10kHz

 Capacity/Mass
 ≥120pF typical, measuring frequecy 10kHz

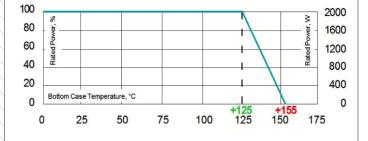
 Capapcity/Parallel
 ≥40pF typical, measuring frequecy 10kHz

Operating temperature -55°C to +150°C
Max torque for contacts 1.8 Nm to 2Nm

Max torque for mounting 1.6Nm to 1.8 Nm M4 screws

Weight ~120 g

Derating Curve



Derating (thermal resist.)FPA2K: 66.6 W/K (0.015K/W) Power Rating:2000 W at 125°C bottom case temperture.

Best results can be reached by using a thermal conduction to the heatsink $\rm R_{th}$ -cs<0.025°K/W, which can be reached by using thermal transfer compound with a head conductivity of 1W/mK The flatness of the cooling plate must be better than 0.05mm overall. The roughness of the surface should not exceed 6.4 μ m

ARCOL UK Limited, Threemilestone Ind. Estate, Truro, Cornwall, TR4 9LG, UK. T +44 (0) 1872 277431

F +44 (0) 1872 222002

E sales@arcolresistors.com

www.arcolresistors.com

The information contained herein does not form part of a contract and is subject to change without notice. Arcol operate a policy of continual product development, therefore, specifications may change.

It is the responsibility of the customer to ensure that the component selected from our range is suitable for the intended application. If in doubt please ask Arcol.

Page 1 of 2 1/18.33

FPA2K Thick Film Power Resistor | GRCOL



Test Specifications

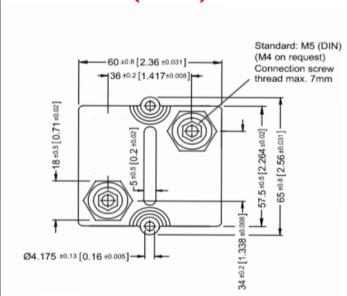
Test	Method	Tolerance Drift
Short time overload	2400 W/10 sec	0.40%
Humidity steady state	56 days/40°C/95%	0.25%
Temp. Cycling	-55/+125/5cycles	0.20%
Shock	40g/4000 times	0.25%
Vibrations	2-500Hz/10g	0.25%
Load life 3,000 cyl	PN 30 min on/ 30 min off	0.40%
Terminal strengths	200N for heaxa. thread contacts	0.05%

Ordering Procedure

Standard Resistor: Series, Resistance Value, Tolerance, Connector height

e.g: FPA2K 10R J 30/32 mm

Dimensions (in mm)

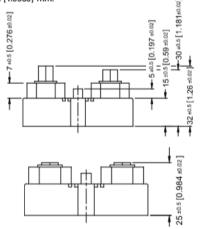


Standard Terminals

Air distance: 14mm [0.5512] min. Creeping distance: 42mm [1.6535] min.

Terminal height 30/32 Standard

Terminal height 25/25 Optional



General Specifications

Electric support _ Alumina ceramic metalized with ALTOX film on the bottom for improved heat transfer and optimum discharge Encapsulation _ Resin-filled epoxy casing with large creepage distance to mass, large strike distance between the terminals and high insulation resistance(CTI 600)

Resistance Element -Special design for low inductance and capacitance values. The element employs our special METOXFILM, which demonstrates stability whilst covering high wattage and pulse loading

ARCOL UK Limited,

Threemilestone Ind. Estate,

Truro, Cornwall, TR4 9LG, UK.

T +44 (0) 1872 277431

F +44 (0) 1872 222002

E sales@arcolresistors.com

www.arcolresistors.com

The information contained herein does not form part of a contract and is subject to change without notice. Arcol operate a policy of continual product development, therefore, specifications may change.

It is the responsibility of the customer to ensure that the component selected from our range is suitable for the intended application. If in doubt please ask Arcol.

1/18.33 Page 2 of 2