



the sensor people





Figure can vary

Part no.: 50123331 CML730i-R20-950.A/D3-M12 Light curtain receiver





Contents

- Technical data
- . Dimensioned drawings
- Electrical connection
- · Operation and display
- Suitable transmitters
- · Part number code
- Notes
- Accessories



Technical data

Basic data	
Series Series	730
Operating principle	Throughbeam principle
Device type	Receiver
Contains	2x BT-NC sliding block
Application	Detection of transparent objects Object measurement
Special design	
Special design	Crossed-beam scanning Diagonal-beam scanning Parallel-beam scanning
Optical data	
Operating range	Guaranteed operating range
Operating range	0.3 9.5 m
Operating range, transparent media	0.3 3.5 m
Operating range limit	Typical operating range
Operating range limit	0.2 12 m
Measurement field length	950 mm
Number of beams	48 Piece(s)
Beam spacing	20 mm
Measurement data	
Minimum object diameter	30 mm
Electrical data	
Protective circuit	Polarity reversal protection Short circuit protected Transient protection
Performance data	
Supply voltage U _B	18 30 V , DC
Residual ripple	0 15 % , From U _B
Open-circuit current	0 215 mA , The specified values refer to the entire package consisting of transmitter and receiver.
Inputs/outputs selectable	
Number of inputs/outputs selectable	2 Piece(s)
Туре	Inputs/outputs selectable
Voltage type, outputs	DC
Switching voltage, outputs	Typ. U _B / 0 V
Switching voltage, inputs	high: ≥6V low: ≤4V
Input/output 1	
Timing	
Cycle time	1 ms
Response time per beam	10 µs
Interface	
Type	RS 485



Process	RS 485				
Service Interface IO-Link IO-L		Process			
Type IO-Link Function Configuration via software Service	i diretion	Flocess			
Type IO-Link Function Configuration via software Service	Operation technology				
Configuration via software		IO Liele			
Function Connection Number of connections 2 Piece(s) Plug outlet Axial Connection 1 Function Configuration interface Connection to transmitter Signal IN Signa		IO-LINK			
Service					
Number of connections 2 Plece(s) Plug outlet Axial Connection 1 Function Configuration interface Connection to transmitter Signal In Nounce Signal In Si	Function	Configuration via software Service			
Plug outlet	Connection				
Connection 1	Number of connections	2 Piece(s)			
Function Configuration interface Connection to transmitter Signal OUT Voltage supply Type of connection Connector Thread size M12 Type Male Material Metal No. of pins BUS IN Function BUS OUT Type of connection Connection 2 Function BUS OUT Type of connection Connection 2 Function BUS OUT Type of connection Connector Thread size M12 Type Female Material No. of pins S-pin Encoding BUS OUT Type of connection Connector Thread size M12 Type Female Material No. of pins S-pin Encoding B-coded Mechanical data Design Cubic Dimension (W x H x L) 29 mm x 35.4 mm x 1,035 mm Housing material Net weight 1,150 g Housing color Silver Type of fastening Groove mounting Via optional mounting device Operation and display Type of display LED OLED display Number of LEDS 2 Piece(s) Type of configuration Software Teach-in	Plug outlet	Axial			
Connection to transmitter Signal IN Signal OUT Voltage supply Type of connection Thread size M12 Type Male Material No. of pins Encoding A-coded Connection 2 Function BUS IN BUS OUT Type of connection Connector Thread size M12 Function BUS IN BUS OUT Type of connection Connector Thread size M12 Type Female Material Metal No. of pins 5 - pin Encoding B-coded Metal No. of pins 5 - pin Encoding B-coded Metal No. of pins 5 - pin Encoding B-coded Metal No. of pins 5 - pin Encoding B-coded Metal No. of pins 5 - pin Encoding B-coded Metal Metal No. of pins 5 - pin Encoding B-coded Metal No. of pins 5 - pin Encoding B-coded Metal Metal No. of pins 5 - pin Encoding B-coded Metal Metal No. of pins 5 - pin Encoding B-coded Metal Metal No. of pins Grove mounting Via optional mounting device Operation and display Type of display Number of LEDs 2 Piece(s) Type of configuration Software Teach-in	Connection 1				
Thread size	Function	Connection to transmitter Signal IN Signal OUT			
Material Metal	Type of connection	Connector			
Material Metal No. of pins 8 -pin Encoding A-coded Connection 2 Function Function BUS IN BUS OUT Type of connection Connector Thread size M12 Type Female Material Metal No. of pins 5 -pin Encoding B-coded Mechanical data Design Cubic Dimension (W x H x L) 29 mm x 35.4 mm x 1,035 mm Housing material Metal , Aluminum Lens cover material Plastic Net weight 1,150 g Housing color Silver Type of fastening Groove mounting via optional mounting device Operation and display Type of display LED OLED display Number of LEDs 2 Piece(s) Type of configuration Software Teach-in	Thread size	M12			
No. of pins 8 -pin Encoding A-coded Connection 2 Function BUS IN BUS OUT Type of connection Connector Thread size M12 Type Female Material Metal No. of pins 5 -pin Encoding B-coded Mechanical data Design Cubic Dimension (W x H x L) 29 mm x 35.4 mm x 1,035 mm Housing material Metal i, Aluminum Lens cover material Plastic Net weight 1,150 g Housing color Silver Type of fastening Groove mounting via optional mounting device Operation and display Type of display Number of LEDs 2 Piece(s) Type of configuration Software Facch-in	Туре	Male			
Encoding A-coded Connection 2 Function BUS IN BUS OUT Type of connection Connector Thread size M12 Type Female Material Metal No. of pins 5-pin Encoding B-coded Mechanical data Design Cubic Dimension (W x H x L) 29 mm x 35.4 mm x 1,035 mm Housing material Metal, Aluminum Lens cover material Plastic Net weight 1,150 g Housing color Silver Type of fastening Groove mounting Via optional mounting device Operation and display Type of display Number of LEDs 2 Piece(s) Type of configuration BUS IN BUS	Material	Metal			
Function BUS IN BUS OUT Type of connection Connector Thread size M12 Type Female Material Metal No. of pins 5-pin Encoding B-coded Mechanical data Design Cubic Dimension (W x H x L) 29 mm x 35.4 mm x 1,035 mm Housing material Metal , Aluminum Lens cover material Plastic Net weight 1,150 g Housing color Silver Type of fastening Grove mounting Via optional mounting device Type of display Number of LEDs 2 Piece(s) Type of configuration Software Teach-in	No. of pins	8 -pin			
Function BUS IN BUS OUT Type of connection Connector Thread size M12 Type Female Material No. of pins Encoding B-coded Mechanical data Design Cubic Dimension (W x H x L) 29 mm x 35.4 mm x 1,035 mm Housing material Metal , Aluminum Lens cover material Plastic Net weight 1,150 g Housing color Silver Type of fastening Operation and display Type of display Number of LEDs Type of configuration Software Type of configuration Software Type of configuration Software Teach-in					
Type of connection Tope of connection Thread size M12 Type Female Metal No. of pins Encoding Mechanical data Design Cubic Dimension (W x H x L) Housing material Lens cover material Net weight Housing color Type of fastening Coperation and display Type of display Number of LEDs Type of configuration Connector M12 Coubic Dimension Cubic Cubic Cubic Cubic Dimension (W x H x L) 29 mm x 35.4 mm x 1,035 mm Housing material Metal , Aluminum Plastic Net weight 1,150 g Housing color Silver Type of fastening Croove mounting Via optional mounting device	Connection 2				
Thread size M12 Type Female Material Metal No. of pins 5 - pin Encoding B-coded Mechanical data Design Cubic Dimension (W x H x L) 29 mm x 35.4 mm x 1,035 mm Housing material Metal , Aluminum Lens cover material Plastic Net weight 1,150 g Housing color Silver Type of fastening Groove mounting Via optional mounting device Operation and display Type of display LED OLED display Number of LEDs 2 Piece(s) Type of configuration Software Teach-in	Function				
Type Female Material Metal No. of pins 5 - pin Encoding B-coded Mechanical data Design Cubic Dimension (W x H x L) 29 mm x 35.4 mm x 1,035 mm Housing material Metal , Aluminum Lens cover material Plastic Net weight 1,150 g Housing color Silver Type of fastening Groove mounting Via optional mounting device Operation and display Type of display LED OLED display Number of LEDs 2 Piece(s) Type of configuration Software Teach-in	Type of connection	Connector			
Material Metal No. of pins 5 - pin Encoding B-coded Mechanical data Design Cubic Dimension (W x H x L) 29 mm x 35.4 mm x 1,035 mm Housing material Metal , Aluminum Lens cover material Plastic Net weight 1,150 g Housing color Silver Type of fastening Groove mounting Via optional mounting device Operation and display Type of display LED OLED display Number of LEDs 2 Piece(s) Type of configuration Software Teach-in	Thread size	M12			
No. of pins Encoding B-coded Mechanical data Design Cubic Dimension (W x H x L) Dimension (W x H x L) Housing material Lens cover material Net weight Housing color Type of fastening Croove mounting Via optional mounting device Coperation and display Type of display Number of LEDs 2 Piece(s) Type of configuration S-pin B-coded B-coded B-coded B-coded B-coded B-coded B-coded Subic Cubic Plastic Net al, Aluminum Plastic Plastic Groove mounting Via optional mounting device Coperation and display LED OLED display Number of LEDs 2 Piece(s) Type of configuration Software Teach-in	Туре	Female			
Encoding B-coded Mechanical data Design Cubic Dimension (W x H x L) 29 mm x 35.4 mm x 1,035 mm Housing material Metal , Aluminum Lens cover material Plastic Net weight 1,150 g Housing color Silver Type of fastening Groove mounting Via optional mounting device Operation and display Type of display Number of LEDs 2 Piece(s) Type of configuration Software Teach-in	Material	Metal			
Mechanical data Design Cubic Dimension (W x H x L) 29 mm x 35.4 mm x 1,035 mm Housing material Metal , Aluminum Lens cover material Plastic Net weight 1,150 g Housing color Silver Type of fastening Groove mounting Via optional mounting device Operation and display Type of display LED OLED display Number of LEDs 2 Piece(s) Type of configuration Software Teach-in	No. of pins	5 -pin			
Design Cubic Dimension (W x H x L) 29 mm x 35.4 mm x 1,035 mm Housing material Metal , Aluminum Lens cover material Plastic Net weight 1,150 g Housing color Silver Type of fastening Groove mounting Via optional mounting device Operation and display Type of display LED OLED display Number of LEDs 2 Piece(s) Type of configuration Software Teach-in	Encoding	B-coded			
Dimension (W x H x L) 29 mm x 35.4 mm x 1,035 mm Housing material Metal , Aluminum Lens cover material Plastic Net weight 1,150 g Housing color Silver Type of fastening Groove mounting Via optional mounting device Operation and display Type of display LED OLED display Number of LEDs 2 Piece(s) Type of configuration Software Teach-in	Mechanical data				
Housing material Metal , Aluminum Lens cover material Plastic Net weight 1,150 g Housing color Silver Type of fastening Groove mounting Via optional mounting device Operation and display Type of display LED OLED display Number of LEDs 2 Piece(s) Type of configuration Software Teach-in	Design				
Lens cover material Plastic Net weight 1,150 g Housing color Silver Type of fastening Groove mounting Via optional mounting device Operation and display Type of display LED OLED display Number of LEDs 2 Piece(s) Type of configuration Software Teach-in	Dimension (W x H x L)				
Net weight 1,150 g Housing color Silver Type of fastening Groove mounting Via optional mounting device Operation and display Type of display LED OLED display Number of LEDs 2 Piece(s) Type of configuration Software Teach-in	Housing material				
Housing color Type of fastening Groove mounting Via optional mounting device Operation and display Type of display LED OLED display Number of LEDs 2 Piece(s) Type of configuration Software Teach-in	Lens cover material				
Type of fastening Groove mounting Via optional mounting device Operation and display Type of display LED OLED display Number of LEDs 2 Piece(s) Type of configuration Software Teach-in	Net weight	1,150 g			
Via optional mounting device Operation and display Type of display LED OLED display Number of LEDs 2 Piece(s) Type of configuration Software Teach-in	Housing color				
Type of display LED OLED display Number of LEDs 2 Piece(s) Type of configuration Software Teach-in	Type of fastening	Groove mounting Via optional mounting device			
OLED display Number of LEDs 2 Piece(s) Type of configuration Software Teach-in	Operation and display				
Type of configuration Software Teach-in	Type of display				
Teach-in Teach-in	Number of LEDs	2 Piece(s)			
Operational controls Membrane keyboard					
	Operational controls	Membrane keyboard			



Ambient temperature, operation	-30 60 °C
Ambient temperature, storage	-40 70 °C

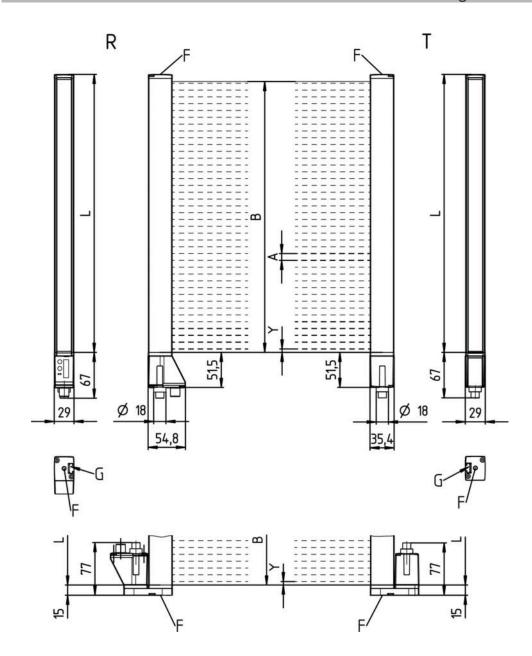
Certifications	
Degree of protection	IP 65
Protection class	III
Certifications	c CSA US
Standards applied	IEC 60947-5-2

Classification	
Customs tariff number	90314990
eCl@ss 8.0	27270910
eCl@ss 9.0	27270910
ETIM 5.0	EC002549
ETIM 6.0	EC002549

Dimensioned drawings

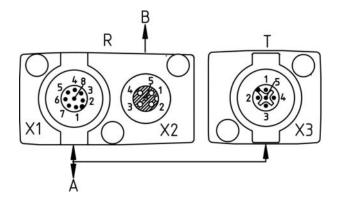
All dimensions in millimeters





- A Beam spacing 20 mm B Measurement field length 950 mm
- F M6 thread
- G Fastening groove
- L Profile length 968 mm
- T Transmitter
- R Receiver
- Y 5 mm



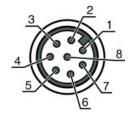


A PWR / SW IN/OUT B BUS IN / OUT

Electrical connection

Connection 1		
Function	Configuration interface Connection to transmitter Signal IN Signal OUT Voltage supply	
Type of connection	Connector	
Thread size	M12	
Туре	Male	
Material	Metal	
No. of pins	8 -pin	
Encoding	A-coded	

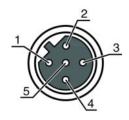
Pin	Pin assignment
1	V+
2	I/O 1
3	GND
4	IO-Link
5	I/O 2
6	RS 485 Tx+
7	RS 485 Tx+
8	FE/SHIELD



Connection 2	
Function	BUS IN BUS OUT
Type of connection	Connector
Thread size	M12
Туре	Female
Material	Metal
No. of pins	5 -pin
Encoding	B-coded



Pin	Pin assignment
1	V+
2	Tx-
3	PB GND
4	Tx+
5	FE/SHIELD



Operation and display

LEDs

LED	Display	Meaning
1	Green, continuous light	Operational readiness
	Green, flashing	Teach / error
		Measurement frequency display
2	Yellow, continuous light	Light path free, with function reserve
	Yellow, flashing	No function reserve
	Off	Object detected

Suitable transmitters

	Part no.	Designation	Article	Description
	50118634	CML730i- T20-950.A-M12	Light curtain transmitter	Operating range: 0.3 9.5 m Connection: Connector, M12, Axial, 5 -pin

Part number code

Part designation: CML7XXi-YZZ-AAAA.BCCCDDD-EEEFFF

CML	Operating principle: Measuring light curtain		
7XXi	Series: 720i: 720i series 730i: 730i series		
Y	Device type: T: transmitter R: receiver		
ZZ	Beam spacing: 05: 5 mm 10: 10 mm 20: 20 mm 40: 40 mm		
AAAA	Measurement field length [mm], dependent on beam spacing		
В	Equipment: A: connector outlet, axial R: rear connector outlet		



ccc	Interface: L: IO-Link /CN: CANopen /PB: PROFIBUS /PN: PROFINET /CV: Analog current and voltage output /D3: RS 485 Modbus			
DDD	Special equipment: -PS: Power Setting			
EEE	Electrical connection: M12: M12 connector			
FFF	-EX: Explosion protection:			

Note

A list with all available device types can be found on the Leuze electronic website at www.leuze.com.

Notes

Observe intended use!

- · This product is not a safety sensor and is not intended as personnel protection.
- The product may only be put into operation by competent persons.
- · Only use the product in accordance with its intended use.

For UL applications:

- For UL applications, use is only permitted in Class 2 circuits in accordance with the NEC (National Electric Code).
- These proximity switches shall be used with UL Listed Cable assemblies rated 30V, 0.5A min, in the field installation, or equivalent (categories: CYJV/CYJV7 or PVVA/PVVA7)

Accessories

Connection technology - Connection cables

Part no.	Designation	Article	Description
50132079	KD U-M12-5A- V1-050	Connection cable	Connection 1: Connector, M12, Axial, Female, A-coded, 5 -pin Connection 2: Open end Shielded: No Cable length: 5,000 mm Sheathing material: PVC

Leuze electronic GmbH + Co. KG, In der Braike 1, 73277 Owen Phone: +49 7021 573-0, Fax: +49 7021 573-199



Connection technology - Y distribution cables

	Part no.	Designation	Article	Description
	50118183	K-Y1 M12A-5m- M12A-S-PUR	Interconnection cable	Connection 1: Connector, M12, Axial, Female, A-coded, 5 -pin Connection 2: Connector, M12, Axial, Male, A-coded, 5 -pin Connection 3: Connector, M12, Axial, Female, A-coded, 8 -pin Shielded: Yes Cable length fork 1: 5,000 mm Cable length fork 2: 150 mm Sheathing material: PUR
	50123265	K-YPB M12A-5m- M12A-S-PUR	Interconnection cable	Suitable for interface: PROFIBUS DP Connection 1: Connector, M12, Axial, Male, B-coded, 5 -pin Connection 2: Connector, M12, Axial, Female, B-coded, 5 -pin Connection 3: Connector, M12, Axial, Male, B-coded, 5 -pin Shielded: Yes Cable length fork 1: 5,000 mm Cable length fork 2: 250 mm Sheathing material: PUR

Mounting technology - Mounting brackets

Part no.	Designation	Article	Description
50142900	BT 700M.5-2SET	Mounting device set	Contains: 2x mounting brackets, 1 teach template, 4 M6 x 10 screws Design of mounting device: Bracket mounting Fastening, at system: Through-hole mounting, T slotted hole Mounting bracket, at device: Screw type, Sliding block Type of mounting device: Rigid Material: Steel

Mounting technology - Swivel mounts

	Part no.	Designation	Article	Description
EE.	429046	BT-2R1	Mounting bracket set	Contains: 2x BT-R swivel mount, 1 cylinder for mounting on the light curtain Fastening, at system: Through-hole mounting Mounting bracket, at device: Clampable Type of mounting device: Turning, 360° Material: Metal, Plastic

Services

Part no.	Designation	Article	Description
S981001	CS10-S-110	Start-up support	Details: Performed at location of customer's choosing, duration: max. 10 hours. Conditions: Devices and connection cables are already mounted, price not including travel costs and, if applicable, accommodation expenses. Restrictions: No mechanical (mounting) and electrical (wiring) work performed, no changes (attachments, wiring, programming) to third-party components in the nearby environment.
S981005	CS10-T-110	Product training	Details: Location and content to be agreed upon, duration: max. 10 hours. Conditions: Price not including travel costs and, if applicable, accommodation expenses. Restrictions: Travel costs and accommodation expenses charged separately and according to expenditure.

Note

A list with all available accessories can be found on the Leuze electronic website in the Download tab of the article detailed page.