

## MHQ1005P8N2JT000









Applications	Commercial Grade	
Feature	Multilayer  Non-Mag Core Non-Magnetic Core (Dielectric Ceramic)	
Series	MHQ-P	
Status	Production	



Size		
Length(L)	1.00mm +/-0.05mm	
Width(W)	0.60mm +/-0.05mm	
Thickness(T)	0.50mm +/-0.10mm	
Recommended Land Pattern (A)	0.35mm Nom.	
Recommended Land Pattern (B)	0.50mm Nom.	
Recommended Land Pattern (C)	0.65mm Nom.	

Electrical Characteristics		
Inductance	8.2nH +/-5% at 100MHz	
Rated Current	550mA	
DC Resistance [Nom.]	115.28mΩ	
DC Resistance [Max.]	160mΩ	
Self Resonant Frequency [Min.]	3.6GHz	
Self Resonant Frequency [Typ.]	4.9232GHz	
Q [Min.]	23 at 250MHz	
Q [Typ.]	27 at 250MHz	

Other		
Operating Temp. Range (Including Self-Temp. Rise)	-55 to 125°C	
Soldering Method	Reflow	
AEC-Q200	No	
Packing	Punched (Paper)Taping [180mm Reel]	
Package Quantity	10000pcs	
Weight	0.001g	

<sup>!</sup> Images are for reference only and show exemplary products. ! This PDF document was created based on the data listed on the TDK Corporation website.

<sup>!</sup> All specifications are subject to change without notice.



### MHQ1005P8N2JT000

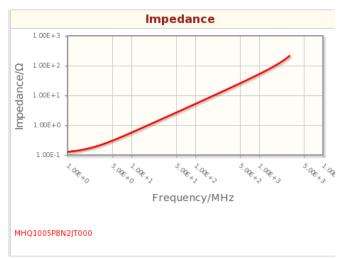


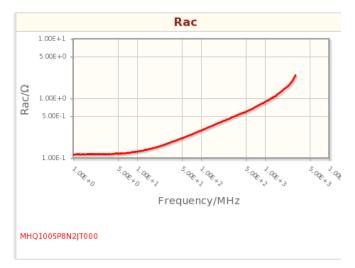


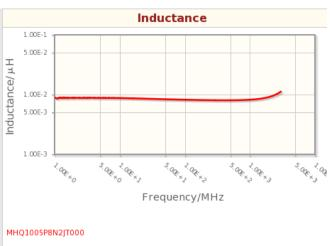


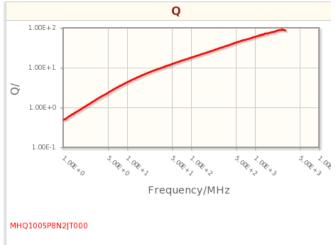


## Characteristic Graphs(This is reference data, and does not guarantee the products characteristics.)









<sup>!</sup> Images are for reference only and show exemplary products.

<sup>!</sup> This PDF document was created based on the data listed on the TDK Corporation website.

<sup>!</sup> All specifications are subject to change without notice.



#### MHQ1005P8N2JT000

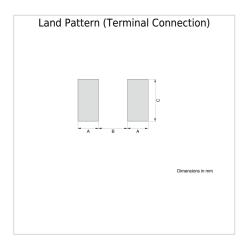








# **Associated Images**



<sup>!</sup> This PDF document was created based on the data listed on the TDK Corporation website.

<sup>!</sup> All specifications are subject to change without notice.