

ELLA-30-S

~15° spot beam

SPECIFICATION:

Dimensions Height **ROHS** compliant Ø 29.6 mm 17.2 mm yes 🕕

MATERIALS:

Component ELLA-30-S

Type

Material

Reflector **HTPC**



ORDERING INFORMATION:

Component

C17246_ELLA-30-S

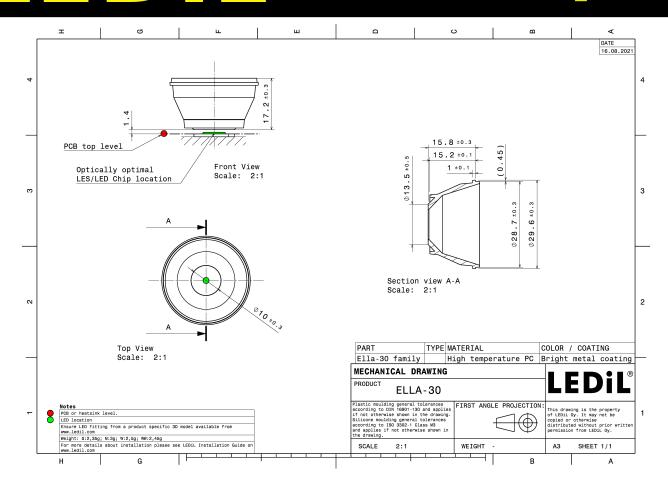
» Box size: 480 x 280 x 300 mm

Box weight (kg) Qty in box MOQ MPQ

1320 264 88 4.8

Published: 13/12/2019

PRODUCT DATASHEET C17246_ELLA-30-S



See also our general installation guide: www.ledil.com/installation_guide



OPTICAL RESULTS (SIMULATED):

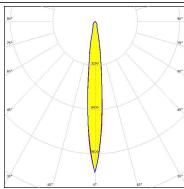
bridgelux

LED V4 HD Gen 7 FWHM / FWTM 11.6° / 27.0°

Efficiency 94 %
Peak intensity 10 cd/lm

LEDs/each optic 1
Light colour White

Required components:



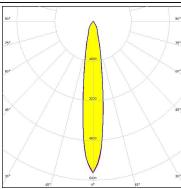
bridgelux

LED V6 HD Gen 7 FWHM / FWTM 15.7° / 40.5°

Efficiency 93 %
Peak intensity 5.7 cd/lm

LEDs/each optic 1
Light colour White

Required components:



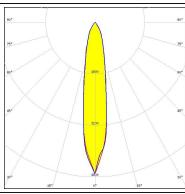
bridgelux

LED V8 Gen7
FWHM / FWTM 18.0° / 52.0°

Efficiency 92 %
Peak intensity 4.3 cd/lm

LEDs/each optic 1
Light colour White

Required components:



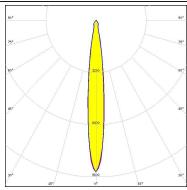
CITIZEN

LED CLU7A2/7A3 FWHM / FWTM 12.0° / 26.0°

Efficiency 90 %
Peak intensity 9.3 cd/lm
LEDs/each optic 1

White

Light colour
Required components:



Published: 13/12/2019



OPTICAL RESULTS (SIMULATED):

CITIZEN

LED CLU7B2

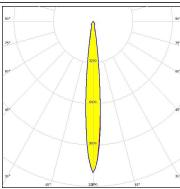
FWHM / FWTM 12.0° / 22.0°

Efficiency 90 %

Peak intensity 11.8 cd/lm

LEDs/each optic 1
Light colour White

Required components:



CREE & LED

LED CMA1303

 $FWHM / FWTM \hspace{1.5cm} 14.0^{\circ} / 27.0^{\circ}$

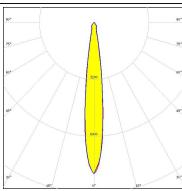
Efficiency 91 %

Peak intensity 8.5 cd/lm

LEDs/each optic 1

Light colour White

Required components:



CREE + LED

LED CXA/B 13xx

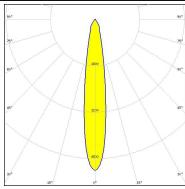
FWHM / FWTM 16.0° / 40.0°

Efficiency 90 %

Peak intensity 5.2 cd/lm LEDs/each optic 1

Light colour White

Required components:



CREE - LED

LED XHP35.2 HD

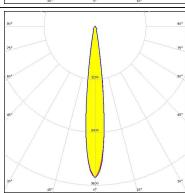
FWHM / FWTM 14.0° / 24.0°

Efficiency 84 %

Peak intensity 9.2 cd/lm

LEDs/each optic 1
Light colour White

Required components:





OPTICAL RESULTS (SIMULATED):

TRIDONIC

SLE SNC8 LES06

 $\mathsf{FWHM}\,/\,\mathsf{FWTM}$ 16.0° / 46.0°

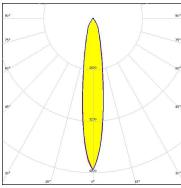
Efficiency 89 %

Peak intensity 4.7 cd/lm

LEDs/each optic

Light colour White

Required components:



XICATO

LED XOB 6 mm

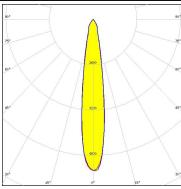
FWHM / FWTM 17.0° / 39.0°

Efficiency 90 %

Peak intensity 5.3 cd/lm

LEDs/each optic 1 White Light colour

Required components:



XICATO

XOB 9.8 mm

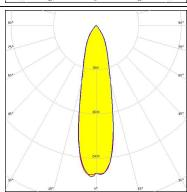
FWHM / FWTM 26.0° / 64.0°

Efficiency 88 % Peak intensity 2.8 cd/lm

LEDs/each optic 1

Light colour White

Required components:



Published: 13/12/2019



PRODUCT DATASHEET C17246_ELLA-30-S

GENERAL INFORMATION:

NOTE: The typical beam angle will be changed by different color, chip size and chip position tolerance. The typical total beam angle is the full angle measured where the luminous intensity is half of the peak value.

Due to use of high power COB's with this product, special attention to proper thermal design is highly recommended. LEDiL has no liability for direct, indirect or consecutive damages arising from the LEDiL products being used outside of the recommended temperature range.

MATERIALS:

As part of our continuous research and improvement processes, and to ensure the best possible quality and availability of our products, LEDiL reserves the right to change material grades without notice.

PRODUCT DATA USER AGREEMENT AND DISCLAIMER:

The measured data in the provided downloadable LEDiL Product Datasheets and Mechanical 2D-Drawings is rounded and provided as reference for planning. LEDiL Oy's optical specifications have been verified by conducting performance testing of the products in accordance with the company's quality system. The reported data are averaged results of multiple measurements with typical variation. LEDiL Oy reserves the right to without prior notification make changes and improvements to its products.

LEDiL Oy assumes neither warranty, nor guarantee nor any other liability of any kind for the contents and correctness of the provided data. The provided data has been generated with highest diligence but the provided data may in reality not represent the complete possible variation range of all intrinsic parameters. Therefore, in certain cases a deviation from the provided data could occur.

LEDiL Oy reserves the right to undertake technical changes of its products without further notification which could lead to changes in the provided data. LEDiL Oy assumes no liability of any kind for the possible deviation from any provided data or any other damage resulting from the usage of the provided data.

The user agrees to this disclaimer and user agreement with the download or usage of the provided files.

LEDIL Oy

Joensuunkatu 13 FI-24240 SALO Finland

LEDiL Inc.

228 West Page Street Suite D Sycamore IL 60178 USA

Ledil Optics Technology (Shenzhen) Co., Ltd.

405 , Block B Casic Motor Building Shenzhen 518057 P.R.CHINA

Local sales and technical support

www.ledil.com/ where_to_buy

Shipping locations

Salo, Finland Hong Kong, China

Distribution Partners

6/6

www.ledil.com/ where_to_buy