

SAW Components

SAW RF filter

LTE Band 20

Series/type: B9485

Ordering code: B39851B9485P810

Date: December 13, 2011

Version: 2.0

[©] EPCOS AG 2011. Reproduction, publication and dissemination of this data sheet, enclosures hereto and the information contained therein without EPCOS' prior express consent is prohibited.




SAW Components B9485

SAW RF filter 847.0 MHz



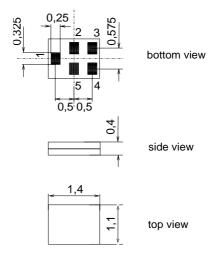
Application

- Low Loss RF filter for LTE band 20, TX path
- Usable band width 30 MHz
- Unbalanced to unbalanced operation (50 Ω /50 Ω)
- Very small size and low height



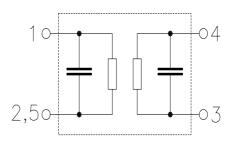
Features

- Package size 1.4 x 1.1 mm², package height 0.4 mm
- RoHS compatible
- Approx. weight 0.003 g
- Package for Surface Mount Technology (SMT)
- Ni, gold-plated terminals
- Electrostatic Sensitive Device (ESD)
- Moisture Sensitivity Level 3



Pin configuration

- 1 Input
- 4 Output
- 2, 3, 5 To be grounded





SAW Components B9485

SAW RF filter 847.0 MHz



Characteristics

Temperature range for specification: $T = -30 \,^{\circ}\text{C}$ to $85 \,^{\circ}\text{C}$

Terminating source impedance: $Z_S = 50 \Omega$ Terminating load impedance: $Z_L = 50 \Omega$

			min.	typ. @ 25 °C	max.	
Nominal frequency	f _N	1	_	847.0	_	MHz
Maximum insertion attenuation	α	max				
832.0 862.0	MHz ¹⁾			1.5	2.0	dB
832.0 862.0	MHz		_	1.5	2.2	dB
Amplitude ripple (p-p)	Δ	α				
	MHz		_	0.8	1.5	dB
Input VSWR						
	MHz		_	1.9	2.2	
Output VSWR 832.0 862.0	MHz		_	1.9	2.2	
Absolute attenuation	α					
	MHz		30.0	37.0		dB
	MHz		35.0	39.0	_	dB
	MHz		20.0	31.0		dB
	MHz		35.0	45.0	_	dB
	MHz MHz		25.0 25.0	45.0 45.0	_	dB dB
	MHz		25.0	40.0	<u> </u>	dВ
	MHz		35.0	40.0		dB
	MHz		35.0	40.0		dB
	MHz		35.0	40.0	_	dB
2620.0 2690.0 I	MHz		25.0	40.0		dB
3328.0 3448.0	MHz		20.0	50.0	_	dB

¹⁾ in -15 °C to 60 °C



SAW Components B9485 **SAW RF filter** 847.0 MHz



Maximum ratings

Storage temperature range	T _{stg}	-40/+85	°C	
DC voltage	V_{DC}	0	V	
ESD voltage	V_{ESD}	100 ¹⁾	V	machine model, 1 pulse
Input power	P_{IN}	13	dBm	continous wave, 55°C , 50000h

¹⁾ acc. to JESD22-A115A (machine model), 1 negative & 1 positive pulses.

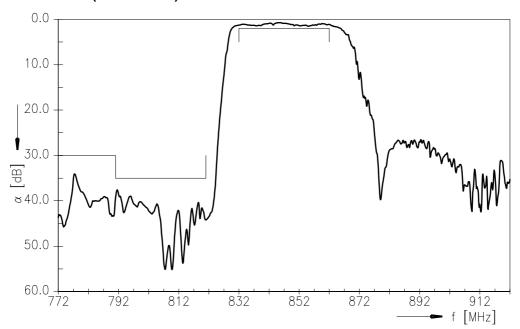


SAW Components B9485

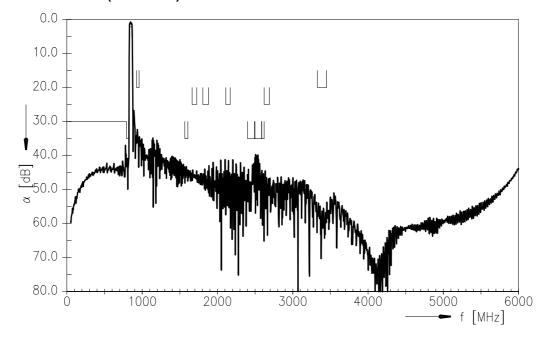
SAW RF filter 847.0 MHz



Transfer fonction (Narrow band)



Transfer fonction (Wide band)





SAW Components B9485
SAW RF filter 847.0 MHz



References

Туре	B9485		
Ordering code	B39851B9485P810		
Marking and package	C61157-A8-A3		
Packaging	F61074-V8237-Z000		
Date codes	L_1126		
S-parameters	B9485_NB.S2P B9485_WB.S2P		
Soldering profile	S_6001		
RoHS compatible	defined as compatible with the following documents: "DIRECTIVE 2002/95/EC OF THE EUROPEAN PARLIAMENT AND OF THE COUNCIL of 27 January 2003 on the restriction of the use of certain hazardous substances in electrical and electronic equipment. 2005/618/EC from April 18th, 2005, amending Directive 2002/95/EC of the European Parliament and of the Council for the purposes of establishing the maximum concentration values for certain hazardous substances in electrical and electronic equipment."		
Moldability	Before using in overmolding environment, please contact your EPCOS sales office.		
Matching coilss	See Inductor pdf-catalog http://www.tdk.co.jp/tefe02/coil.htm#aname1 and Data Library for circuit simulation http://www.tdk.co.jp/etvcl/index.htm		

For further information please contact your local EPCOS sales office or visit our webpage at www.epcos.com.

Published by EPCOS AG Systems, Acoustics, Waves Business Group P.O. Box 80 17 09, 81617 Munich, GERMANY

 $\ensuremath{\texttt{©}}$ EPCOS AG 2011. This brochure replaces the previous edition.

For questions on technology, prices and delivery please contact the Sales Offices of EPCOS AG or the international Representatives.

Due to technical requirements components may contain dangerous substances. For information on the type in question please also contact one of our Sales Offices.



Important notes

The following applies to all products named in this publication:

- 1. Some parts of this publication contain statements about the suitability of our products f certain areas of application. These statements are based on our knowledge of typical requir ments that are often placed on our products in the areas of application concerned. We never the essence expressly point out that such statements cannot be regarded as binding statements about the suitability of our products for a particular customer application. If a rule, EPCOS is either unfamiliar with individual customer applications or less familiar with them than the customers themselves. For these reasons, it is always ultimately incumbent of the customer to check and decide whether an EPCOS product with the properties described the product specification is suitable for use in a particular customer application.
- We also point out that in individual cases, a malfunction of electronic components failure before the end of their usual service life cannot be completely ruled out in the current state of the art, even if they are operated as specified. In customer application requiring a very high level of operational safety and especially in customer applications in which the malfunction or failure of an electronic component could endanger human life or health (e. in accident prevention or life-saving systems), it must therefore be ensured by means of suitated design of the customer application or other action taken by the customer (e.g. installation protective circuitry or redundancy) that no injury or damage is sustained by third parties in the event of malfunction or failure of an electronic component.
- 3. The warnings, cautions and product-specific notes must be observed.
- 4. In order to satisfy certain technical requirements, some of the products described in th publication may contain substances subject to restrictions in certain jurisdictions (e. because they are classed as hazardous). Useful information on this will be found in o Material Data Sheets on the Internet (www.epcos.com/material). Should you have any mo detailed questions, please contact our sales offices.
- 5. We constantly strive to improve our products. Consequently, the products described in th publication may change from time to time. The same is true of the corresponding produspecifications. Please check therefore to what extent product descriptions and specification contained in this publication are still applicable before or when you place an order. We also reserve the right to discontinue production and delivery of products. Considerately, we cannot guarantee that all products named in this publication will always be availabed The aforementioned does not apply in the case of individual agreements deviating from the foregoing for customer-specific products.
- 6. Unless otherwise agreed in individual contracts, all orders are subject to the current versic of the "General Terms of Delivery for Products and Services in the Electrical Industry published by the German Electrical and Electronics Industry Association (ZVEI).
- 7. The trade names EPCOS, BAOKE, Alu-X, CeraDiode, CSMP, CSSP, CTVS, DeltaCa DigiSiMic, DSSP, FormFit, MiniBlue, MiniCell, MKD, MKK, MLSC, MotorCap, PCC, PhaseCa PhaseCube, PhaseMod, PhiCap, SIFERRIT, SIFI, SIKOREL, SilverCap, SIMDAD, SiMic, SIMI SineFormer, SIOV, SIP5D, SIP5K, ThermoFuse, WindCap are trademarks registered pending in Europe and in other countries. Further information will be found on the Internet www.epcos.com/trademarks.