

Base LAN




Description

Although M5 core is ESP32-based, having Wi-Fi and Bluetooth intergrated, it doesn't stop you enable the Ethernet function. This **LAN** is a M5 Base that having a W5500 chip, which is a Hardwired TCP/IP embedded Ethernet controller that provides easier Internet connection to embedded systems. This Base is speciffically design for industrial application scenarioes, comes with couple of HT3.96 connectors, 485(?) metal rail and magnet discs for easy installation and fixation.


The 6 pin of HT3.96 connector are dangling, you can wired them up with the M-BUS and other circuit as you like.


The figure below shows the inner of LAN



If you need to add RS485 interface, soldering the RS485 board onto the mian board pin correspondingly.

TTL-to-RS485 adapter board and LAN base





PinMap

W5500

W5500	ESP32 Chip
MOSI	GPIO23
MISO	GPIO19
CLK	GPIO18
CS	GPIO26
RST	GPIO13
INTn	GPIO34

M-Bus

GPIO TYPE	Analog Function	LINE 0 M-BUS				Analog Function	GPIO TYPE
			GND	ADC	G35	ADC1_CH7	I
		GND		ADC	G36	ADC1_CH0	I
		GND		RST	EN		
I/O/T		G23	MOSI	DAC/SPK	G25	ADC2_CH8	I/0/T
I/0/T		G19	MISO	DAC	G26	ADC2_CH9	I/O/T
I/O/T		G18	SCK	3.3V			
I/0/T		G3	RXD1	TXD1	G1		I/0/T
I/O/T		G16	RXD2	TXD2	G17		I/O/T
I/0/T		G21	SDA	SCL	G22		I/0/T
I/0/T	ADC2_CH2/T2	G2	GPIO	GPIO	G5		I/0/T
I/0/T	ADC2_CH5	G12	IIS_SK	IIS_WS	G13	ADC2_CH4/T4	I/O/T
I/0/T	ADC2_CH3/T3	G15	IIS_OUT	IIS_MK	G0	ADC2_CH1/T1	I/O/T
		HPWR		IIS_IN	G34	ADC1_CH6	I
		HPWR		5 ∨			
		HPWR		BATTERY			

Product Features

• Input Supply Voltage: 9-24V



Include

- 1x LAN Base
- 1x TTL-to-RS485 adapter board
- 1x pin header 20pin
- 1x metal rails and magnet discs
- 3x HT3.96 terminal
 - o 2x 3pin
 - o 1x 4pin
- 10x cold crimp terminal (red Copper Lugs)
- 3x Allen wrench
 - o 1x 1.5mm
 - o 1x 2mm
 - o 1x 2.5mm
- 2x hexagon socket head cap screws M3x28
- 4x hexagon socket tapping screw KA2x4
- 1x countersunk head screw M3x8



Weight and Size

- Package size:105mm x 65mm x 40mm
- Package weight:132g

Applications

• M5Core + LAN implementing a conveyor controller





• PC transmits video to Core via cable



Related Link

• Datasheet - W5500

Schematic

