SMART SENSOR BUSINESS

Leuze electronic

the sensor people





Part no.: 50120754 BCL 358i OM 100 Stationary bar code reader





C

US

Figure can vary

Contents

- Technical data
- Dimensioned drawings
- · Electrical connection
- Diagrams
- · Operation and display
- · Part number code
- Notes
- Accessories

Part no.: 50120754 – BCL 358i OM 100 – Stationary bar code reader

Technical data

Basic data	
Series	BCL 300i
Functions	
Functions	Alignment mode AutoConfig AutoControl AutoRefIAct Code fragment technology LED indicator Reference code comparison
Characteristic parameters	
MTTF	110 years
Pood data	
Read data	2/5 Interleaved
Code types, readable	Codabar Code 128 Code 39 Code 93 EAN 8/13 GS1 Databar Expanded GS1 Databar Limited GS1 Databar Omnidirectional UPC
Scanning rate, typical	1,000 scans/s
Bar codes per reading gate, max. number	64 Piece(s)
Optical data	
Reading distance	40 300 mm
light source	Laser, Red
aser light wavelength	655 nm
aser class	2, IEC/EN 60825-1:2007
Fransmitted-signal shape	Continuous
Aodulus size	0.2 0.5 mm
Reading method	Oscillating-mirror scanner
Beam deflection	Via rotating polygon wheel + stepping motor with mirror
ight beam exit	Zero position at side at angle less than 90°
Oscillating mirror frequency	10 Hz
Max. swivel angle	20 °
Electrical data	
Protective circuit	Polarity reversal protection
Performance data	
	18 30 V , DC
Performance data Supply voltage U _B	18 30 V , DC 9 W
Performance data Supply voltage U _B Power consumption, max.	
Performance data Supply voltage UB Power consumption, max. Inputs/outputs selectable	
Performance data Supply voltage U _B Power consumption, max.	9 W

Interface

Part no.: 50120754 – BCL 358i OM 100 – Stationary bar code reader

Туре	EtherNet IP	
EtherNet IP		
Function	Process	
Address assignment	DHCP Manual address assignment	
Switch functionality	Integrated	
Transmission speed	10 Mbit/s	
	100 Mbit/s	
Service interface		
Туре	USB	
USB		
Function	Configuration via software Service	
Connection		
Number of connections	1 Piece(s)	
Connection 1		
Function	BUS IN Connection to device Data interface PWR / SW IN/OUT Service interface	
Type of connection	Plug connector	
No. of pins	32 -pin	
Туре	Male	
Mechanical data		
Design	Quikia	
Design	Cubic	
Dimension (W x H x L)	125 mm x 58 mm x 110 mm	
· · · · · · · · · · · · · · · · · · ·		
Dimension (W x H x L)	125 mm x 58 mm x 110 mm	
Dimension (W x H x L) Housing material	125 mm x 58 mm x 110 mm Metal , Diecast aluminum	
Dimension (W x H x L) Housing material Lens cover material	125 mm x 58 mm x 110 mm Metal , Diecast aluminum Glass	
Dimension (W x H x L) Housing material Lens cover material Net weight	125 mm x 58 mm x 110 mm Metal , Diecast aluminum Glass 580 g Black	
Dimension (W x H x L) Housing material Lens cover material Net weight Housing color Type of fastening	125 mm x 58 mm x 110 mm Metal , Diecast aluminum Glass 580 g Black Red Dovetail grooves Fastening on back	
Dimension (W x H x L) Housing material Lens cover material Net weight Housing color Type of fastening Operation and display	125 mm x 58 mm x 110 mm Metal , Diecast aluminum Glass 580 g Black Red Dovetail grooves Fastening on back Via optional mounting device	
Dimension (W x H x L) Housing material Lens cover material Net weight Housing color Type of fastening Operation and display Type of display	125 mm x 58 mm x 110 mm Metal , Diecast aluminum Glass 580 g Black Red Dovetail grooves Fastening on back Via optional mounting device LED	
Dimension (W x H x L) Housing material Lens cover material Net weight Housing color Type of fastening Operation and display Type of display Number of LEDs	125 mm x 58 mm x 110 mm Metal , Diecast aluminum Glass 580 g Black Red Dovetail grooves Fastening on back Via optional mounting device LED 2 Piece(s)	
Dimension (W x H x L) Housing material Lens cover material Net weight Housing color Type of fastening Operation and display Type of display	125 mm x 58 mm x 110 mm Metal , Diecast aluminum Glass 580 g Black Red Dovetail grooves Fastening on back Via optional mounting device LED	
Dimension (W x H x L) Housing material Lens cover material Net weight Housing color Type of fastening Operation and display Type of display Number of LEDs	125 mm x 58 mm x 110 mm Metal , Diecast aluminum Glass 580 g Black Red Dovetail grooves Fastening on back Via optional mounting device LED 2 Piece(s)	
Dimension (W x H x L) Housing material Lens cover material Net weight Housing color Type of fastening Operation and display Type of display Number of LEDs Type of configuration	125 mm x 58 mm x 110 mm Metal , Diecast aluminum Glass 580 g Black Red Dovetail grooves Fastening on back Via optional mounting device LED 2 Piece(s) Via web browser 0 40 °C	
Dimension (W x H x L) Housing material Lens cover material Net weight Housing color Type of fastening Operation and display Type of display Number of LEDs Type of configuration Environmental data Ambient temperature, operation Ambient temperature, storage	125 mm x 58 mm x 110 mm Metal , Diecast aluminum Glass 580 g Black Red Dovetail grooves Fastening on back Via optional mounting device LED 2 Piece(s) Via web browser 0 40 °C -20 70 °C	
Dimension (W x H x L) Housing material Lens cover material Net weight Housing color Type of fastening Operation and display Type of display Number of LEDs Type of configuration Environmental data Ambient temperature, operation	125 mm x 58 mm x 110 mm Metal , Diecast aluminum Glass 580 g Black Red Dovetail grooves Fastening on back Via optional mounting device LED 2 Piece(s) Via web browser 0 40 °C	
Dimension (W x H x L) Housing material Lens cover material Net weight Housing color Type of fastening Operation and display Type of display Number of LEDs Type of configuration Environmental data Ambient temperature, operation Ambient temperature, storage Relative humidity (non-condensing)	125 mm x 58 mm x 110 mm Metal , Diecast aluminum Glass 580 g Black Red Dovetail grooves Fastening on back Via optional mounting device LED 2 Piece(s) Via web browser 0 40 °C -20 70 °C	
Dimension (W x H x L) Housing material Lens cover material Net weight Housing color Type of fastening Operation and display Type of display Number of LEDs Type of configuration Environmental data Ambient temperature, operation Ambient temperature, storage Relative humidity (non-condensing) Certifications	125 mm x 58 mm x 110 mm Metal , Diecast aluminum Glass 580 g Black Red Dovetail grooves Fastening on back Via optional mounting device LED 2 Piece(s) Via web browser 0 40 °C -20 70 °C 0 90 %	
Dimension (W x H x L) Housing material Lens cover material Net weight Housing color Type of fastening	125 mm x 58 mm x 110 mm Metal , Diecast aluminum Glass 580 g Black Red Dovetail grooves Fastening on back Via optional mounting device LED 2 Piece(s) Via web browser 0 40 °C -20 70 °C 0 90 %	
Dimension (W x H x L) Housing material Lens cover material Net weight Housing color Type of fastening Operation and display Type of display Number of LEDs Type of configuration Environmental data Ambient temperature, operation Ambient temperature, storage Relative humidity (non-condensing) Certifications	125 mm x 58 mm x 110 mm Metal , Diecast aluminum Glass 580 g Black Red Dovetail grooves Fastening on back Via optional mounting device LED 2 Piece(s) Via web browser 0 40 °C -20 70 °C 0 90 %	

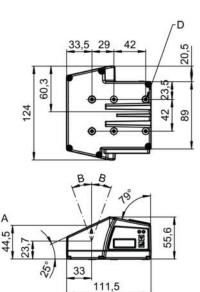
Leuze electronic GmbH + Co. KG, In der Braike 1, 73277 Owen Phone: +49 7021 573-0, Fax: +49 7021 573-199

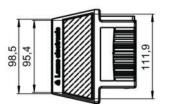
Part no.: 50120754 – BCL 358i OM 100 – Stationary bar code reader

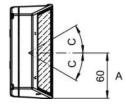
Test procedure for EMC in accordance with standard	EN 55022 EN 61000-4-2, -3, -4, -6
Test procedure for shock in accordance with standard	IEC 60068-2-27, test Ea
Test procedure for continuous shock in accordance with standard	IEC 60068-2-29, test Eb
Test procedure for vibration in accordance with standard	IEC 60068-2-6, test Fc
Classification	
Classification Customs tariff number	84719000
	84719000 27280102
Customs tariff number	
Customs tariff number eCl@ss 8.0	27280102

Dimensioned drawings

All dimensions in millimeters







A Optical axis

- B Swivel angle of the laser beam: \pm 20 $^{\circ}$
- C Deflection angle of the laser beam: ± 30 $^\circ$

D M4 thread (5 deep)

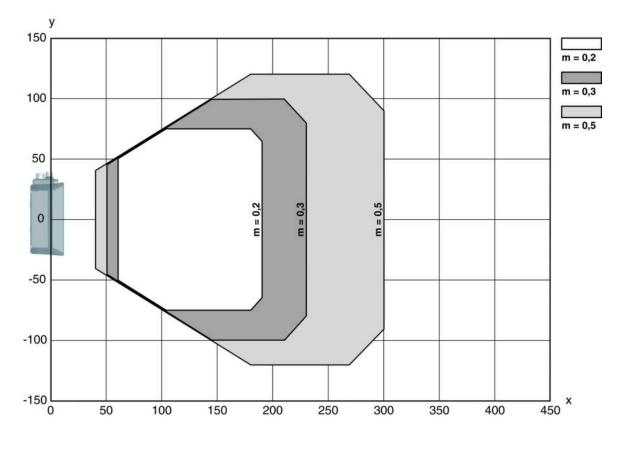
Part no.: 50120754 – BCL 358i OM 100 – Stationary bar code reader

Electrical connection

Connection 1	
Function	BUS IN Connection to device Data interface PWR / SW IN/OUT Service interface
Type of connection	Plug connector
No. of pins	32 -pin
Туре	Male

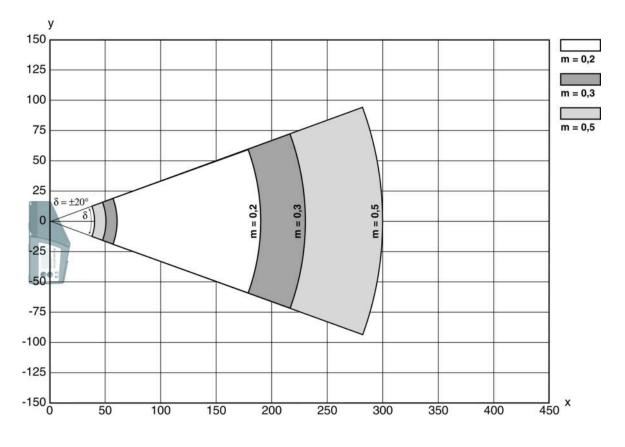
Diagrams

Reading field curve



x Reading field distance [mm] y Reading field width [mm]

Part no.: 50120754 – BCL 358i OM 100 – Stationary bar code reader



Lateral reading field curve

Operation and display

LEDs

LED		Display	Meaning
1	PWR	Green, flashing	Device ok, initialization phase
		Green, continuous light	Device OK
		Green, briefly off - on	Reading successful
		green, briefly off - briefly red - on	Reading not successful
		Orange, continuous light	Service mode
		Red, flashing	Device OK, warning set
		Red, continuous light	Error, device error
2	NET	Green, flashing	Initialization
		Green, continuous light	Bus operation ok
		Red, flashing	Communication error
		Red, continuous light	Bus error

Part number code

Part designation: BCL XXXX YYZ AAA BB CCCC

BCL	Operating principle: BCL: bar code reader
-----	----------------------------------------------

Part no.: 50120754 – BCL 358i OM 100 – Stationary bar code reader

XXXX	Series/interface (integrated fieldbus technology): 300i: RS 232 / RS 422 (stand-alone) 301i: RS 485 (multiNet slave) 304i: PROFIBUS DP 308i: EtherNet TCP/IP, UDP 348i: PROFINET RT 358i: EtherNet/IP
ΥY	Scanning principle: S: line scanner (single line) R1: line scanner (raster) O: oscillating-mirror scanner (oscillating mirror)
Z	Optics: N: High Density (close) M: Medium Density (medium distance) F: Low Density (remote) L: Long Range (very large distances) J: ink-jet (depending on the application)
AAA	Beam exit: 100: lateral 102: front
BB	Special equipment: D: with display H: with heating DH: optionally with display and heating P: plastic exit window
CCCC	Functions: F007: optimized process data structure

Note

A list with all available device types can be found on the Leuze website at www.leuze.com.

Notes

Observe intended use!

- · This product is not a safety sensor and is not intended as personnel protection.
- The product may only be put into operation by competent persons.
- Only use the product in accordance with its intended use.

WARNING! LASER RADIATION - CLASS 2 LASER PRODUCT

Do not stare into beam!

The device satisfies the requirements of IEC 60825-1:2007 (EN 60825-1:2007) safety regulations for a product of **laser class 2** as well as the U.S. 21 CFR 1040.10 regulations with deviations corresponding to "Laser Notice No. 50" from June 24, 2007.

- Never look directly into the laser beam or in the direction of reflected laser beams! If you look into the beam path over a longer time period, there is a risk of injury to the retina.
- · Do not point the laser beam of the device at persons!
- Interrupt the laser beam using a non-transparent, non-reflective object if the laser beam is accidentally directed towards a person.
- · When mounting and aligning the device, avoid reflections of the laser beam off reflective surfaces!
- CAUTION! Use of controls or adjustments or performance of procedures other than specified herein may result in hazardous light exposure.
- · Observe the applicable statutory and local laser protection regulations.
- The device must not be tampered with and must not be changed in any way. There are no user-serviceable parts inside the device. Repairs must only be performed by Leuze electronic GmbH + Co. KG.

Part no.: 50120754 - BCL 358i OM 100 - Stationary bar code reader

NOTE

Affix laser information and warning signs! Laser information and warning signs are affixed to the device. In addition, self-adhesive laser information and warning signs (stick-on labels) are supplied in several languages.

- Affix the laser information sheet to the device in the language appropriate for the place of use. When using the device in the US, use the stick-on label with the "Complies with 21 CFR 1040.10" note. .
- Affix the laser information and warning signs near the device if no signs are attached to the device (e.g. because the device is too small) or if the attached laser information and warning signs are concealed due to the installation position.
- Affix the laser information and warning signs so that they are legible without exposing the reader to the laser radiation of the device or other optical radiation.

Accessories

Connection technology - Connection cables

Part no.	Designation	Article	Description
50132079	KD U-M12-5A- V1-050	Connection cable	Connection 1: Connector, M12, Axial, Female, A-coded, 5 -pin Connection 2: Open end Shielded: No Cable length: 5,000 mm Sheathing material: PVC
50135074	KS ET-M12-4A- P7-050	Connection cable	Suitable for interface: Ethernet Connection 1: Connector, M12, Axial, Male, D-coded, 4 -pin Connection 2: Open end Shielded: Yes Cable length: 5,000 mm Sheathing material: PUR

Connection technology - Interconnection cables

	Part no.	Designation	Article	Description
	50117011	KB USB A - USB miniB	Service line	Suitable for interface: USB Connection 1: USB Connection 2: USB Shielded: Yes Cable length: 1,500 mm Sheathing material: PVC
	50137078	KSS ET-M12-4A- M12-4A-P7-050	Interconnection cable	Suitable for interface: Ethernet Connection 1: Connector, M12, Axial, Male, D-coded, 4 -pin Connection 2: Connector, M12, Axial, Male, D-coded, 4 -pin Shielded: Yes Cable length: 1,000 mm Sheathing material: PUR
	50135081	KSS ET-M12-4A- RJ45-A-P7-050	Interconnection cable	Suitable for interface: Ethernet Connection 1: Connector, M12, Axial, Male, D-coded, 4 -pin Connection 2: RJ45 Shielded: Yes Cable length: 5,000 mm Sheathing material: PUR

Part no.: 50120754 – BCL 358i OM 100 – Stationary bar code reader

Mounting technology - Mounting brackets

Pa	Part no.	Designation	Article	Description
501	121433	BT 300 W	0	Contains: 4x M4 x 10 screw, 4x position washers, 4x lock washers Design of mounting device: Angle, L-shape Fastening, at system: Through-hole mounting Mounting bracket, at device: Screw type Type of mounting device: Adjustable Material: Metal

Mounting technology - Rod mounts

	Part no.	Designation	Article	Description
T	50121435	BT 56 - 1	Mounting device	Functions: Static applications Design of mounting device: Mounting system Fastening, at system: For 12 mm rod, For 14 mm rod, For 16 mm rod Mounting bracket, at device: Clampable Material: Metal Tightening torque of the clamping jaws: 8 N·m

Mounting technology - Other

Part no.	Designation	Article	Description
50124941	BTU 0300M-W	Mounting device	Fastening, at system: Through-hole mounting Mounting bracket, at device: Clampable, Groove mounting, Suited for M4 screws Material: Metal

Reflective tapes for standard applications

Part no.	Designation	Article	Description
50106119	REF 4-A-100x100	Reflective tape	Design: Rectangular Reflective surface: 100 mm x 100 mm Material: Plastic Chemical designation of the material: PMMA Fastening: Self-adhesive

Services

	Part no.	Designation	Article	Description
D-	S981020	CS30-E-212	Hourly rate for "Configuration"	Details: Compilation of the application data, selection and suggestion of suitable sensor system, drawing prepared as assembly sketch. Conditions: Completed questionnaire or project specifications with a description of the application have been provided. Restrictions: Travel and accommodation charged separately and according to expenditure.

Part no.: 50120754 – BCL 358i OM 100 – Stationary bar code reader

Part no.	Designation	Article	Description
S981014	CS30-S-110	Start-up support	Details: Performed at location of customer's choosing, duration: max. 10 hours. Conditions: Devices and connection cables are already mounted, price not including travel costs and, if applicable, accommodation expenses. Restrictions: No mechanical (mounting) and electrical (wiring) work performed, no changes (attachments, wiring, programming) to third-party components in the nearby environment.
S981019	CS30-T-110	Product training	Details: Location and content to be agreed upon, duration: max. 10 hours. Conditions: Price not including travel costs and, if applicable, accommodation expenses. Restrictions: Travel costs and accommodation expenses charged separately and according to expenditure.
S981021	CS30-V-212	Hourly rate for "Bar code qualification"	Details: REA evaluation with creation of a test report, evaluation of the code quality. Conditions: Original bar codes to be provided by the client.

Note

A list with all available accessories can be found on the Leuze electronic website in the Download tab of the article detailed page.