## SMART SENSOR BUSINESS

## Leuze electronic

the sensor people





Part no.: 50118780 CML730i-R10-1120.A/L-M12 Light curtain receiver



Figure can vary

# Contents

- Technical data
- Dimensioned drawings
- · Electrical connection
- · Operation and display
- Suitable transmitters
- Part number code
- Notes
- Accessories

## Part no.: 50118780 – CML730i-R10-1120.A/L-M12 – Light curtain receiver

#### **Technical data**

Basic data					
Series	730				
Operating principle	Throughbeam principle				
Device type	Receiver				
Contains	2x BT-NC sliding block				
Application	Detection of transparent objects Object measurement				
Optical data					
Operating range	Guaranteed operating range				
Operating range	0.3 9.5 m				
Operating range, transparent media	0.3 3.5 m				
Operating range limit	Typical operating range				
Operating range limit	0.2 12 m				
Measurement field length	1,120 mm				
Number of beams	112 Piece(s)				
Beam spacing	10 mm				
Measurement data					
Minimum object diameter	20 mm				
Electrical data					
Protective circuit	Polarity reversal protection Short circuit protected Transient protection				
Performance data					
Supply voltage U <sub>B</sub>	18 30 V , DC				
Residual ripple	0 15 % , From U <sub>B</sub>				
Open-circuit current	0 270 mA , The specified values refer to the entire package con- sisting of transmitter and receiver.				
Inputs/outputs selectable					
Output current, max.	100 mA				
Input resistance	6,000 Ω				
Number of inputs/outputs selectable	4 Piece(s)				
Туре	Inputs/outputs selectable				
Voltage type, outputs	DC				
Switching voltage, outputs	Тур. U <sub>B</sub> / 0 V				
Voltage type, inputs	DC				
Switching voltage, inputs	high: ≥6V				
	low: ≤4V				
Input/output 1					
Activation/disable delay	0 1 ms				
Timing					
Readiness delay	450 ms				
Cycle time	1.27 ms				
Response time per beam	10 µs				

Interface

## Part no.: 50118780 – CML730i-R10-1120.A/L-M12 – Light curtain receiver

Туре	IO-Link		
IO-Link			
COM mode	COM2		
Specification	V1.0.1 V1.1		
Min. cycle time	COM2 = 2.3 ms		
Service interface			
Туре	IO-Link		
IO-Link			
Function	Configuration via software Service		
Connection			
Number of connections	2 Piece(s)		
Plug outlet	Axial		
Connection 1			
Function	Configuration interface Signal IN Signal OUT Voltage supply		
Type of connection	Connector		
Thread size	M12		
Туре	Male		
Material	Metal		
No. of pins	8 -pin		
Encoding	A-coded		
Connection 2			
Function	Connection to transmitter		
Type of connection	Connector		
Thread size	M12		
Туре	Female		
Material	Metal		
No. of pins	5 -pin		
Encoding	A-coded		
Mechanical data			
Design	Cubic		
Dimension (W x H x L)	29 mm x 35.4 mm x 1,195 mm		
Housing material	Metal, Aluminum		
Lens cover material	Plastic		
Net weight	1,300 g		
Housing color	Silver		
Type of fastening	Groove mounting Via optional mounting device		
Operation and display			
Type of display	LED OLED display		
Number of LEDs	2 Piece(s)		
Type of configuration	Software Teach-in		

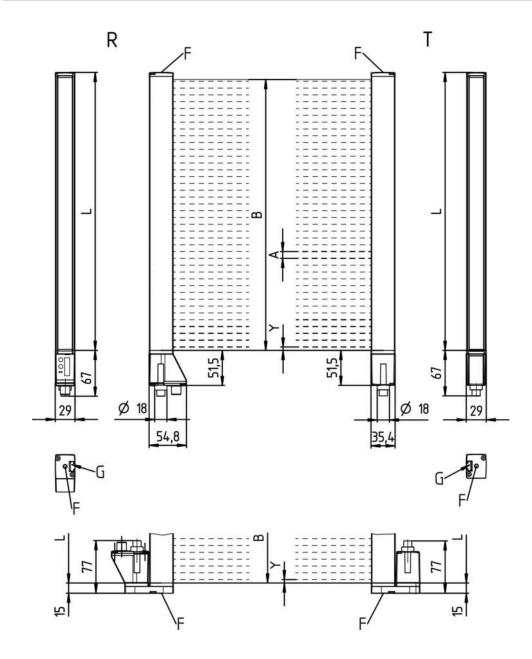
## Part no.: 50118780 – CML730i-R10-1120.A/L-M12 – Light curtain receiver

Operational controls	Membrane keyboard			
Environmental data				
Ambient temperature, operation	-30 60 °C			
Ambient temperature, storage	-40 70 °C			
Certifications				
Degree of protection	IP 65			
Protection class	III			
Certifications	c CSA US			
Standards applied	IEC 60947-5-2			
Classification				
Customs tariff number	90314990			
eCl@ss 8.0	27270910			
eCl@ss 9.0	27270910			
ETIM 5.0	EC002549			
ETIM 6.0	EC002549	EC002549		

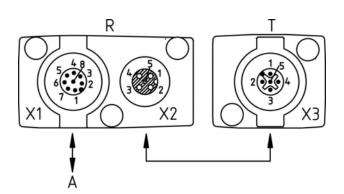
#### **Dimensioned drawings**

All dimensions in millimeters

Part no.: 50118780 – CML730i-R10-1120.A/L-M12 – Light curtain receiver



- A Beam spacing 10 mm B Measurement field length 1120 mm
- F M6 thread
- G Fastening groove
- L Profile length 1128 mm
- T Transmitter
- R Receiver
- Y 5 mm



Leuze electronic GmbH + Co. KG, In der Braike 1, 73277 Owen Phone: +49 7021 573-0, Fax: +49 7021 573-199

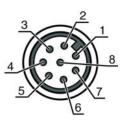
### Part no.: 50118780 – CML730i-R10-1120.A/L-M12 – Light curtain receiver

A PWR / SW IN/OUT

### **Electrical connection**

Connection 1		
Function	Configuration interface Signal IN Signal OUT Voltage supply	
Type of connection	Connector	
Thread size	M12	
Туре	Male	
Material	Metal	
No. of pins	8 -pin	
Encoding	A-coded	

Pin	Pin assignment
1	V+
2	101
3	GND
4	IO-Link
5	102
6	103
7	IO4
8	GND



Connection 2	
Function	Connection to transmitter
Type of connection	Connector
Thread size	M12
Туре	Female
Material	Metal
No. of pins	5 -pin
Encoding	A-coded

Pin	Pin assignment
1	FE/SHIELD
2	V+
3	GND
4	RS 485 Tx+
5	RS 485 Tx-



## Part no.: 50118780 - CML730i-R10-1120.A/L-M12 - Light curtain receiver

#### **Operation and display**

#### LEDs

LED	Display	Meaning
1	Green, continuous light	Operational readiness
	Green, flashing	Teach / error
		Measurement frequency display
2	Yellow, continuous light	Light path free, with function reserve
	Yellow, flashing	No function reserve
	Off	Object detected

#### Suitable transmitters

Part no.	Designation	Article	Description
	CML730i- T10-1120.A-M12	Light curtain transmitter	Operating range: 0.3 9.5 m Connection: Connector, M12, Axial, 5 -pin

#### Part number code

#### Part designation: CML7XXi-YZZ-AAAA.BCCCDDD-EEEFFF

CML	Operating principle: Measuring light curtain			
7XXi	Series: 720i: 720i series 730i: 730i series			
Y	Device type: T: transmitter R: receiver			
ZZ	Beam spacing: 05: 5 mm 10: 10 mm 20: 20 mm 40: 40 mm			
AAAA	Measurement field length [mm], dependent on beam spacing			
В	Equipment: A: connector outlet, axial R: rear connector outlet			
CCC	Interface: L: IO-Link /CN: CANopen /PB: PROFIBUS /PN: PROFINET /CV: Analog current and voltage output /D3: RS 485 Modbus			
DDD	Special equipment: -PS: Power Setting			
EEE	Electrical connection: M12: M12 connector			
FFF	-EX: Explosion protection:			

#### Note

A list with all available device types can be found on the Leuze electronic website at www.leuze.com.

### Part no.: 50118780 – CML730i-R10-1120.A/L-M12 – Light curtain receiver

#### Notes

Observe intended use!

- This product is not a safety sensor and is not intended as personnel protection.
- The product may only be put into operation by competent persons.
- Only use the product in accordance with its intended use.

#### For UL applications:

• For UL applications, use is only permitted in Class 2 circuits in accordance with the NEC (National Electric Code).

 These proximity switches shall be used with UL Listed Cable assemblies rated 30V, 0.5A min, in the field installation, or equivalent (categories: CYJV/CYJV7 or PVVA/PVVA7)

### Accessories

### Connection technology - Connection cables

	Part no.	Designation	Article	Description
50		KD S-M12-8A- P1-050		Connection 1: Connector, M12, Axial, Female, A-coded, 8 -pin Connection 2: Open end Shielded: Yes Cable length: 5,000 mm Sheathing material: PUR

### Connection technology - Interconnection cables

Part no.	Designation	Article	Description
50129781	KDS DN-M12-5A- M12-5A-P3-050	Interconnection cable	Suitable for interface: IO-Link, DeviceNet, CANopen Connection 1: Connector, M12, Axial, Female, A-coded, 5 -pin Connection 2: Connector, M12, Axial, Male, A-coded, 5 -pin Shielded: Yes Cable length: 5,000 mm Sheathing material: PUR

### Mounting technology - Mounting brackets

Part no.	Designation	Article	Description
50142900	BT 700M.5-2SET	Mounting device set	Contains: 2x mounting brackets, 1 teach template, 4 M6 x 10 screws Design of mounting device: Bracket mounting Fastening, at system: Through-hole mounting, T slotted hole Mounting bracket, at device: Screw type, Sliding block Type of mounting device: Rigid Material: Steel

## Part no.: 50118780 – CML730i-R10-1120.A/L-M12 – Light curtain receiver

## Mounting technology - Swivel mounts

	Part no.	Designation	Article	Description
ęł.	429046	BT-2R1	set	Contains: 2x BT-R swivel mount, 1 cylinder for mounting on the light curtain Fastening, at system: Through-hole mounting Mounting bracket, at device: Clampable Type of mounting device: Turning, 360° Material: Metal, Plastic

Part no.	Designation	Article	Description
50121098	SET MD12-US2-IL1.1 + Zub.		Interface: USB Connections: 2 Piece(s) Degree of protection: IP 20

#### Services

Part no.	Designation	Article	Description
S981001	CS10-S-110	Start-up support	Details: Performed at location of customer's choosing, duration: max. 10 hours. Conditions: Devices and connection cables are already mounted, price not including travel costs and, if applicable, accommodation expenses. Restrictions: No mechanical (mounting) and electrical (wiring) work performed, no changes (attachments, wiring, programming) to third-party components in the nearby environment.
S981005	CS10-T-110	Product training	Details: Location and content to be agreed upon, duration: max. 10 hours. Conditions: Price not including travel costs and, if applicable, accommodation expenses. Restrictions: Travel costs and accommodation expenses charged separately and according to expenditure.

#### Note

A list with all available accessories can be found on the Leuze electronic website in the Download tab of the article detailed page.