
SIEMENS

Data sheet

3RA2426-8XF32-2BB4

STAR-DELTA COMB. AC3, 22KW/400V DC24V, 3-POLE SZ S0, SPRING-LOADED TERMINAL ELECTR. AND MECH. INTERLOCK 3NO+3NC INTEGR.



product brand name	SIRIUS
Product designation	star-delta (wye-delta) contactor assembly 3RA24
Manufacturer article number	
 1 of the supplied contactor 	<u>3RT2027-2BB40</u>
 2 of the supplied contactor 	<u>3RT2027-2BB40</u>
 3 of the supplied contactor 	<u>3RT2026-2BB40</u>
 of the supplied RS assembly kit 	3RA2923-2BB2
 of the supplied function module for wye-delta circuits 	<u>3RA2816-0EW20</u>

	technical	
laenerai		
Contortai	loonnou	autu.

V	690			
_	3			
_	9.8g / 5 ms and 5.9g / 10 ms			
kV	6			
_				
	10 000 000			
	10 000 000			
_				
	IP20			
	Q			
Main circuit:				
	3			

Number of NC contacts for main contacts	-	0
Number of NO contacts for main contacts		3
Operating voltage		
 at AC-3 Rated value maximum 	V	690
Operating current		
● at AC-1		
— at 400 V at ambient temperature 40 °C	А	50
Rated value		
— at 400 V at ambient temperature 60 °C	А	42
Rated value		
• at AC-2 at 400 V Rated value	А	40
• at AC-3		
— at 400 V Rated value	А	50
Operating power		
• at AC-2 at 400 V Rated value	kW	18.5
 at AC-4 at 400 V Rated value 	kW	4.4
Operating power	-	
● at AC-3		
— at 400 V Rated value	kW	22
— at 500 V Rated value	kW	19
— at 690 V Rated value	kW	19
Operating frequency		
• at AC-3 maximum	1/h	1 000
No-load switching frequency	1/h	1 500
Control circuit/ Control:		
Type of voltage of the control supply voltage		DC
Control supply voltage 1		
 for DC Rated value 	V	24
Operating range factor control supply voltage rated		0.8 1.1
value of the magnet coil for DC		
Closing power of the magnet coil for DC	W	5.9
Holding power of the magnet coil for DC	W	5.9
Auxiliary circuit:		
Number of NC contacts		
 for auxiliary contacts 		
— instantaneous contact		3
— lagging switching		0
Number of NO contacts		
 for auxiliary contacts 		
— instantaneous contact		3
		0
 — leading contact 		0

	-	
Operating current of the auxiliary contacts at AC-12 maximum	A	10
Operating current of the auxiliary contacts at AC-15		
• at 230 V	А	6
• at 400 V	А	3
Operating current of the auxiliary contacts at DC-13		
• at 24 V	А	10
● at 60 V	А	2
● at 110 V	А	1
• at 220 V	А	0.3
Contact reliability of the auxiliary contacts	-	< 1 error per 100 million operating cycles
JL/CSA ratings:		
Contact rating of the auxiliary contacts acc. to UL		A600 / Q600
Short-circuit:		
Design of the fuse link		
 for short-circuit protection of the main circuit 		
— with type of assignment 1 required		gL/gG LV HRC 3NA, DIAZED 5SB, NEOZED 5SE: 100 A
— with type of assignment 2 required		gL/gG LV HRC 3NA, DIAZED 5SB, NEOZED 5SE: 35 A
 for short-circuit protection of the auxiliary switch 		fuse gL/gG: 10 A
required		
nstallation/ mounting/ dimensions:		
mounting position		+/-180° rotation possible on vertical mounting
		surface; can be tilted forward and backward by +/- 22.5° on vertical mounting surface
Mounting type		screw and snap-on mounting onto 35 mm standard mounting rail
Height	mm	114
Width	mm	135
Depth	mm	181
Required spacing	_	
 with side-by-side mounting 		
— forwards	mm	6
— forwards — Backwards	mm mm	6 0
— Backwards	mm	0
— Backwards — upwards	mm mm	0 6
— Backwards — upwards — downwards	mm mm mm	0 6 6
 Backwards upwards downwards at the side 	mm mm mm	0 6 6
 Backwards upwards downwards at the side for grounded parts 	mm mm mm	0 6 6

— at the side	mm	6
— downwards	mm	6
 for live parts 		
— forwards	mm	6
— Backwards	mm	0
— upwards	mm	6
— downwards	mm	6
— at the side	mm	6
Connections/ Terminals:	_	
Type of electrical connection		
for main current circuit		spring-loaded terminals
 for auxiliary and control current circuit 		spring-loaded terminals
Type of connectable conductor cross-section	_	
for main contacts		
— single or multi-stranded		2x (1 10 mm²)
— finely stranded with core end processing		2x (1 6 mm ²)
— finely stranded without core end		2x (1 6 mm ²)
processing		
 for AWG conductors for main contacts 		1x (18 8)
 for auxiliary contacts 		
— single or multi-stranded		2x (0,5 2,5 mm²)
 finely stranded with core end processing 		2x (0.5 1.5 mm²)
 finely stranded without core end processing 		2x (0.5 1.5 mm²)
 for AWG conductors for auxiliary contacts 		2x (20 14)
	_	
Safety related data: B10 value with high demand rate acc. to SN 31920		1 000 000
Proportion of dangerous failures		
with low demand rate acc. to SN 31920	%	40
 with high demand rate acc. to SN 31920 	%	75
Failure rate [FIT] with low demand rate acc. to SN	FIT	100
31920	T I I	100
T1 value for proof test interval or service life acc. to IEC 61508	У	20
Protection against electrical shock		finger-safe
Mechanical data:		
Size of contactor		S0
Communication/ Protocol: Product function Bus communication		No
		No
Protocol is supported		No
AS-interface protocol		

Product function Control circuit interface with IO link		No
Ambient conditions:		
Installation altitude at height above sea level maximum	m	2 000
Ambient temperature	_	
 during operation 	°C	-25 +60
 during storage 	°C	-55 +80
Certificates/ approvals:		

General Product Approval	Declaration of Conformity	Test Certificates	Shipping Approval		
EHC	EG-Konf.	Special Test Certificate	ABS	BUREAU VERITAS	
Shipping Appr	oval				other
GL	Lloyd's Register	PRS	RINA	RMRS	Environmental Confirmations

other

other

Further information

Information- and Downloadcenter (Catalogs, Brochures,...) http://www.siemens.com/industrial-controls/catalogs

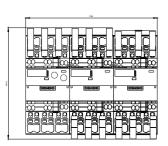
Industry Mall (Online ordering system) http://www.siemens.com/industrymall

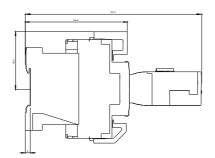
Cax online generator

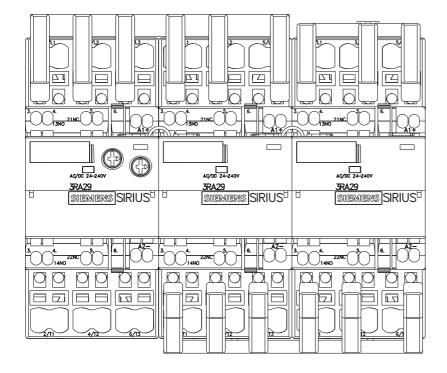
http://support.automation.siemens.com/WW/CAXorder/default.aspx?lang=en&mlfb=3RA24268XF322BB4

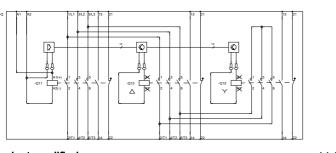
Service&Support (Manuals, Certificates, Characteristics, FAQs,...) http://support.automation.siemens.com/WW/view/en/3RA24268XF322BB4/all

Image database (product images, 2D dimension drawings, 3D models, device circuit diagrams, EPLAN macros, ...) http://www.automation.siemens.com/bilddb/cax_de.aspx?mlfb=3RA24268XF322BB4&lang=en









SITAR-DEETGACCIME/18.5KW/400V

STERNOR DEEKS KOMSKW/400V

last modified:

11.03.2015