## **SIEMENS**

## Data sheet

## 3VA1150-5EE42-0AA0



CIRCUIT BREAKER 3VA1 IEC FRAME 160 BREAKING CAPACITY CLASS M ICU=55KA @ 415 V 4-POLE, LINE PROTECTION TM220, ATFM, IN=50A OVERLOAD PROTECTION IR=35A ...50A SHORT CIRCUIT PROTECTION II=10 X IN NEUTRAL UNPROTECTED BUSBAR CONNECTION

Figure similar

Model		
product brand name		SENTRON
Product designation		Molded case circuit breaker
Design of the product		Line protection
Product variations		General Applications
Ground fault monitoring version		Without
Design of the auxiliary release		Without auxiliary release
Design of the auxiliary switch		Without
Design of the operating mechanism		toggle handle
Type of the driving mechanism / motor drive		No
Design of the overcurrent release		TM220
General technical data		
Number of poles		4
Trip class / of the L-trip / with I2t characteristic / initial value		1
Trip class / of the L-trip / with I2t characteristic / Full- scale value		1
Electrical endurance (switching cycles)		
• at AC-1 / at 380/415 V / at 50/60 Hz		8 000
circuit-breaker / Design		3VA
Mechanical service life (switching cycles) / typical		15 000
Voltage		
Insulation voltage / Rated value	V	800
Protection class		

Protection class IP	_	IP40
Protection class IP / on the front	_	IP40
Protective function of the overcurrent release	_	LI
		-
Switching capacity	_	
Switching capacity class of the circuit breaker		М
Dissipation		
Active power loss		
• maximum	W	14.6
Electricity		
Continuous current / Rated value / maximum	А	160
Continuous current / Rated value	А	50
Adjustable response value current	_	
<ul> <li>of the current-dependent overload release / Full-scale value</li> </ul>	A	1
<ul> <li>of the instantaneous short-circuit release / initial value</li> </ul>	A	10
Main circuit		
Operating voltage		
• with AC / at 50/60 Hz / Rated value	V	690
<ul> <li>for DC / Rated value</li> </ul>	V	600
Operating current	_	
• at 40 °C / Rated value	А	50
• at 50 °C / Rated value	А	50
• at 55 °C / Rated value	А	49
• at 60 °C / Rated value	А	48
• at 65 °C / Rated value	А	46
• at 70 °C / Rated value	А	45
Auxiliary circuit		
Number of CO contacts / for auxiliary contacts		0
Suitability		
Suitability for use		system protection
Adjustable parameters		
Adjustable response value current		
• of I-trip / Full-scale value	А	10
<ul> <li>for N-conductor protection / initial value</li> </ul>	А	0
<ul> <li>for N-conductor protection / Full-scale value</li> </ul>	А	0
Adjustable response value current / of the current- dependent overload release / initial value	A	0.7
Product details		
Product component		

• Trip indicator		No
• display		No
Voltage trigger		No
<ul> <li>undervoltage release</li> </ul>		No
<ul> <li>undervoltage release with leading contact</li> </ul>		No
Product property	-	
<ul> <li>for neutral conductors / upgradeable/retrofittable / Short-circuit and overload proof</li> </ul>		No
Product expansion / optional / motor drive	-	Yes
Product function		
Product function		
<ul> <li>Intrinsic device protection</li> </ul>		Yes
<ul> <li>communication function</li> </ul>		No
<ul> <li>Phase failure detection</li> </ul>		No
<ul> <li>other measurement function</li> </ul>		No
Accessories		
Manufacturer article number / of the supplied basic		3VA1150-5EE42-0AA0
switch		
Short circuit		
Operational short-circuit current breaking capacity (Ics)		
• at 240 V / Rated value	kA	85
• at 415 V / Rated value	kA	55
• at 440 V / Rated value	kA	30
• at 500 V / Rated value	kA	15
• at 690 V / Rated value	kA	5
Maximum short-circuit current breaking capacity (Icu)	-	
• at 240 V / Rated value	kA	85
• at 415 V / Rated value	kA	55
• at 440 V / Rated value	kA	30
• at 500 V / Rated value	kA	20
• at 690 V / Rated value	kA	10
Short-circuit current making capacity (Icm)	-	
• at 240 V / Rated value	kA	187
• at 415 V / Rated value	kA	121
• at 690 V / Rated value	kA	17
Connections		
Arrangement of electrical connectors / for main current circuit		Front terminal
Type of connectable conductor grace costion		

Type of connectable conductor cross-section

	<u>ther</u>	EG-Konf.	
General Product Approval EMC		Declaration of Conformity	Shipping Approval
• acc. to DIN EN 81346-2		Q	
• acc. to DIN EN 61346-2		Q	
quipment marking			
ertificates			
<ul> <li>during storage / maximum</li> </ul>	°C	80	
<ul> <li>during storage / minimum</li> </ul>	°C	-40	
<ul> <li>during operation / maximum</li> </ul>	°C	70	
<ul> <li>during operation / minimum</li> </ul>	°C	-25	
mbient temperature			
vironmental conditions			
Nounting type		fixed mount	ing
Depth	mm	70	
Vidth	mm	101.6	
leight	mm	130	
echanical Design			
ype of electrical connection / for main current circ	uit	Lug termina	l
<ul> <li>for flat-bar terminal connection / maximum</li> </ul>		17 x 6.5	

-urther	information	
ununun	mornation	

Information- and Downloadcenter (Catalogs, Brochures,...) http://www.siemens.com/lowvoltage/catalogs

Industry Mall (Online ordering system)

https://eb.automation.siemens.com/mall/en/WW/Catalog/Product/3VA11505EE420AA0

Service&Support (Manuals, Certificates, Characteristics, FAQs,...) http://support.automation.siemens.com/WW/view/en/3VA11505EE420AA0/all

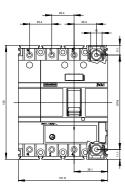
Image database (product images, 2D dimension drawings, 3D models, device circuit diagrams, ...) http://www.automation.siemens.com/bilddb/cax\_en.aspx?mlfb=3VA11505EE420AA0

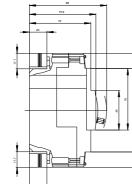
CAx-Online-Generator

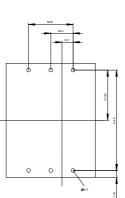
http://www.siemens.com/cax

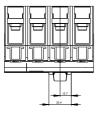
## **Tender specifications**

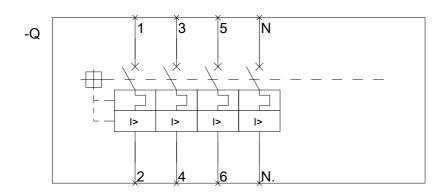
http://ausschreibungstexte.siemens.com/tiplv











last modified:

11.03.2015