#### **Technical Data Sheet**

## Full Color Chip LED (Chip LED with Right Angle Lens)

#### 12-23C/R6GHBHC-A01/2C

#### **Features**

- Package in 8mm tape on 7" diameter reel.
- Compatible with automatic placement equipment.
- Compatible with infrared and vapor phase reflow solder process.
- Multi-color type.
- Pb-free.
- The product itself will remain within RoHS compliant version.

#### **Descriptions**

- The 12-23C SMD LED is much smaller than lead frame type components, thus enable smaller board size, higher packing density, reduced storage space and finally smaller equipment to be obtained.
- Besides, lightweight makes them ideal for miniature applications. etc.

#### **Applications**

- Backlighting in dashboard and switch.
- Telecommunication: indicator and backlighting in telephone and fax.
- Flat backlight for LCD, switch and symbol.
- General use.

#### **Device Selection Guide**

Cł	nip	F ** 10.1	Resin Color	
Туре	Material	Emitted Color		
R6	AlGaInP	Brilliant Red		
GH	InGaN	Brilliant Green	Water Clear	
ВН	InGaN	Blue		

Everlight Electronics Co., Ltd. http://www.everlight.com Page: 1 of 12 Rev. 2 Device No.: DSE-123-009 Prepared date:09-Jul-2008 Prepared by :Yuan Shaoxiang

**Expired Period: Forever** 

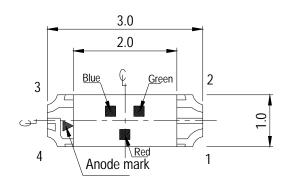
Release Date: 2008-09-20 00:15:54.0

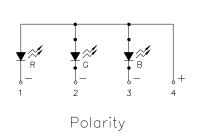


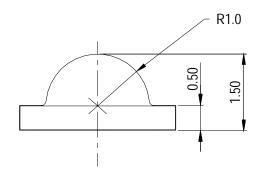
: 2 LifecyclePhase:正式發行



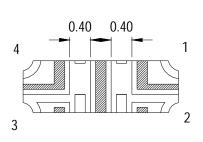
### **Package Outline Dimensions**

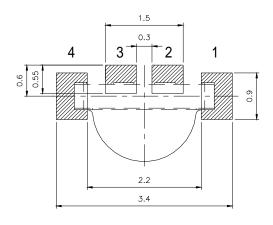






For reflow soldering (propose)





**Note:** The tolerances unless mentioned is  $\pm 0.1$ mm, Unit = mm

Everlight Electronics Co., Ltd.

Device No.: DSE-123-009

vice No. : DSE-123-: 2

LifecyclePhase:正式發行

**Revision** 

2-123-009 Prepared date:09-Jul-2008

http://www.everlight.com

Prepared by :Yuan Shaoxiang Release Date:2008-09-20 00:15:54.0

Page: 2 of 12

Rev. 2

**Expired Period: Forever** 



## **Absolute Maximum Ratings (Ta=25**

Parameter	Symbol	Rating	Unit	
Reverse Voltage	$V_R$	5	V	
		R6:25		
Forward Current	IF	GH:25	mA	
		BH:25		
Deals Comment		R6:60		
Peak Forward Current	IFP	GH:100	mA	
(Duty 1/10 @1KHz)		BH:100		
		R6:60		
Power Dissipation	Pd	GH:95	mW	
		BH:95		
	ESD	R6:2000	- 1	
Electrostatic Discharge (HBM)		GH:150	V	
		BH:150		
Operating Temperature	Topr	<b>-</b> 40 ∼ +85	N. A.	
Storage Temperature	Tstg	-40 ~ +90		
Caldadia Tamana	T1	Reflow Soldering : 260	for 10 sec.	
Soldering Temperature	Tsol	Hand Soldering: 350	for 3 sec.	

Everlight Electronics Co., Ltd. http://www.everlight.com Rev. 2 Page: 3 of 12

Device No.: DSE-123-009 Prepared date:09-Jul-2008 Prepared by: Yuan Shaoxiang

Release Date: 2008-09-20 00:15:54.0

LifecyclePhase:正式發行 Expired Period: Forever

Revision

: 2



#### **Electro-Optical Characteristics (Ta=25)**

Parameter	Syn	nbol	Min.	Typ.	Max.	Unit	Condition	
		R6	63	90				
Luminous Intensity	Iv	GH	125	180		mcd		
		ВН	32	50				
Viewing Angle	2	1/2		100		deg		
		R6		632		nm		
Peak Wavelength	p	GH		518				
		ВН		468				
Dominant Wavelength		R6		624				
	d	GH		525		nm	IF=20mA	
		ВН		470			1	
		R6		20	7	TT	Mu	
Spectrum Radiation Bandwidth		GH		35		nm		
		ВН		25		A A		
Forward Voltage		R6	1.7	2.0	2.4			
	VF	GH	2.7	3.3	3.7	V		
		ВН	2.7	3.3	3.7			
		R6			10			
Reverse Current	IR	GH			50	μΑ	$V_R=5V$	
		ВН			50			

#### **Notes:**

1.Tolerance of Luminous Intensity ±11%

Everlight Electronics Co., Ltd. http://www.everlight.com Rev. 2 Page: 4 of 12 Device No.: DSE-123-009 Prepared date:09-Jul-2008 Prepared by:Yuan Shaoxiang

LifecyclePhase:正式發行

: 2

Revision

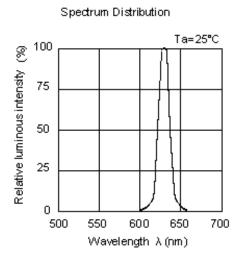
**Expired Period: Forever** 

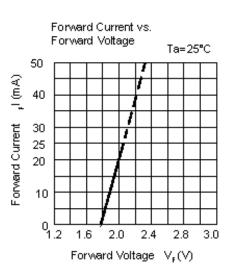
Release Date: 2008-09-20 00:15:54.0

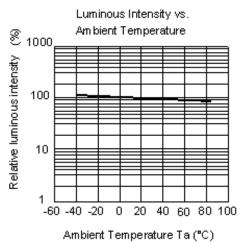


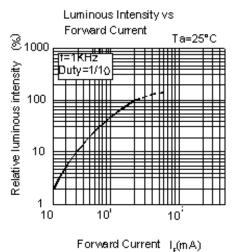
#### 12-23C/R6GHBHC-A01/2C

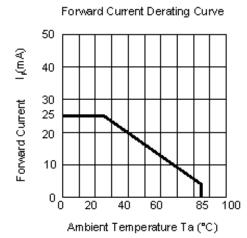
### **Typical Electro-Optical Characteristics Curves R6**

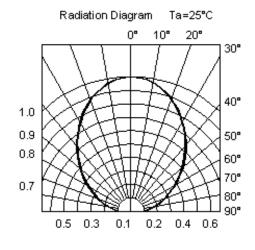












Everlight Electronics Co., Ltd.

Device No.: DSE-123-009

**Revision** : 2

Rev. 2

Page: 5 of 12

http://www.everlight.com Prepared date:09-Jul-2008

Prepared by : Yuan Shaoxiang

Release Date: 2008-09-20 00:15:54.0

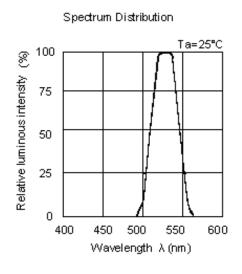
**Expired Period: Forever** 

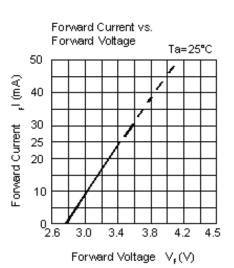
LifecyclePhase:正式發行

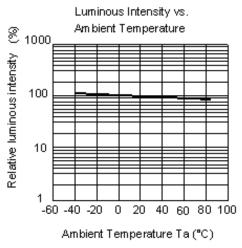


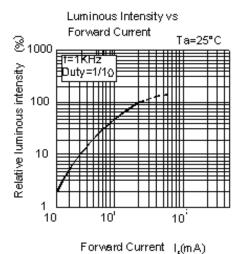
#### 12-23C/R6GHBHC-A01/2C

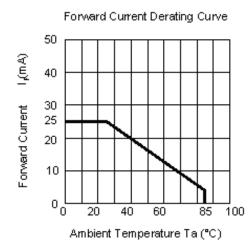
### **Typical Electro-Optical Characteristics Curves** GH

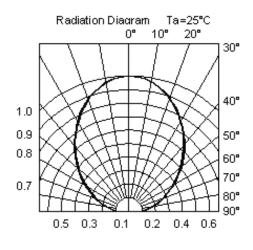












Everlight Electronics Co., Ltd.

Device No.: DSE-123-009

http://www.everlight.com

Rev. 2

Page: 6 of 12

Prepared date:09-Jul-2008

Prepared by : Yuan Shaoxiang Release Date: 2008-09-20 00:15:54.0

**Expired Period: Forever** 

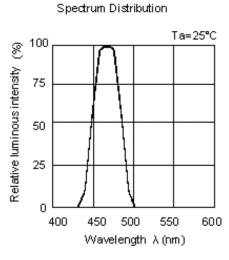
LifecyclePhase:正式發行

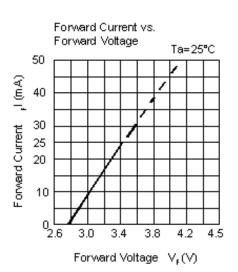
: 2

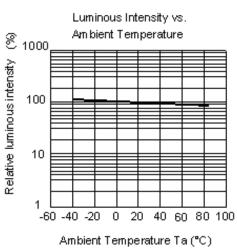


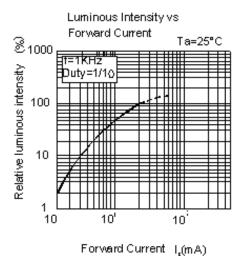
#### 12-23C/R6GHBHC-A01/2C

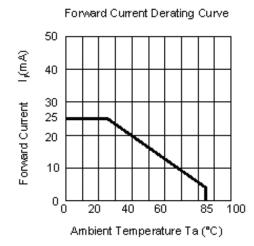
### **Typical Electro-Optical Characteristics Curves** BH

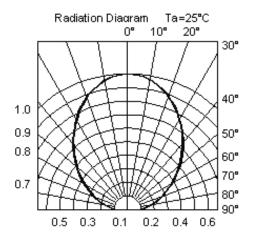












Everlight Electronics Co., Ltd.

Device No.: DSE-123-009

http://www.everlight.com Prepared date:09-Jul-2008

Rev. 2

Page: 7 of 12

Prepared by : Yuan Shaoxiang Release Date: 2008-09-20 00:15:54.0

**Expired Period: Forever** 

LifecyclePhase:正式發行

: 2

#### Label explanation

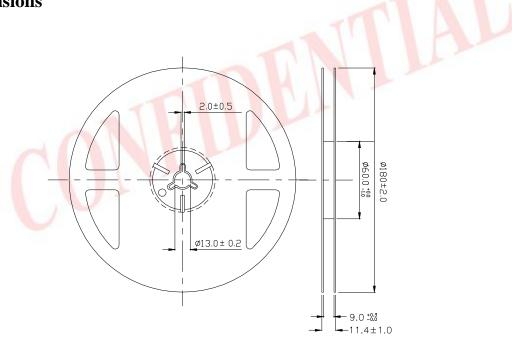
**CAT: Luminous Intensity Rank** 

**HUE: Dom. Wavelength Rank** 

**REF: Forward Voltage Rank** 



#### **Reel Dimensions**



**Note:** The tolerances unless mentioned is  $\pm 0.1$ mm, Unit = mm

Everlight Electronics Co., Ltd.

Device No.: DSE-123-009

http://www.everlight.com Prepared date:09-Jul-2008

Prepared by :Yuan Shaoxiang Release Date: 2008-09-20 00:15:54.0

Page: 8 of 12

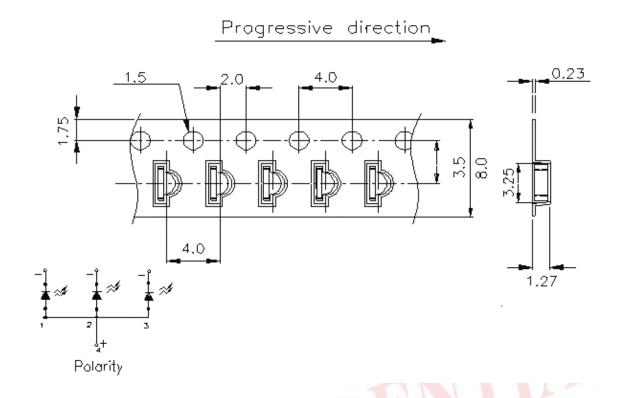
Rev. 2

LifecyclePhase:正式發行 **Expired Period: Forever** 

: 2

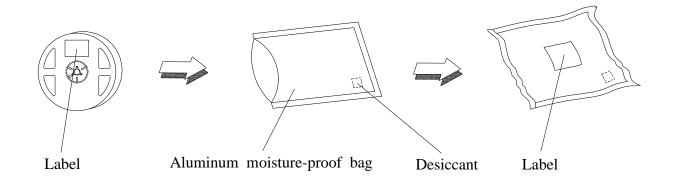


#### Carrier Tape Dimensions: Loaded quantity 2000 PCS per reel



**Note:** The tolerances unless mentioned is  $\pm 0.1$ mm, Unit = mm

## **Moisture Resistant Packaging**



http://www.everlight.com

Everlight Electronics Co., Ltd.

SE 123 000 Prepared data:00 Jul 2

Prepared date:09-Jul-2008 Prepared by :Yuan Shaoxiang Release Date:2008-09-20 00:15:54.0

Rev. 2

Page: 9 of 12

LifecyclePhase:正式發行 Expired Period: Forever

: 2



#### **Reliability Test Items And Conditions**

The reliability of products shall be satisfied with items listed below.

Confidence level: 90%

LTPD: 10%

No.	Items	Test Condition	Test Hours/Cycles	Sample Size	Ac/Re
1	Reflow Soldering	Temp.: 260 ±5 Min. 5sec.	6 Min.	22 PCS.	0/1
2	Temperature Cycle	H: +100 15min 5 min L: -40 15min	300 Cycles	22 PCS.	0/1
3	Thermal Shock	H: +100 5min 10 sec L: -10 5min	300 Cycles	22 PCS.	0/1
4	High Temperature Storage	Temp.: 100	1000 Hrs.	22 PCS.	0/1
5	Low Temperature Storage	Temp. : -40	1000 Hrs.	22 PCS.	0/1
6	DC Operating Life	$I_F = 20 \text{ mA}$	1000 Hrs.	22 PCS.	0/1
7	High Temperature / High Humidity	85 / 85%RH	1000 Hrs.	22 PCS.	0/1

Everlight Electronics Co., Ltd. http://www.everlight.com Rev. 2 Page: 10 of 12

Device No.: DSE-123-009 Prepared date:09-Jul-2008 Prepared by:Yuan Shaoxiang

Revision: 2 Release Date:2008-09-20 00:15:54.0

LifecyclePhase:正式發行 Expired Period: Forever

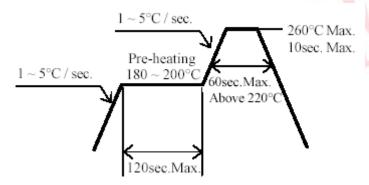
#### **Precautions For Use**

1. Over-current-proof

Customer must apply resistors for protection, otherwise slight voltage shift will cause big current change ( Burn out will happen ).

- 2. Storage
  - 2.1 Do not open moisture proof bag before the products are ready to use.
- 2.2 Before opening the package: The LEDs should be kept at 30 or less and 90%RH or less.
- 2.3 After opening the package: The LED's floor life is 1 year under 30 or less and 60% RH or less. If unused LEDs remain, it should be stored in moisture proof packages.
- 2.4 If the moisture absorbent material (silica gel) has faded away or the LEDs have exceeded the storage time, baking treatment should be performed using the following conditions.

  Baking treatment: 60±5 for 24 hours.
- 3. Soldering Condition
- 3.1 Pb-free solder temperature profile



- 3.2 Reflow soldering should not be done more than two times.
- 3.3 When soldering, do not put stress on the LEDs during heating.
- 3.4 After soldering, do not warp the circuit board.

Everlight Electronics Co., Ltd. http://www.everlight.com Rev. 2 Page: 11 of 12

Device No.: DSE-123-009 Prepared date:09-Jul-2008 Prepared by:Yuan Shaoxiang

Device No. : DSE-123-009 Prepared date:09-Jul-2008 Prepared by :Yuan Shaoxiang
Revision : 2 Release Date:2008-09-20 00:15:54.0

LifecyclePhase:正式發行 Expired Period: Forever

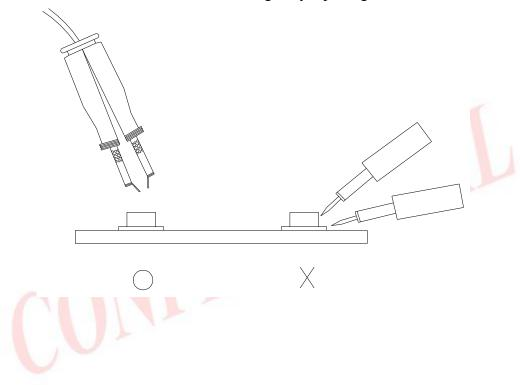


#### 4. Soldering Iron

Each terminal is to go to the tip of soldering iron temperature less than 350 for 3 seconds within once in less than the soldering iron capacity 25W. Leave two seconds and more intervals, and do soldering of each terminal. Be careful because the damage of the product is often started at the time of the hand solder.

#### 5.Repairing

Repair should not be done after the LEDs have been soldered. When repairing is unavoidable, a double-head soldering iron should be used (as below figure). It should be confirmed beforehand whether the characteristics of the LEDs will or will not be damaged by repairing.



EVERLIGHT ELECTRONICS CO., LTD.

Revision

: 2

Office: No 25, Lane 76, Sec 3, Chung Yang Rd, Tucheng, Taipei 236, Taiwan, R.O.C Tel: 886-2-2267-2000, 2267-9936

Fax: 886-2267-6244, 2267-6189, 2267-6306

Release Date: 2008-09-20 00:15:54.0

http://www.everlight.com

Everlight Electronics Co., Ltd. http://www.everlight.com Rev. 2 Page: 12 of 12

Device No.: DSE-123-009 Prepared date:09-Jul-2008 Prepared by:Yuan Shaoxiang

LifecyclePhase:正式發行 Expired Period: Forever