



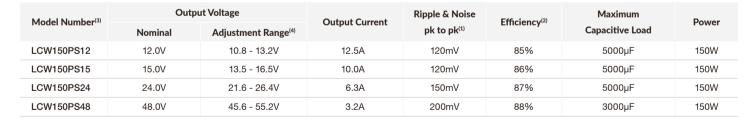
150W CONVECTION COOLED

The LCW series of regulated output convection cooled AC-DC power supplies are designed to provide a cost effective solution for industrial electronics, technology and household applications. Features include wide range AC input from 85-305VAC, active PFC, output voltage adjustment, a power 'ON' LED, low stand-by power consumption, output short circuit protection, over current and over voltage protection. Applications include auxiliary power sources, security installations, lighting control, smart home or office control systems, ticketing and vending applications.

Features

- 150W convection cooled
- Active PFC
- Integrated connector cover
- ITE, industrial & household approvals
- Class B conducted & radiated emissions
- Input voltage range 85-305VAC
- Regulated single outputs from 12 to 48VDC
- Output voltage trim
- Remote On/Off
- Efficiency to 88%
- Short circuit, overvoltage & overload protection
- Conformal coating option
- \bullet -30°C to +70°C operating temperature
- 3 year warranty

Models & Ratings



Notes:

- $1. \ Ripple \ \& \ noise measured \ with \ 20 MHz \ bandwidth \ and \ 47 \mu F \ electrolytic \ capacitor \ in \ parallel \ with \ 0.1 \mu F \ ceramic \ capacitor.$
- 2. Typical efficiencies measured at 230VAC full load.
- 3. Add suffix -E to model number to specify conformal coating option, MOQ applies, please contact sales.
- 4. Output power rating must not be exceeded.

AC-DC POWER SUPPLIES



Applications







Household Appliances

Industrial Instrumentation Electronics





Robotics

tics Technology

Dimensions

7.05" x 3.89" x 1.18" (179.0 x 99.0 x 30.0 mm)

COMPANY — LCW150 Series

Input

Characteristic	Minimum	Typical	Maximum	Units	Notes & Conditions
	85	115/230	305	VAC	Derate output power linearly from 100% at 100VAC to 80% at 85VAC
Input Voltage - Operating	120		430	VDC	Alternative input. Not to be used in addition to AC input. DC input not included in safety approvals, external DC rated fuse required. Derate output power linearly from 100% at 140VDC to 80% at 120VDC
Input Frequency	47	50/60	63	Hz	
Power Factor		0.99			115VAC at full load
Power Factor		0.98			230VAC at full load
		2.5		А	85VAC
Input Current - Full Load		2.0			115VAC
		1.0			230VAC
No Load Input Power			0.3	W	
Inrush Current		30		Α	115VAC cold start at 25°C ambient
musii Gurient		45		A	230VAC cold start at 25°C ambient
Earth Leakage Current			2.0	mA	277VAC/50Hz (Typ)
Input Protection	T3.15A/300	VAC Internal	fuse fitted in line	9	

Output

Characteristic	Minimum	Typical	Maximum	Units	Notes & Conditions
Output Voltage	10.8		55.2	VDC	See Models & Ratings table
Initial Cat Assume		±2			LCW150PS12/15
Initial Set Accuracy		±1		%	LCW150PS24/48
Voltage Adjustment		±10		%	
Minimum Load	0			Α	No minimum load required
Start Up Delay		200		ms	115/230VAC full load
Hold Up Time	16			ms	230VAC
Line Regulation			±0.5	%	100-264VAC, full load
Load Regulation			±0.5	%	0-100% load
Transient Response			10	%	Recovery within 1% in less than 5ms for a 50-75% and 75-50% step
Ripple & Noise				mV pk-pk	See Models & Ratings table
Over/Undershoot			10	%	Full load 5ms recovery
			16.8		LCW150PS12
Output Book of the			24.5	VDC	LCW150PS15
Overvoltage Protection			33.6	VDC	Output will switch off, cycle supply to restart.
			60.0		LCW150PS48
Overload Protection	105		150	%	Nominal output current, auto recovery. Constant current mode
Temperature Coefficient		±0.03		%/°C	
Short Circuit Protection	Constant cu	urrent mode,	auto recovery		
Remote On/Off Control		is between 4			BV) relative to -RC pin 2. pin 2 then output is off.

COMPANY — LCW150 Series

General

Characteristic	Minimum	Typical	Maximum	Units	Notes & Conditions
Efficiency		87		%	230VAC Full load (see Models & Ratings table)
Isolation: Input to Output	4000			VAC	
Input to Ground	2000			VAC	Class I construction
Output to Ground	500			VAC	
Insulation Resistance	100			МΩ	Input to output and to ground, 25°C, 95% RH non condensing
Switching Frequency		65		kHz	
Power Density			4.62	W/in³	
Mean Time Between Failure	300			khrs	MIL-HDBK-217F, Notice 2 25°C GB
Weight		1.10 (500)		lb(g)	
Case Material	Aluminium	Aluminium chassis with vented galvanized steel cover (AL1100 and SGCC)			
Conformal Coating Option	Acrylic resir	Acrylic resin, UL94V-0 rated, certified (UL No. E351072), minimum 30µm coating thickness. Add suffix -E to part number			

Environmental

Characteristic	Minimum	Typical	Maximum	Units	Notes & Conditions
Operating Temperature	-30		+70	°C	See derating curve
Storage Temperature	-40		+85	°C	
Overtemperature Protection	Hiccup mod	Hiccup mode with auto recovery, temperature measured internally			
Cooling	Natural con	Natural convection			
Humidity	5		90	%RH	Non-condensing
Operating Altitude			5000	m	Derate output linearly from 2000m to 85% at 5000m
Shock and Vibration	Tested acco	Tested according to EN60068-2-27, 10 - 500Hz, 5g (1H) for each X, Y and Z plane			

EMC: Emissions

Phenomenon	Standard	Test Level	Notes & Conditions
Conducted	EN55032	Class B	
Radiated	EN55032	Class B	
Harmonic Current	EN61000-3-2	Class A	
Voltage Flicker	EN61000-3-3		

COMPANY — LCW150 Series

EMC: Immunity

Phenomenon	Standard	Test Level	Criteria	Notes & Conditions
ESD Immunity	EN61000-4-2	3	Α	Contact ±6kV / Air ±8kV
Radiated Immunity	EN61000-4-3	3	В	10V/m
EFT	EN61000-4-4	3	Α	±2kV
Surge	EN61000-4-5	Installation class 3	Α	Line to line ±1kV, line to ground ±2kV
Conducted	EN61000-4-6	3	Α	10Vrms
		Dip. 100% (0VAC), 10ms	Α	
		Dip. 100% (0VAC), 20ms	В	
Dips	EN61000-4-11	Dip. 60% (88VAC), 200ms	Α	
,	EN61000-4-11	Dip. 30% (154VAC), 500ms	Α	
		Dip. 20% (176VAC), 5000ms	Α	
Interruptions		Int. 100% (0VAC), 5000ms	В	

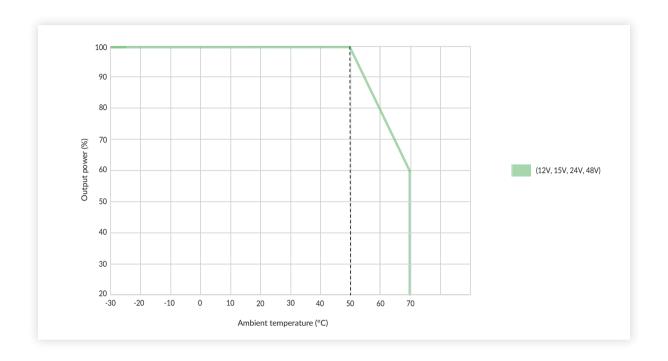
Safety Approvals

Certification	Standard	Notes & Conditions
UL	UL62368-1	Information Technology
EN	EN62368-1, EN60335, EN61558	Information Technology and Household
CE	Meets all applicable directives	
UKCA	Meets all applicable legislation	

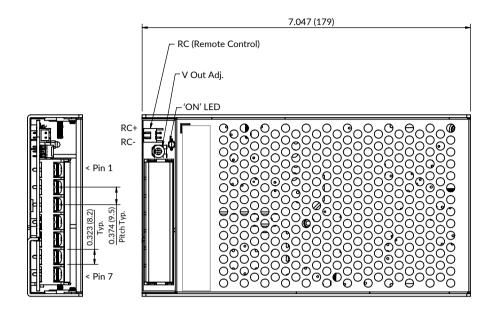
─ LCW150 Series

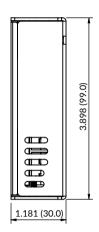
Application Notes

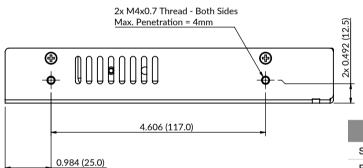
Temperature Derating



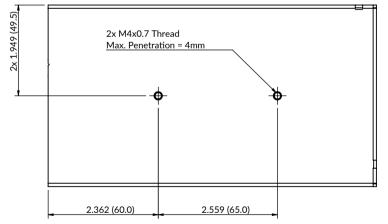
Mechanical Details







RC Remote Control Connector				
Suggested connector type	J.S.T S2B-XH-A			
Plug	J.S.T XHP-2			
Terminals	J.S.T SXH-001T-P0.6"			



Pin-Out		
Pin	Function	
1	+Vo	
2	+Vo	
3	-Vo	
4	-Vo	
5	GND	
6	AC(N)	
7	AC(L)	

Connector torque: M3.5, 0.8Nm

Notes:

- 1. All dimensions are in inches (mm).
- 2. Tightening torque: M4 fixing, 0.9Nm. M3.5 connectors 0.8Nm
- 3. General tolerances: ±0.039 (±1.00)
- 4. Chassis must be connected to protective earth.