AUTOMOTIVE

Introduction

Product Facts

- Straight, right-angle and receptacle-tab combinations available
- Receptacles available for 6.3 mm, 4.8 mm and 2.8 mm tab size (.250, .187 and .110 Series)
- Receptacles mate with 0.5 and 0.8 mm thick tabs
- Low insertion force (LIF) receptacles available
- IEC 60335-1, Glow Wire 750° NO FLAME Housings available
- RoHS compliant



Contacts:

Brass, phosphor bronze and steel base material. Tin, silver and nickel plated products available.

Housings:

Polyamide, polycarbonate, polyethylene, UL 94 V-2 and UL 94 V-0 rated.

Performance Data

Current Rating:

20 A max with 2.5 mm² wire size. For steel-nickel plated versions use 16 A max with 2.5 mm² wire size.

Technical Documents Product Specifications:

108-20019 FASTON Receptacles 2.8 mm, 4.8 mm, 6.3 mm (.110, .187, .250 Series) 108-19084 FASTON Receptacles LIF 6.3 mm (.250 Series) 108-19077 FASTON Receptacles

LIF 4.8 mm (.187 Series)

Application Specifications:

114-20023 FASTON Receptacles 6.3 mm (.250 Series) 114-20081 FASTON Receptacles

4.8 mm (.187 Series)

114-20088 FASTON Receptacles Flag 6.3 mm (.250 Series)














The TE Connectivity FASTON Connection System product line consists of receptacles, tabs, splices and housings specifically designed for quick connections.

The large variety of sizes and available types will enable you to select a contact to fit your needs.

Receptacles available in both straight and flag type, come in a variety of sizes and are designated numerically by a series number which corresponds to the width of the mating tab.

Straight receptacles are available with or without insulation support. Insulation diameters of 1.2 mm to 6.7 mm are accommodated by the insulation support receptacle.

The product line offers speed application, uniform reliability and low per line cost.

Speed for application is achieved through the use of application tools for which a complete line has been developed specifically for these terminals.

Over forty years of history has proven the reliability of this product line.

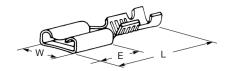
Built-in features also add to the reliability of FASTON products which include: crimping dimensions for each terminal which are precisely controlled providing all connections with excellent performance; low per line cost derived from low initial product cost, high application speeds, and plug-in assemblies of the finished termination as well.

The combination of these features brings the user the lowest overall costs for quick connect/disconnect terminations.



FASTON Connection System

Straight Receptacles 6.3 mm (.250 Series) Standard Series



A - Standard Series

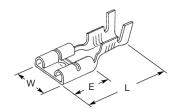
Style	Wire Size Range	Insulation Diameter	Tab Thickness	Material and		Dimensions (mm)		Part
	(mm²)	(mm)	(mm)	Finish	W	L	E	Number
				Brass				280000-
				Brass, tin plated				280000-
	0.3-0.8	2.3-3.3	0.8	Phosphor bronze	7.6	19.1	7.7	140760-
				Phosphor bronze, tin plated				140760-
				Steel, nickel plated				160389-
	0.5.1.0	1 1 0 0	0.0	Phosphor bronze, tin plated	7.5	10.4	7.7	444156-
	0.5–1.0	1.4–2.0	0.8	Brass, tin plated	7.5	16.4	7.7	444156-
				Brass				880683-
	0.5-1.0	2.0-3.3	0.8	Brass, tin plated	7.6	16.3	7.7	880683-
				Phosphor bronze				880683-
				Brass				5-160432-
				Brass, tin plated				5-160432-
				Brass, silver plated		19.1		5-160432-
	0.5-1.5	2.3-3.3	0.8	Phosphor bronze	7.6	19.1	7.7	6-160432-
				Phosphor bronze, tin plated		.6 19.1 7.7		6-160432-
Α				Steel, nickel plated				6-160432-
^				Nickel, silver plated				160807-
	1005	20.40	0.0	Brass	7.5		7.7	880045-
	1.0–2.5	3.0–4.0	0.8	Brass, tin plated	7.5	17.1	1.1	880045-
				Brass				2-160256-
				Brass, tin plated				280001-
				Brass, tin plated				2-160256-
				Brass, silver plated				4-160256-
	1.0-2.5	3.0-4.3	0.8	Phosphor bronze	7.6	19.1	7.7	4-160256-
				Phosphor bronze, tin plated				3-160256-
				Phosphor bronze, silver plated				4-160256-
				Steel, nickel plated				4-160256-
				Nickel, silver plated				160808-
				Brass				180363-
	40.00	0.0.54	0.0	Brass, tin plated	7.0	10.0	7.0	180363-
	4.0–6.0	3.8–5.1	0.8	Phosphor bronze	osphor bronze 7.6 19.3 7.8	7.7 7.7 7.7	2-160301-	
				Phosphor bronze, tin plated				1-160301-

Related to DIN 46247

FASTON Connection System

Straight Receptacles LIF – Low Insertion Force 6.3 mm (.250 Series)

The Low Insertion Force (LIF) type receptacle offers lower insertion forces than the other receptacle styles thru the unique design features of a two-stage receptacle and a cantilever mounted locking dimple.



B - Low Insertion Force

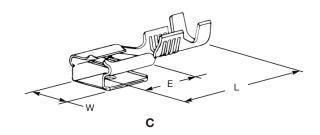
Style	Wire Size Range	Insulation Diameter	Tab Thickness	Material and	Materiai		(mm)		wateriai (mm)	Part
	(mm²)	(mm)	(mm)	Finish	W	L	E	Number		
				Brass				336235-1*		
				Brass, tin plated				336235-3*		
	0.3-0.8	2.3-3.3	0.8	Brass	7.6	17.1		444334-1		
		Brass, tin plated		444334-2						
				Brass				444334-3		
				Brass				100495-1		
	0.5-1.5	2.3-3.3	0.8	Brass, tin plated	7.6	19.1	7.7	100495-2		
Б				Phosphor bronze, tin plated		19.1 7.		100495-4		
В				Brass, tin plated			100570-2			
				Phosphor bronze, tin plated	7.6	19.1 7.7 19.1 7.7	100605-7			
				Steel, nickel plated				63674-1		
	1.0–2.5	00.40	0.0	Brass				336236-1*		
	1.0-2.5	3.0–4.3	0.8	Brass, tin plated			1 7.7 1 7.7	336236-3*		
				Brass	7.6	17.1		444335-1		
				Brass, tin plated				444335-2		
				Brass				444335-3		

^{*)} Alternate design features – see drawing for details.



FASTON Connection System

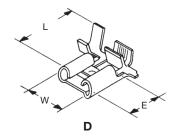
Straight Receptacles and Tab Combinations 6.3 mm (.250 Series)

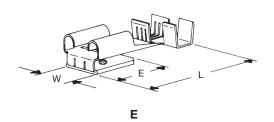


Style	Wire Size Range	Insulation Diameter	Tab Thickness	Material and		Dimensions (mm)		Part	
,	(mm²)	(mm)	(mm)	Finish	w	L	E	Number	
	0.3–0.8	1.5–2.8	0.8	Brass	7.6	19.6	7.7	61988-1	
	0.5-0.6	1.5-2.6	0.6	Brass, tin plated	7.0	19.0	1.1	61988-2	
0				Brass				160739-1	
С	0.8–2.5	3.0-4.3	0.8	Brass, tin plated	7.6	20.1	7 7	160739-2	
	0.6–2.5	3.0–4.3	0.8	Phosphor bronze, tin plated	7.0	20.1	1.1	160739-4	
				Steel, nickel plated			7.7	160739-6	

Related to DIN 46345

Flag Receptacles 6.3 mm (.250 Series)





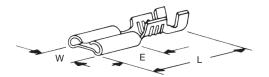
Style	Wire Size Range	Insulation Diameter	Tab Thickness	Material and		Dimensions (mm)		Part	
	(mm²)	(mm)	(mm)	Finish	w	L	E	Part Number 280050-1 280050-2 280050-4 280050-7 280050-3 180464-1 180464-2 180464-9 2-180464-4 180464-5	
				Brass				280050-1	
				Brass, tin plated				280050-2	
	0.5–1.5	2.3-3.3	0.8	Phosphor bronze	7.6	15.5		280050-4	
				Phosphor bronze, tin plated				280050-7	
				Steel, nickel plated				280050-3	
D				Brass			7.6 7.6	180464-1	
				Brass, tin plated				180464-2	
	1.0–2.5	2.4–3.8	0.8	Brass, silver plated	7.6	15.5	7.6	180464-9	
	1.0-2.5	2.4-3.0	0.8	Phosphor bronze	7.0	15.5	7.6	15.5 7.6	2-180464-4
				Phosphor bronze, tin plated				180464-5	
				Steel, nickel plated				63963-1	
E	0.8–2.5	3.0–4.3	0.8	Brass	7.6	16.0	7.6	7.6 280050-2 280050-4 280050-7 280050-3 180464-1 180464-2 180464-9 2-180464-4 180464-5 63963-1 151321-1	
	0.6-2.5	3.0-4.3	0.8	Brass, tin plated	7.6	10.0	7.0	151321-2	

Related to DIN 46346 form A (D Style)

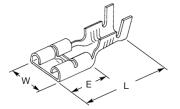
FASTON Connection System

Straight Receptacles 4.8 mm (.187 Series)

The Low Insertion Force (LIF) type B receptacle offers lower insertion forces than the other receptacle styles thru the unique design features of a two-stage receptacle and a cantilever mounted locking dimple.



A - Standard Series



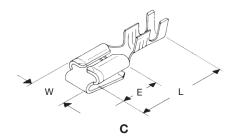
B - Low Insertion Force

Style	Wire Size Range	Insulation Diameter	Tab Thickness	Material and		Dimensions (mm)		Part
,	(mm²)	(mm)	(mm)	Finish	w	L	E	Number
			0.5	Brass	5.6	15.1	6.4	881623-8
	0.5–1.0	2.0-3.3	0.5	Brass, tin plated	5.0	15.1	0.4	881623-9
	0.5-1.0	2.0-3.3	0.8	Brass	5.6	15.1	6.4	881623-1
			0.8	Brass, tin plated	5.0	13.1	0.4	881623-2
				Brass				5-160433-1
				Brass, tin plated				5-160433-6
			0.5	Phosphor bronze, tin plated	5.6	15.0	6.3	6-160433-5
				Steel, nickel plated				5-160433-4
	0.5-1.5	2.3-3.3		Brass, tin plated		6 15.0 6.3	170037-9	
				Brass				6-160430-6
Α			0.8	Brass, tin plated	5.6	15.0	0.0	5-160430-7
			0.8	Phosphor bronze, tin plated	5.6	15.0	6.3	5-160430-6
				Steel, nickel plated				5-160430-4
	1.0–2.5	2.7–4.0	0.5	Brass	- 5.6 14.9 6.4	881624-6		
	1.0-2.5	2.7-4.0	0.8	Brass, tin plated	5.0	14.9	6.4	881624-2
			0.5	Brass, tin plated	5.6	15.0	6.3	5-160431-2
				Brass				5-160429-1
	1.0-2.5	3.0-3.4	0.8	Brass, tin plated	5.6	15.0	6.0	5-160429-2
			0.8	Phosphor bronze, tin plated	5.0	15.0	0.3	5-160429-6
				Steel, nickel plated				5-160429-4
	0.3-0.8	1.4-2.4	0.8	Brass	5.6	15.0	6.3	338011-1
	0.5.1.0	20.40	0.0	Brass	F.G.	15.0	6.0	63475-1
В	0.5–1.3	3.0–4.3	0.8	Brass, tin plated	5.6	15.0	0.3	63475-2
	0515	0000	0.5	Brass, tin plated	F.G.	15.0	6.0	100651-2
	0.5–1.5	2.3–3.3	0.8	Brass, tin plated	5.6	15.0	6.3 - 6.4 - 6.3 -	100494-2



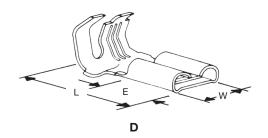
FASTON Connection System

Receptacles and Tab Combinations 4.8 mm (.187 Series)



Style	Wire Size Range	Insulation Diameter	Tab Thickness	Material and	Dimensions (mm)			Part
•	(mm²)	(mm)	(mm)	Finish	W	W L E	Number	
			0.5 -	Brass	5.7 15.6 <u>{</u>	5.7	62026-1	
	0.5–1.5	2.3–3.3	0.5	Brass, tin plated	- 5.7	15.0	5.7	62026-2
С	0.5-1.5	2.3-3.3	0.8 -	Brass	- 5.7	15.6	5.7	63646-1
			0.6	Brass, tin plated	_ 5.7	13.0	5.7	63646-2
	1.0–2.5	2.8-4.0	0.5	Brass, tin plated	5.7	15.6	5.7	1217151-1

Flag Receptacles 4.8 mm (.187 Series)

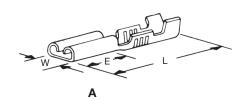


Style	Wire Size Range	Insulation Diameter	Tab Thickness	and \)				Part Number	
-	(mm²)	(mm)	(mm)	Finish	w	L	E	Number	
	0.5–1.5	2.8–4.3	0.8	Brass	5.6	13.5	6.3	150699-1	
	0.5-1.5	2.0=4.3	0.6	Brass, tin plated	3.0	13.5	0.5	150699-2	



FASTON Connection System

Straight Receptacles 2.8 mm (.110 Series)



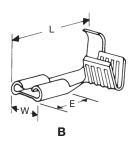
Style	Wire Size Range	Insulation Diameter	Tab Thickness	Material and		Dimensions (mm)		Part	
,	(mm²)	(mm)	(mm)	Finish	W	L	E	Number	
	0.05.045	0010	0.5	Brass	0.7	440	6.3 6.3 7 4.0 6.3 1 6.3 4 6.3 4 6.3 0 6.3 1 6.3 1 6.3 1 6.3 1 6.3 5 6.3 6.3 6.3	160597-1	
	0.05–0.15	0.8–1.3	0.5 -	Brass, tin plated	- 3.7	14.0	6.3 4.0 6.3 6.3 6.3 6.3 6.3 6.3 6.3 6.3 6.3 6.3	160597-4	
	0.45.0.00	1 00 0 00	0.0	Brass	0.7	440	0.0	493249-1	
	0.15–0.32	1.02–2.03	0.8 -	Brass, tin plated	— 3.7	14.0	6.3	493249-2	
			0.5	Brass, tin plated	3.7	11.7	4.0	160666-5	
	0.15-0.35	0.9-1.6		Brass		3.7 14.0		160772-1	
			0.8 -	Brass, tin plated	— 3.7	14.0	6.3	160772-3	
	0.20-0.35	1.0-1.5	0.5	Brass, tin plated	3.7	16.1	6.3	140716-2	
				Brass				150500-1	
			0.5	Brass, tin plated	ss, tin plated 3.7 15.4	15.4	6.3	150500-2	
	0.20-0.56	2.0–3.0		Brass		15.4		150545-1	
			0.8 —	Brass, tin plated	— 3.7	15.4	6.3	150545-2	
				Brass				5-160316-1	
			0.5	Brass, tin plated	— 3.7	14.0	6.3	5-160316-2	
	0.3–0.5	1.3–2.0		Brass				5-160303-1	
			0.8 —	Brass, tin plated	— 3.7	14.0	6.3	5-160303-2	
				Brass				140717-1	
	0.3–0.8	1.5–2.5	0.5 -	Brass, tin plated	— 3.7	16.1	6.3	140717-2	
				Brass				140825-1	
	0.3–1.0	1.2–2.5	0.8 —	Brass, tin plated	— 3.7	3.7 16.1	6.3	140825-2	
Α				Brass		.7 14.5 6.3		444149-1	
			0.5 -	Brass, tin plated	— 3.7	14.5	6.3	444149-2	
		1.4–2.0	0.5	Brass, tin plated				626061-2	
			0.8	Brass, tin plated	- 3.7	3.7 14.5 6.3 · · · · · · · · · · · · · · · · · · ·	626060-2		
			0.0	Brass				881608-1	
			0.5	Brass, tin plated	— 3.7	14.5	6.3	881608-2	
	0.5–1.0	2.0-2.7		Brass				881607-1	
			0.8 -	Brass, tin plated	— 3.7	14.5	6.3	881607-2	
				Brass				160484-1	
			0.5	Brass, tin plated	— 3.7	14.0	6.3	160484-4	
		2.0-3.0		Brass				5-160555-1	
			0.8 -	Brass, tin plated	— 3.7	14.0	6.3	5-160555-2	
				Brass				180437-1	
			0.5	Brass, tin plated	— 3.7	14.0	6.3	180437-2	
		1.5–2.8		Brass			6.3 - 6.3 - 6.3 - 6.3 - 6.3 - 6.3 - 6.3 -	180423-1	
			0.8 -	Brass, tin plated	— 3.7	14.0		180423-2	
	0.5–1.5			Brass				444881-1	
			_	Brass, tin plated	_			444881-2	
			0.5	Brass, till plated	- 3.7	14.0	6.3	626042-1	
		2.03-3.04	-	Brass, tin plated	_			626042-1	
				Brass, till plated					626041-1
			0.8 -		— 3.7	14.0	6.3		
				Brass, tin plated				626041-2	

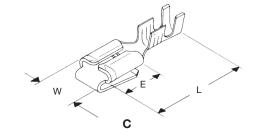
Related to DIN 46247

AUTOMOTIVE

FASTON Connection System

Flag Receptacle & Receptacle and Tab Combinations 2.8 mm (.110 Series)





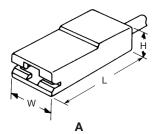
Style	Wire Size Range	Insulation Diameter	Tab Thickness	Material and		Dimensions (mm)		Part
	(mm²)	(mm)	(mm)	Finish	W	L	E	Number
			0.5 -	Brass	- 3.8	11.7	4.6	141352-1
	0.3–0.8	1.7–2.6	0.5	Brass, tin plated	_ 3.0	11.7	4.0	141352-2
	0.5-0.6	1.7-2.0	0.8 -	Brass	- 3.8	11.7	1.6	141352-3
В			0.0	Brass, tin plated	_ 3.0	11.7	4.0	141352-4
Ь			0.5	Brass	3.7	9.3	5.0	880549-1
	0.5-1.3	-	0.8 -	Brass	- 3.7	9.3	5.0	626481-1
			0.0	Brass, tin plated	_ 3.7	9.3	E 4.6 -	626481-2
		1.5–2.5	0.5 -	Brass	- 3.8	16.0	6.0	62003-1
С	0.3-0.8	1.5-2.5	0.5	Brass, tin plated	_ 3.0	10.0	0.3	62003-2
O	0.5-0.6	2.0–3.0	0.8 -	Brass	- 3.8	16.0	6.3	63961-1
		2.0-3.0	0.0	Brass, tin plated	_ 3.6	10.0	0.3	1217145-1

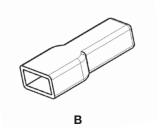


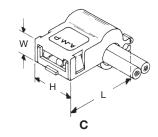
FASTON Connection System

Housings & Insulation Sleeves for FASTON Receptacles

6.3 mm (.250 Series) 4.8 mm (.187 Series) 2.8 mm (.110 Series)





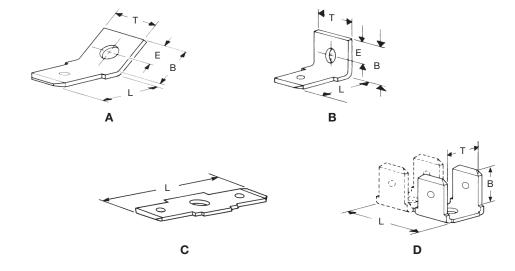


Style	Size	Material	Color	Flammability Rating	y Note		Dimensions (mm)	3	Part
	(mm)			UL 94	_	w	L	Н	Number
	2.8	Polyamide	Natural	_	-	5.0	18.0	5.0	926410-1
		Polyamide	Natural	_	-	5.0	20.0	5.0	925387-1
		Polycarbonate	Natural	V-0	-	5.0	20.0	5.0	925387-2
		Polyamide	Natural	V-2	_	5.8	20.0	6.1	1-480417-0
			Black	V-2	-	5.0	20.0	0.1	1-480417-1
			Natural	V-2					141628-2
	2.8	Polyamide	Black	V-2		5.8	20.8	4.8	141628-4
			Natural	V-0	GWT 750° No Flame				141628-5
			Natural	V-2		7.8	19.7	6.0	1-480435-0
	4.8	Polyamide	Natural	V-2	GWT 750° No Flame	7.0	10.7		1-480435-5
			Natural	V-0	GWT 750° No Flame	7.1	19.9	5.5	2-880488-2
			Natural	V-2					280232-0
			Red	V-2					280232-1
			Black	V-2	_	9.0	25.3	6.4	280232-5
			Natural	V-0					280232-6
Α			Natural	V-2	GWT 750° No Flame				280232-8
			Natural	V-0	GWT 750° No Flame	9.0	24.4	5.3	8-735075-0
			Natural	V-2	GWT 750° No Flame	9.1	24.4	4.7	969518-2
			- Total of	V Z	_	0.1	27.7	7.7	969518-3
		Polyamide	Natural	— V-2					336369-1
	6.3	1 Olyaniao	Black	V Z		9.3	24.4	6.4	336369-5
	0.0		Natural	V-0		0.0	27.7		3-336369-1
			Black		_				3-336369-5
			Natural	V-2					926539-1
			Red	V-2	_				926539-2
			Black	V-2					926539-3
			Brown	V-2		9.2	24.4	6.0	926539-7
			Natural	V-2	140° Max. Temperature				1-926539-6
			Natural	V-2	170° Max. Temperature				1-926539-7
		PBT	Black	V-0	140° Max. Temperature				926539-5
		Polyamide	Natural	V-2	-	8.9	25.4	-	280233-0
	2.8	Polyethylene	Natural	_	_	5.2	18.5	3.2	735052-0
	4.8	Soft Vinyl Chloride	-	_	_	5.8	20.0	2.2	1-170823-4
			Natural	-	_				2-180930-0
			Black	-	_	9.0	22.5	5.0	2-180930-5
В		Polyamide	Natural	V-2	GWT 750° No Flame				3-180930-0
	6.3	7,	Natural	_	-	9.0	22.8	5.0	180460-0
			Natural						1-925017-0
			Black	_		9.0	21.6	5.0	1-925017-5
		Polyprophylene	Natural	_	_				3-925017-0
	4.8	Polyamide	Natural		for Tab-Lok Flag FASTON	5.8	10.9	8.1	1-480487-2
			Natural	V-2					180984-0
-			Red	V-2					180984-1
С	6.3	Polyamide	Black	V-2		5.6	18.5	8.5 14.2	180984-5
	0.3	-	Natural	V-0					8-180984-0
			Black	V-0	-				8-180984-1
			Natural	V-2	GWT 750° No Flame				8-180984-2

FASTON Connection System

Tabs - Stud Mount Type 6.3 mm (.250 Series)

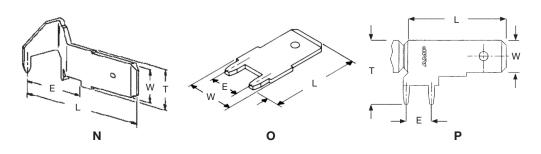
Tab Thickness: 0.8 mm



Style	Angle	Stud Diameter	Material and				Part	
,	3	(mm)	Finish	В	L	E	т	Part Number 181949-1 181949-2 181948-1 181948-2 284688-2 181953-1 181953-2
		4.15 —	Brass					181949-1
	45°	4.15	Brass, tin plated	— — 9.0	8.9	4.0	8.0 — 8.0 — 8.0 —	181949-2
Α	45	5.25 —	Brass	9.0	0.9	4.0	0.0	181948-1
		5.25	Brass, tin plated	_				181948-2
	30°	5.25	Brass, tin plated	9.0	8.9	4.0	8.0	284688-2
В		4.15 —	Brass	10.0	10.3	4.0	0.0	181953-1
Ь	_	4.15 —	Brass, tin plated		10.3	4.0	0.0	181953-2
С	-	4.15	Brass, tin plated	-	30.0	-	-	182079-2
D	-	3.15	Brass	7.9	17.5	-	10.5	182767-1

Tabs - Printed Circuit Board 6.3 mm (.250 Series)

Tab Thickness: 0.8 mm



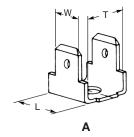
Style	Material and	Dimensions (mm)				Part
·	Finish	w	L	E	Т	Number
N	Brass, tin plated	6.3	20.0	10.50	7.5	160650-2
	Brass, tin plated	6.3	17.0	5.00	-	725964-2
0	Brass, tin plated	6.3	14.0	5.08	-	726386-2
	Brass, tin plated	6.3	16.5	5.00	-	964046-2
P	Brass, tin plated	6.3	16.0	5.00	11.1	928814-1
	Brass, tin plated	6.3	16.0	5.00	11.1	928814-2

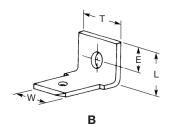


FASTON Connection System

Tabs – Stud Mount Type 4.8 mm (.187 Series)

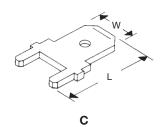
Tab Thickness: 0.5 mm

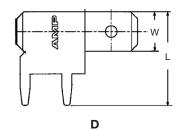




Style	Stud Diameter	Material and	Dimensions (mm)			Part		
	(mm)	Finish	w	L	E	Т	Number	
Α	3.3	Brass, tin plated	4.8	7.0	-	6.7	170001-2	
В	3.3	Brass, tin plated	4.8	7.3	3.1	6.7	170001-3	


Tabs – Printed Circuit Board 4.8 mm (.187 Series)





Style	Tab Thickness	Material and		Dimensions (mm)		Part Number	
•	(mm)	Finish	w	L	Т	Number	
С	0.5	Brass, tin plated	4.8	14.0		726388-2	
	0.8	Brass, tin plated	4.0	14.0	_	1-726388-2	
D	0.5	Brass, tin plated	1 Ω	12.0		726389-2	
	0.8	Brass, tin plated	4.0	4.8 13.0 -		1-726389-2	

Engineering Notes



FASTON Terminals and Connectors FASTIN-FASTON

Section Catalog 1654369-1 Issued 4-2010 Main Catalog 1654400-1 Chapter 24 – Issued 4-2010

Introduction

Product Facts

- Used for single and multiple connections
- Receptacles and tabs available for 6.3 mm, 4.8 mm and 2.8 mm size (.250, .187 and .110 Series)
- Receptacles mate with 0.5 and 0.8 mm thick tabs
- IEC 60335-1, Glow Wire 750° NO FLAME Housings available
- RoHS compliant

Materials and Finish

Contacts:

Brass, and phosphor bronze base material. Tin and nickel plated products available.

Housings:

Polyamide UL 94 V-2 and UL 94 V-0 rated.

Performance Data

Current Rating:

20 A max with 2.5 mm² wire size.

Technical Documents Product Specifications:

108-20020 FASTIN-FASTON Product Line

Application Specifications:

114-20021 FASTIN-FASTON Product Line

114-20011 FASTIN-FASTON Product Line 4.8 mm (.187 Series)














The TE Connectivity FASTIN-FASTON Connection System offer the advantage of the FASTON Receptacles technology in multiple applications.

In wiring harnesses, they are mainly used as multi-position and coupling connectors.

Up to 8 position connectors can be mated in one operation with a maximum of 20 leads terminated.

Locking Contacts

Receptacles and tabs in this version comply fully with the FASTON Receptacles product technology.

The only difference is the addition of a locking lance, which ensures firm retention of contacts when snapped into housings.

Wiring harnesses prefabricated with male or female connectors can be easily connected to mating counterparts, even if manufacturing occurred at a different site.

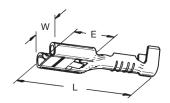
Any application of this technology leads to essential time savings in final assembly.



FASTIN-FASTON Connection System

Straight Receptacles with Locking Lance for Single and Multiple Connections

6.3 mm (.250 Series)



A - Without Dimple

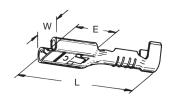
Style	Tab Thickness	Wire Size Range	Insulation Diameter	Material and		Dimensions (mm)		Part
0.,.0	(mm)	(mm²)	(mm)	Finish	w	L	E	Number
				Brass				280095-
		0.3–0.8	2.2–3.2	Brass, tin plated				280095-2
				Brass, tin plated	7.4	19.2	7.8	160928-2
				Phosphor bronze				160928-
			1 4 0 0	Phosphor bronze, tin plated				160928-
		05.40	1.4–2.3	Brass				880675-
		0,5–1,0		Brass, tin plated				880675-
				Phosphor bronze	7,5	17,1	7,7	880675-
			0.00.000	Brass				626094-
			2,28–3,30	Brass, tin plated				626094-
				Brass				5-160526-
		05.45	0.0.00	Brass, tin plated				5-160526-
		0.5–1.5	2.3–3.3	Brass, silver plated				6-160526-
				Phosphor bronze, tin plated		19.2		5-160526-
		0005	0.1.4.1	Brass	7.4		7.8	42100-
		0.8–2.5	3.1–4.1	Brass, tin plated				42100-
				Brass, tin plated				160927-
			2.1-3.1	Phosphor bronze				160927-
Α.	0.0			Phosphor bronze, tin plated				160927-
Α	0.8			Brass				626095-
			0.0.40	Brass, tin plated	7.5	474	7 7	626095-
			3.0–4.0	Phosphor bronze	7,5	17,1	7,7	626095-
		1.0-2.5		Phosphor bronze, tin plated				626095-
				Brass				6-160448-
				Brass, tin plated				6-160448-
			0.4.5.1	Brass, silver plated	7.4	10.0	7.0	6-160448-
			3.4–5.1	Phosphor bronze	7.4	19.2	7.8	6-160448-
				Phosphor bronze, tin plated				6-160448-
				Phosphor bronze, silver plated				6-160448-
				Brass				626328-
			3.4–5.0	Brass, tin plated	7 4	10.0	7 7	626328-
			3.4-3.0	Phosphor bronze, silver plated	7.4	19.2	7.7	626328-
				Phosphor bronze				626328-
		4.0-6.0		Brass			<u> </u>	180351-
				Brass, tin plated				180351-
			3.4-5.1	Brass, silver plated	7.4	19.2	7.8	180351-
				Phosphor bronze				180351-
				Phosphor bronze, tin plated				180351-

Related to DIN 46340.

FASTIN-FASTON Connection System

Straight Receptacles with Locking Lance for Single and Multiple Connections

6.3 mm (.250 Series)



B - With Dimple

Style	Tab Thickness	Wire Size Range	Insulation Diameter	Material and		Dimensions (mm)	;	Part		
	(mm)	(mm²)	(mm)	Finish	w	L	E	Number		
				Brass, tin plated				160860-2		
			1.4-2.3	Phosphor bronze				160860-3		
				Phosphor bronze, tin plated				160860-4		
			2.0–3.3	Brass				160870-1		
		0.5-1.0	2.0-3.3	Phosphor bronze	_				160870-3	
				Brass	7.4	19.2	7.8	5-160558-1		
			2.3–3.3	Brass, tin plated				5-160558-2		
			2.5–3.3	Phosphor bronze, tin plated				5-160558-9		
				Phosphor bronze, silver plated				6-160558-0		
		0.8–2.5	3.1–4.1	Brass				42281-1		
		0.0-2.5	3.1-4.1	Brass, tin plated				42281-2		
			3.0-4.3	Brass	7.6	17.1	7.7	626025-1		
В	0.8			Brass, tin plated						5-160446-5
						Brass, silver plated				
			3.1-4.1	Phosphor bronze				5-160446-1		
		1.0-2.5		Phosphor bronze, tin plated				5-160446-2		
				Phosphor bronze, silver plated				5-160446-8		
				Brass, tin plated				160917-2		
			2.1-3.1	Phosphor bronze	7.4	19.2	7.8	160917-3		
				Phosphor bronze, tin plated				160917-4		
		2.5–4.0	3.3–4.5	Phosphor bronze				160913-3		
		2.5-4.0	0.0–4.0	Phosphor bronze, tin plated				160913-4		
				Brass, tin plated				160914-2		
		4.0-6.0	4.0-5.2	Phosphor bronze				160914-3		
				Phosphor bronze, tin plated				160914-4		

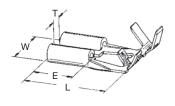
Related to DIN 46340.

Type B suggested for connections with less than 4 contacts.

Section Catalog 1654369-1 Issued 4-2010 Main Catalog 1654400-1 Chapter 24 – Issued 4-2010

FASTIN-FASTON Connection System

Flag Receptacles with Locking Lance for Multiple Connections 6.3 mm (.250 Series)



Style	Tab Thickness	Wire Size Range	Insulation Diameter	Material and	Dimensions (mm)			Part
	(mm)	(mm²)	(mm)	Finish	w	L	E	Number
				Brass, tin plated				160861-6
		05.10	1.4-2.3	Phosphor bronze				160861-7
		0.5–1.0		Phosphor bronze, tin plated				160861-8
С	0.8		2.0-3.3	Brass, tin plated	7.6 15.5	7.6	160871-6	
		0.5–1.5	2.3-3.3	Brass, tin plated				280428-4
		1.5.0.5	0.5.00	Brass				180398-1
		1.5–2.5	2.5–3.8	Brass, tin plated				180398-2

С

All parts with dimple, unless differently specified.

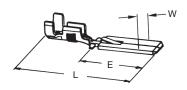
^{*)} Without dimple

AUTOMOTIVE

FASTIN-FASTON Connection System

Tabs with Locking Lance for Single and Multiple Connections

6.3 mm (.250 Series)

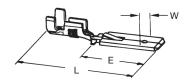


A - Without Hole

Style	Wire Size Range	Insulation Diameter	Tab Thickness	Material and		Dimensions (mm)	i	Part
	(mm²)	(mm)	(mm)	Finish	W	L	E	Number
	0.3–0.8	1.2–1.8	0.8	Brass	6.3	28.0	15.8	1-282186-3
	0.3-0.8	1.2-1.0	0.6	Brass, tin plated	0.3	26.0	15.6	1-282186-1
	0.3–1.0	2.3 max	0.8	Brass	6.3	27.0	15.8	1-293041-
	0.3-1.0	2.3 max	0.6	Brass, tin plated	0.3	27.0	15.6	1-293041-2
				Brass				42098-
				Brass, tin plated			15.8	42098-
	0.8-2.5	3.0-4.0	0.8	Phosphor bronze	6.3	28.0	15.8	160450-
				Phosphor bronze, tin plated				160450-
				Phosphor bronze, silver plated				160450-
				Brass			0 15.7	444152-
Α		2.1–2.9	0.8	Brass, tin plated	6.3	28.0		444152-
	1.0–2.5	2.1–2.9	0.6	Phosphor bronze	0.3	26.0	15.7	444152-
	1.0-2.5			Phosphor bronze, tin plated				444152-
		2.7–3.7	0.8	Brass	6.3	28.0	15.7	880654-
		2.1-0.1	0.6	Brass	0.3	20.0	13.7	880654-
		3.2-4.3	0.8	Phosphor bronze, tin plated	6.3	28.0	15,7	444153-
				Brass				180352-
	4.0-6.0			Brass, tin plated				180352-
	4.0-0.0	3.4-5.1	0.8	Brass, silver plated	6.3	28.0	15.8	180352-
				Phosphor bronze				180352-
				Phosphor bronze, tin plated				180352-

Related to DIN 46340.

Tabs with Locking Lance for Magnet Wire 6.3 mm (.250 Series) with AMPLIVAR Terminals Serrations



B - With Hole

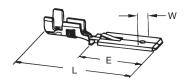
Style	Wire Size Range	Insulation Diameter	Tab Thickness	Material and		Dimensions (mm)		Part Number
	(mm²) (ı	(mm)	(mm) (mm)	Finish	W	L	E	Number
В	0.1-0.6	1.4-2.1	0.8	Brass, tin plated	6.3	28.8	15.8	141051-2
	0.7–2.0	2.2–3.3	0.8	Brass	6.3	28.8	15.8	1814988-1



FASTIN-FASTON Connection System

Tabs with Locking Lance for Single and Multiple Connections

6.3 mm (.250 Series)



B - With Hole

04.4-	Wire Size	Insulation	Tab	Material	Di	mensions (n	nm)	Part
Style	Range (mm²)	Diameter (mm)	Thickness (mm)	and Finish	W	L	E	Number
				Brass				962825-1
				Brass, tin plated				962825-2
	0.2-0.5	1.0-1.6	0.8	Phosphor bronze	6.3	30.0	15.8	962825-3
	0.2-0.5	1.0-1.0	0.0	Phosphor bronze, tin plated	0.0	50.0	10.0	962825-4
				Phosphor bronze, silver plated				962825-5
				Phosphor bronze				962825-6
	0.3-0.8	2.2–3.2	0.8	Phosphor bronze, tin plated	6.3	28.0	15.8	160691-4
	0.5=0.6	2.2-0.2	0.6	Brass, silver plated	0.5	20.0	10.0	160691-
	0.3–1.0	2.3 max	0.8	Brass	6.3	27.0	15.8	293041-
	0.5-1.0	2.3 IIIax	0.6	Brass, tin plated	0.3	21.0	15.6	293041-2
				Phosphor bronze				160859-6
	0.5-1.0	1.4-2.3	0.8	Phosphor bronze, tin plated	6.3	28.0	15.8	160859-4
				Phosphor bronze, silver plated				160859-5
				Brass				880688-
	0.5-1.0	2.0-3.3	0.8	Brass, tin plated	6.3	28.0	15.7	880688-2
				Phosphor bronze				880688-3
				Brass				1-280081-
				Brass, tin plated				1-280081-2
	0.8-2.5	4.0 max	0.8	Brass, silver plated	6.3	28.0	15.8	1-280081-0
				Phosphor bronze				280081-
				Phosphor bronze, tin plated				280081-7
				Brass				928962-
				Brass, tin plated				928962-2
				Phosphor bronze			15.8	928962-3
В	>1.0–2.5	2.1–3.1	0.8	Phosphor bronze, tin plated	6.3	28.0		928962-4
				Phosphor bronze				928962-
				Brass, pre-tin plated				928962-7
				Phosphor bronze				928962-0
	1.0–2.5	2.2–3.0	0.8	Phosphor bronze, tin plated	6.3	28.0	15.8	928962-4
				Brass				928947-
				Brass, tin plated				928947-2
	>1.0-2.5	2.4-3.7	0.8	Phosphor bronze	6.3	28.0	15.8	928947-3
				Brass, tin plated (4–10 µm)				928947-8
				Brass				880636-
	1.0-2.5	2.7-3.7	0.8	Brass, tin plated	6.3	28.0	15.7	880636-2
	1.0-2.0	2.1-0.1	0.0	Phosphor bronze	0.0	20.0	10.7	880636-3
				Brass				928949-
				Brass, tin plated				928949-2
	>2.5-4.0	3.3-4.5	0.8	Phosphor bronze	6.3	28.0	15.8	928949-3
	>2.5-4.0	5.5-4.5	0.6		0.0	20.0	15.6	
				Phosphor bronze, tin plated Brass, pre-tin plated				928949-7
				Brass Proce tip plated	- 6.3 28.0		280080-	
	4000	0451	0.0	Brass, tin plated		00.0	15.0	280080-2
	4.0–6.0	3.4–5.1	0.8	Brass, silver plated		28.0	15.8	280080-
				Phosphor bronze				280080-6
				Phosphor bronze, tin plated				280080-4
	>4.0-6.0		0.7	Brass	-	0.5.5		928951-
		4.0-5.2	4.0–5.2 0.8	Brass, tin plated	6.3	28.0	15.8	928951-2

Related to DIN 46340.

FASTIN-FASTON Connection System

Straight Receptacles with Locking Lance for Multiple Connections

4.8 mm (.187 Series)



Style	Wire Size Range	Insulation Diameter	Tab Thickness	Material and	Dimensions (mm)			Part Number
	(mm²)	(mm)	(mm) (mm)	Finish	W	L	E	Number
	0.5–1.5	2.3–3.3	0.4	Brass, tin plated	5.6	19.1	-	60435-1
	0.8–2.0	2.8-4.0	0.5	Brass, tin plated	5.6	15.0	-	1217150-1

Tabs with Locking Lance for Multiple Connections

4.8 mm (.187 Series)

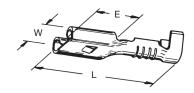


Style	Wire Size Range	Insulation Diameter	Tab Thickness	Material and		Dimensions (mm)	i	Part
•	(mm²) (mm)	(mm)	(mm)	Finish	w	L	E	Number
_	0.5–1.5	2.3–3.3	0.4	Brass, tin plated	3.7	24.3	-	60434-1

FASTIN-FASTON Connection System

Straight Receptacles with Locking Lance for Single and Multiple Connections

2.8 mm (.110 Series)



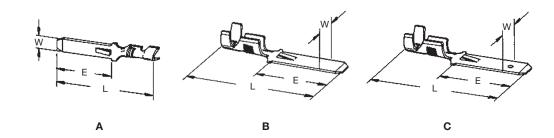
Α

Style	Wire Size Range	Insulation Diameter	Tab Thickness	Material and		Dimensions (mm)		Part
	(mm²)	(mm)	(mm)	Finish	w	L	E	Number
	0.05-0.14	0.8–1.3	0.8	Brass, tin plated	3.7	14.0	6.3	160409-2
	0.2–0.5	1.5–2.0	0.8	Brass, tin plated	3.7	15.4	6.3	150571-2
		1010	0.0	Brass, tin plated	0.7	110	0.0	160922-2
	0.2–2.5	1.0–1.6	0.8	Phosphor bronze	3.7	14.0	6.3	160922-3
				Brass, pre-tin plated				881504-5
	0.30-0.56	1.27-2.03	0.5	Brass	3.7	14.0	6.3	881505-1
				Phosphor bronze				881505-3
			0.5	Brass	0.7	14.0	0.0	160366-1
			0.5	Brass, tin plated	3.7	14.0	6.3	160366-2
	0.3-0.6	1.3-2.0		Brass				160173-1
			0.8	Brass, tin plated	3.7	14.0	6.3	160173-2
				Phosphor bronze, tin plated				160173-7
				Brass, pre-tin plated	3.7			881799-2
		1.4-2.3	0.8	Phosphor bronze		14.0	6.3	881799-3
				Brass, tin plated				160864-2
				Brass, tin plated				160684-4
Α	0.5.4.0	2.0-3.1	0.5	Phosphor bronze	3.7	14.0	6.3	160684-
	0.5–1.0			Phosphor bronze, tin plated				160684-2
				Brass				880634-1
		2.0-3.3	0.8	Phosphor bronze	3.7	14.6	6.3	880634-3
				Brass, pre-tin plated				880634-5
		3.3 max	0.8	Brass, tin plated	3.7	14.0	6.3	737255-5
				Brass, tin plated				160655-2
		2.0-3.1	0.8	Phosphor bronze	3.7	14.0	6.3	160655-3
				Phosphor bronze, tin plated				160655-4
	0.5.4.5			Brass				881506-1
	0.5–1.5			Brass				881507-1
		2.03-3.05	0.5	Brass, pre-tin plated	3.7	14.0	6.3	881507-5
				Brass				881507-7
				Brass, pre-tin plated				881507-8
	1015	0.0.0.7	0.0	Phosphor bronze	0.7	15.0	0.0	880635-3
	1.0–1.5	2.2–2.7	0.8	Brass, pre-tin plated	3.7	15.0	6.3	880635-5

Related to DIN 46340.

Tabs with Locking Lance for Single and Multiple Connections

2.8 mm (.110 Series)

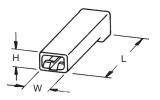


Style	Wire Size Range	Insulation Diameter	Tab Thickness	Material and		Dimensions (mm)	i	Part
,	(mm²)	(mm)	(mm)	Finish	w	L	E	Number
Α	0.3–0.6	1.4–2.2	0.8	Brass, tin plated	2.8	22.0	12.5	160174-2
A	0.5-0.6	1.4-2.2	0.8	Phosphor bronze	2.0	22.0	12.0	160174-5
				Brass				160923-1
	0.2-0.5	1.0-1.6	0.8	Brass, tin plated	2.8	22.0	12.7	160923-2
				Phosphor bronze				160923-3
				Brass, tin plated				160887-4
		1.4-2.3	0.8	Phosphor bronze	2.8	22.0	12.7	160887-1
				Phosphor bronze, tin plated				160887-2
	0.5–1.0			Brass			12.4	881719-1
				Brass, tin plated				881719-2
В		1.4-2.7	0.8	Phosphor bronze	2.8	22.0	12.4	881719-4
				Brass				881719-6
				Brass, tin plated				881719-7
				Brass				160743-3
	0.5–1.5	2.3–3.1	0.8	Brass, tin plated	2.8	22.0	12.7	160743-4
	0.5-1.5	2.3–3.1	0.8	Phosphor bronze	2.8	22.0	12.7	160743-1
				Phosphor bronze, tin plated	-			150743-2
	1005	0.7.4.0	0.0	Brass		00.0	10.4	880638-1
	1.0–2.5	2.7–4.0	0.8	Brass, tin plated	2.8	22.0	12.4	880638-2
С	0.5–1.5	0001	0.0	Phosphor bronze	0.0	00.0	10.7	160762-1
C	0.5-1.5	2.3–3.1	0.8	Phosphor bronze, tin plated	2.8	22.0	12.7	160762-2

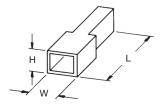
Related to DIN 46340.

Receptacle and Tab Housings, Single Connection

6.3 mm (.250 Series)



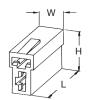
A - Receptacle Housing



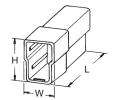
B - Tab Housing

Style	Material	Color	Flammability Rating	Note		Dimensions (mm)		Part
·			UL 94		w	L	н	Number
		Natural	V-2	-				180905-0
		Black	V-2	_	9.9	22.9	6.5	180905-5
Α	Polyamide	Natural	V-2	GWT 750° No Flame				1-180905-0
		Natural	V-2	-	9.9	24.1	6.5	925324-2
		Black	V-2	_	9.9	24.1	0.5	925324-1
		Natural	V-2	_				180916-0
В	Polyamide	Black	V-2	_	12.5	31.0	9.4	180916-5
		Natural	V-2	GWT 750° No Flame				3-180916-0

Receptacle and Tab Housings, 2 Positions



C - Receptacle Housing

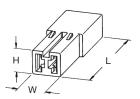


D - Tab Housing

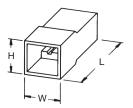
Style	Material	Color	Flammability Rating	Note		Dimensions (mm)	3	Part
			UL 94		W	L	н	Number
		Natural	V-2	-				180907-0
С	Polyamide	Black	V-2	-	10.2	22.9	16.6	180907-5
		Natural	V-O	GWT 750° No Flame				1-180907-0
		Natural	V-2	-				180908-0
D	Polyamide	Black	V-2	-	12.7	31.1	20.1	180908-5
		Natural	V-0	GWT 750° No Flame				880310-8

Receptacle and Tab Housings, 2 Positions

6.3 mm (.250 Series)



E - Receptacle Housing

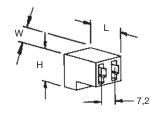


F - Tab Housing

Style	Material	Color	Flammability Rating	Note		Dimensions (mm)	•	Part Number
·			UL 94		w	L	н	Number
		Natural	V-2	-				180923-0
E	Polyamide	Black	V-2	-	12.5	22.9	10.0	180923-5
		Natural	V-0	-				4-180923-0
		Natural	V-2	-				180924-0
F	Polyamide	Black	V-2	-	15.2	31.5	13.2	180924-5
		Natural	V-0	-				4-180924-0

Receptacle Housing, 2 Positions

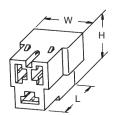
6.3 mm (.250 Series)



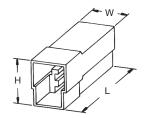
I - Receptacle Housing

Style	Material	Color	Flammability Rating	Note		Dimensions (mm)	;	Part Number
			UL 94		w	L	н	Number
I	Polyamide	Natural	V-2	-	14.1	18.5	14.0	180918-0

Receptacle and Tab Housings, 3 Positions



G - Receptacle Housing



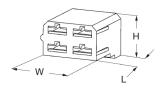
H - Tab Housing

Style	Material	Color	Flammability Rating	Note	Dimensions Note (mm)		3	Part
,			UL 94		W	L	н	Number
		Natural	V-2	-				180941-0
G	Polyamide	Black	V-2	-	15.2	22.9	17.9	180941-5
		Natural	V-2	GWT 750° No Flame				2-180941-0
		Natural	V-2	-				180940-0
Н	Polyamide	Black	V-2	-	15.2	31.8	19.9	180940-5
		Natural	V-2	GWT 750° No Flame				2-180940-0

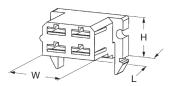
FASTIN-FASTON Connection System

Receptacle and Tab Housings, 4 Positions

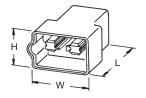
6.3 mm (.250 Series)







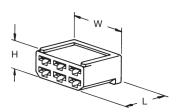
LA - Receptacle Housing



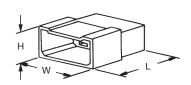
M - Tab Housing

Style	Material	Color	Flammability Rating	Note		Dimensions (mm)	•	Part Number
			UL 94		W	L	Н	Number
		Natural	V-2	-				180900-0
L	Polyamide	Black	V-2	_	23.1	24.1	15.4	180900-5
		Natural	V-0	GWT 750° No Flame				2-880110-0
LA	Polyamide	Natural	V-2	-	23.1	24.1	16.8	163120-0
		Natural	V-2	-				180901-0
M	Polyamide	Black	V-2	_	26.2	31.5	16.5	180901-5
	-	Natural	V-O	GWT 750° No Flame				2-626541-0

Receptacle and Tab Housings, 6 Positions



M - Receptacle Housing



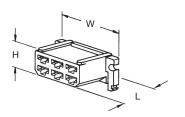
N - Tab Housing

Style	Material	Color	Flammability Rating	Note		Dimensions (mm)	3	Part Number
			UL 94		W	L	н	Number
		Natural	V-2	-	28.5	24.3	16.8	925276-0
		Black	V-2	-	20.0	24.3	10.0	925276-1
M	Polyamide	Natural	V-2	-				280314-0
		Black	V-2	-	28.5	24.3	15.4	280314-5
		Natural	V-O	GWT 750° No Flame				2-880297-0
		Natural	V-2	-				180906-0
N	Polyamide	Black	V-2	-	31.4	32.4	18.0	180906-5
		Natural	V-0	GWT 750° No Flame				2-180906-0

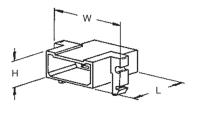
FASTIN-FASTON Connection System

Receptacle and Tab Housings, 6 Positions, Panel Mount

6.3 mm (.250 Series)



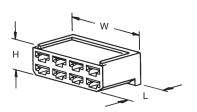
O - Receptacle Housing



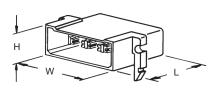
P - Tab Housing

Style	Material	Color	Flammability Rating	Note		Dimensions (mm)	3	Part
			UL 94		w	L	н	Number
		Natural	V-2	-				180904-0
0	Polyamide	Natural	V-2	-	37.2	24.3	16.8	163006-0
		Natural	V-2	GWT 750° No Flame				1-163006-0
		Natural	V-2	-				180948-0
P	Polyamide	Natural	V-2	GWT 750° No Flame	40.5	32.4	18.0	180948-8
		Black	V-2	GWT 750° No Flame				180948-9

Receptacle and Tab Housings, 8 Positions



Q - Receptacle Housing



R - Tab Housing

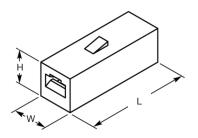
Style	Material	Color	Flammability Rating	Note		Dimensions (mm)	3	Part Number
			UL 94		w	L	Н	Number
Q	Polyamide	Natural	V-2	-	37.7	24.1	16.6	163007-0
R	Polyamide	Natural	V-2	-	40.1	32.6	18.3	163008-0

AUTOMOTIVE

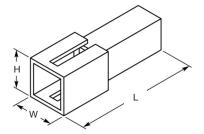
FASTIN-FASTON Connection System

Receptacle and Tab Housings, Single Connection

2.8 mm (.110 Series)



A - Receptacle Housing

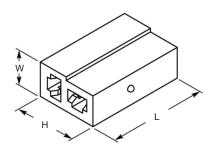


B - Tab Housing

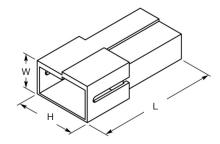
Style	Material	Color	Flammability Rating	Note		Dimensions (mm)		Part Number
			UL 94		w	L	Н	Number
Α	Polyamide	Natural	-	-	6.0	18.0	6.0	626062-0
В	Polyamide	Natural	-	-	8.3	25.4	8.3	626063-0

Receptacle and Tab Housings, 2 Positions

2.8 mm (.110 Series)



C - Receptacle Housing

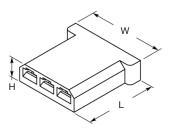


D - Tab Housing

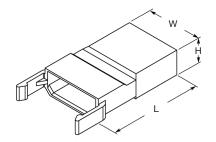
Style	Material	Color	Flammability Rating	Note		Dimensions (mm)	3	Part Number
			UL 94		W	L	Н	Number
С	Polyamide	Natural	-	-	6.3	18.0	11.2	626064-0
	Folyamide	Natural	V-O	GWT 750° No Flame	0.5	10.0	11.2	1-626064-2
D	Polyamide ·	Natural	-	-	8.1	25.4	12.9	626065-0
	i oiyaitiide	Natural	V-O	GWT 750° No Flame	0.1	25.4	12.3	1-626065-2

Receptacle and Tab Housings, 3 Positions

2.8 mm (.110 Series)



E - Receptacle Housing

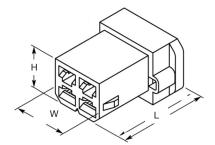


F - Tab Housing

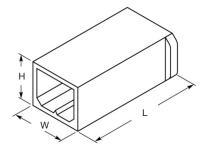
Style	Material	Color	Flammability Rating	Note		Dimensions (mm)		Part Number
			UL 94		W	L	Н	Number
E	Polyamide	Natural	-	-	19.0	18.0	5.0	925015-0
F	Polyamide	Natural	-	-	18.8	27.5	7.2	925475-1

Receptacle and Tab Housings, 4 Positions

2.8 mm (.110 Series)




G - Receptacle Housing



H - Tab Housing

Style	Material	Color	Flammability Rating	Note			Dimensions (mm)		•	Part Number
			UL 94		W	L	Н	Number		
G	Polyamide	Natural	-	-	10.7	18.0	8.7	626056-0		
Н	Polyamide	Natural	-	-	13.0	27.3	11.0	626057-0		

Engineering Notes



.250 Housing Lance Connectors

Section Catalog 1654369-1 Issued 4-2010 Main Catalog 1654400-1 Chapter 24 – Issued 4-2010

Introduction












Product Facts

- Tabs and receptacles make highly reliable electrical contacts.
- The housing lance design needs no lance on a contact. No tangling of contacts makes connector assemblies easier.
- The standard type and the interlock type are available. Caps for panel mounting style and freehanging style are available as per mentioned below.



Technical Documents

Product Specifications: 108-5153 (Standard Type) 108-5169 (Interlock Type)

Application Specification: 114-5052

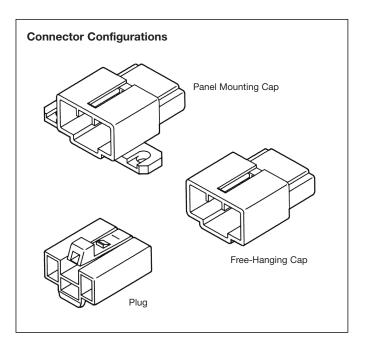
Instruction Sheet: 412-5111

Available Positions Standard Type

1, 2, 3, 4, 6, 8, 10 Positions (The panel mounting style caps are available for 2 and 3 Positions)

Interlock Type

1, 2, 3, 4, 5, 7, 9 Positions (The panel mounting style caps are available for 3 Positions) .250 Housing Lance Connectors are tab and receptacle connectors improved for easier handling with the basis of excellent features of FASTON series which have a long history as proven connectors in the automotive industry.



Section Catalog 1654369-1 Issued 4-2010 Main Catalog 1654400-1 Chapter 24 – Issued 4-2010

Receptacle Contacts

Technical Features

Wire Size Range:

0.5-3.37 mm² (AWG 20-12)

Insertion Force:

- -1 (Brass): 5.9-39 N
- -2 (Brass/Post Tin) 4.9-44 N

Extraction Force:

- -1 (Brass): 5.9-39 N
- -2 (Brass/Post Tin) 4.9-44 N

Material Thickness:

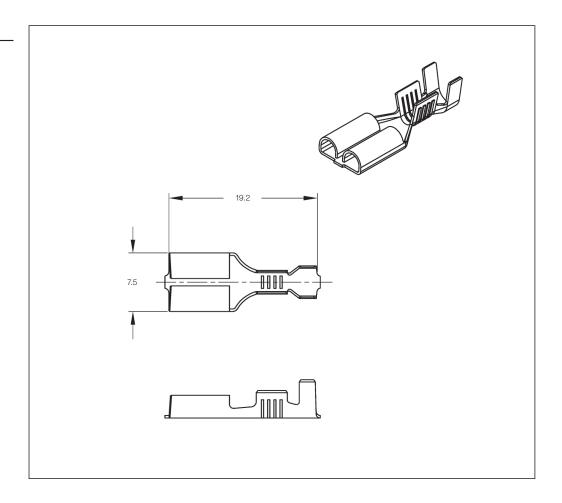
0.32 mm

Contact Material:

Brass

Contact Finish:

Tin Plating



Receptacle Contacts (for Plug)

Wire Size	e Range	Wire Insulation	Wire Insulation Material		Part Numbers				
(mm²)	(AWG)	Diameter and Finish (mm)	Strip Form	Package Quantity	Applicator	Hand Tool			
0.0.0.5	00.00	1.5–2.2	Brass	170384-1	21,000	- 722788-2	- 934678-1		
0.3-0.5	0.3–0.5 22–20	1.5-2.2	Brass, tin plated	170384-2	21,000				
0.50-2.27	20–14	0.16.0.40	Brass	170032-2	18,000	1005100.0			
0.50-2.27	20-14	2.16–3.43	Brass, tin plated	170032-5	18,000	- 1385103-2			
0.00.007 14.10	0.0.0	Brass	170258-1	15,000	701006.0				
2.00–3.37	14–12	2.9–3.8	Brass, tin plated	170258-2	15,000	- 721306-2	_		

Section Catalog 1654369-1 Issued 4-2010 Main Catalog 1654400-1 Chapter 24 – Issued 4-2010

Tab Contacts

Technical Features

Wire Size Range:

0.5-3.37 mm² (AWG 20-12)

Insertion Force:

- -1 (Brass): 5.9-39 N
- -2 (Brass/Post Tin) 4.9-44 N

Extraction Force:

- -1 (Brass): 5.9-39 N
- -2 (Brass/Post Tin) 4.9-44 N

Material Thickness:

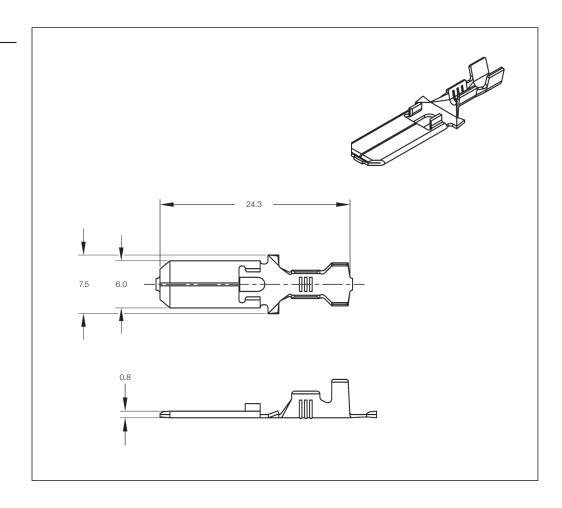
0.406 mm

Contact Material:

Brass

Contact Finish:

Tin Plating



Tab Contacts (for Cap)

Wire Siz	e Range	Wire Insulation	Material	Part Numbers				
(mm²)	(AWG)	Diameter (mm)	Diameter and Finish		Strip Form	Package Quantity	Applicator	Hand Tool
0005	00.00	1.5–2.2	Brass	170349-1	18,000	- 722787-2	- 934611-1	
0.3–0.5	22–20	1.5–2.2	Brass, pre-tin plated	170349-2	18,000			
0.50-2.27	20–14	0.1.0.4	Brass	170340-1	12,000	700700 0		
0.50-2.27	20-14	2.1–3.4	Brass, pre-tin plated	170340-3	12,000	- 722798-2		
2.00–3.37	0.00.0.07		Brass	170341-1	12,000	- 722799-2		
2.00-3.37	14–12	2.9–3.8	Brass, pre-tin plated	170341-3	12,000	- 122199-2	-	

Section Catalog 1654369-1 Issued 4-2010 Main Catalog 1654400-1 Chapter 24 – Issued 4-2010

1 Position Receptacle (Plug) Housing – Standard Type

Technical Features

 $\hbox{No. of Positions:} \\$

1 Position

 $\label{eq:Housing Material:} \textbf{Housing Material:}$

6/6 Nylon

Wire Size Range:

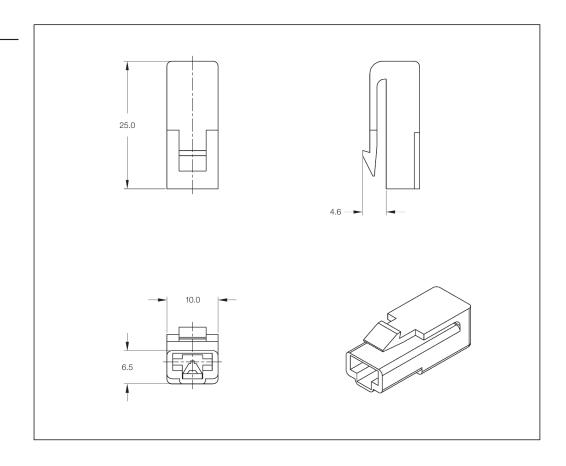
0.3-3.37 mm² (AWG 22-12)

Product Specification:

108-5153

 ${\bf Application\ Specification:}$

114-5052



1 Position Receptacle (Plug) Housing

No. of	Housing	Part Numbers				
Positions	Color	Receptacle (Plug) Housing	Package Quantity	Mating Tab (Cap) Housing	Applicable Contacts	
	Natural	172128-1		172127-1		
	Black	172128-2		172127-2	170384-1, 170384-2	
1	Blue	_	8,000	172127-5	170032-2, 170032-5	
	Yellow	172128-7		_		
	Natural	1-172128-1*		1-172127-1	_	

^{*)} UL 94 V-0 rated.

Section Catalog 1654369-1 Issued 4-2010 Main Catalog 1654400-1 Chapter 24 - Issued 4-2010

2 Position Receptacle (Plug) Housing – Standard Type

Technical Features

No. of Positions:

2 Positions

Housing Material:

6/6 Nylon

Wire Size Range:

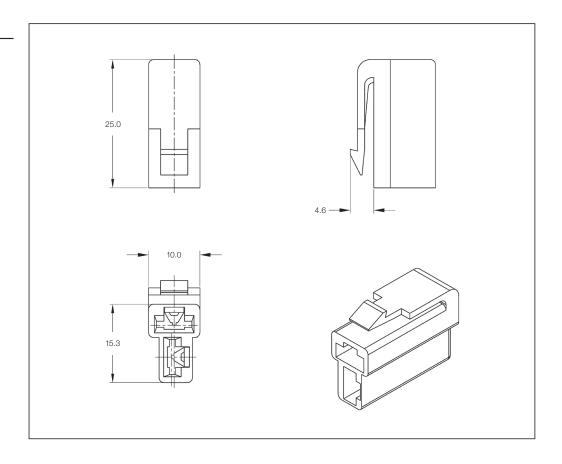
0.3-3.37 mm² (AWG 22-12)

 $\label{lem:product Specification:} \textbf{Product Specification:}$

108-5153

 ${\bf Application\ Specification:}$

114-5052



2 Position Receptacle (Plug) Housing

No. of	Havein a		Part	Numbers	
No. of Positions	Housing Color	Receptacle (Plug) Housing	Package Quantity	Mating Tab (Cap) Housing	Applicable Contacts
	Natural	172130-1		172129-1	
	Black	172130-2		172129-2	_
	Brown	_		172129-3	_
	Green	172130-4		172129-4	_
	Blue	172130-5		172129-5	
2	Gray	172130-6	5,000	_	170032-2, 170032-5
	Yellow	172130-7		_	
	Orange	172130-8		172129-8	_
	Red	_		172129-9	_
	Natural	1-172130-1*		1-172129-1*	_
	Light Gray	6-172130-6		6-172129-6	_

^{*)} UL 94 V-0 rated.

Section Catalog 1654369-1 Issued 4-2010 Main Catalog 1654400-1 Chapter 24 – Issued 4-2010

2 Position Receptacle (Plug) Housing - Panel Mount

Technical Features

No. of Positions:

2 Positions

 $\label{eq:Housing Material:} \textbf{Housing Material:}$

6/6 Nylon

Wire Size Range:

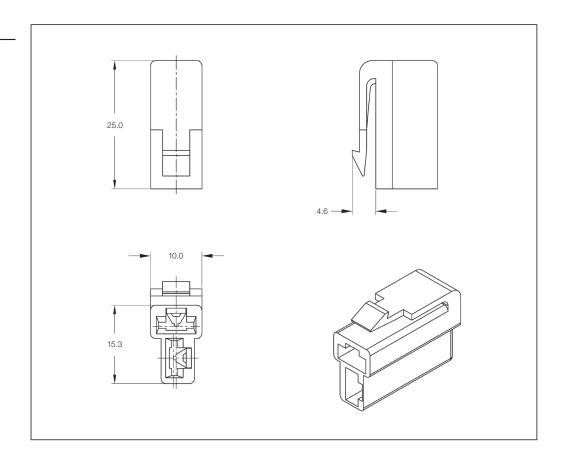
0.3-3.37 mm² (AWG 22-12)

 $\label{lem:product Specification:} \textbf{Product Specification:}$

108-5153

 ${\bf Application\ Specification:}$

114-5052



2 Position Receptacle (Plug) Housing for Panel Mount

No. of	Havein a	Part Numbers				
No. of Positions	Housing Color	Receptacle (Plug) Housing	Package Quantity	Mating Tab (Cap) Housing	Applicable Contacts	
	Natural	172130-1		172383-1		
	Black	172130-2		172383-2	_	
	Brown	_		172383-3	_	
	Green	172130-4		_	_	
	Blue	172130-5		172383-5		
2	Gray	172130-6	5,000	172383-6		
	Yellow	172130-7		172383-7		
	Orange	172130-8		172383-8	_	
	Red	_		172383-9	_	
	Natural	1-172130-1*		_	_	
	Light Gray	6-172130-6		6-172383-6	_	

^{*)} UL 94 V-0 rated.

Section Catalog 1654369-1 Issued 4-2010 Main Catalog 1654400-1 Chapter 24 – Issued 4-2010

.250 Housing Lance Connectors

3 Position Receptacle (Plug) Housing – Standard Type

Technical Features

 $\label{eq:No. of Positions:} \textbf{No. of Positions:}$

3 Positions

Housing Material:

6/6 Nylon

Wire Size Range:

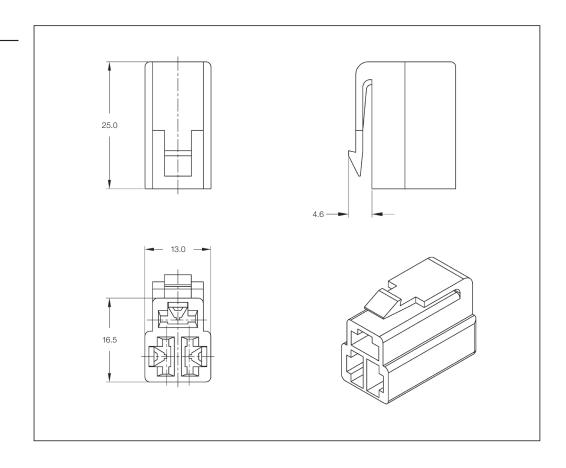
0.3-3.37 mm² (AWG 22-12)

Product Specification:

108-5153

Application Specification:

114-5052



3 Position Receptacle (Plug) Housing

No. of	Housing Color	Part Numbers				
Positions		Receptacle (Plug) Housing	Package Quantity	Mating Tab (Cap) Housing	Applicable Contacts	
	Natural	172132-1		172131-1 172131-2	- 170384-1, 170384-2 - 170032-2, 170032-5	
	Black	172132-2				
3	Green	172132-4	0.500	_		
3	Blue	172132-5	3,500	172131-5		
	Gray	-		172131-6	- 170258-1, 170258-2	
	Natural	1-172132-1*		1-172131-1*	_	

^{*)} UL 94 V-0 rated.

Section Catalog 1654369-1 Issued 4-2010 Main Catalog 1654400-1 Chapter 24 – Issued 4-2010

3 Position Receptacle (Plug) Housing - Panel Mount

Technical Features

 $\hbox{No. of Positions:} \\$

3 Positions

Housing Material:

6/6 Nylon

Wire Size Range:

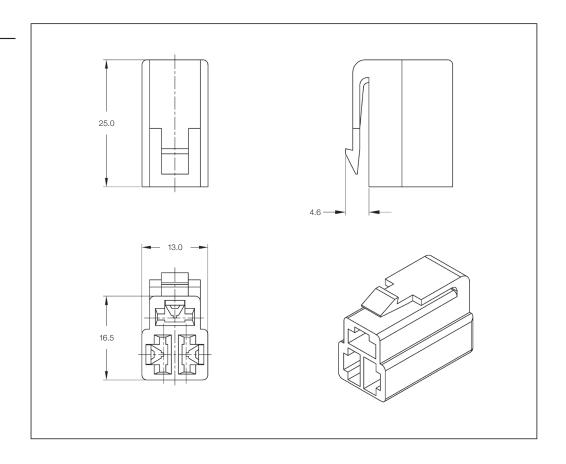
0.3-3.37 mm² (AWG 22-12)

Product Specification:

108-5153

 ${\bf Application\ Specification:}$

114-5052



3 Position Receptacle (Plug) Housing for Panel Mount

No. of Positions	Housing Color	Part Numbers				
		Receptacle (Plug) Housing	Package Quantity	Mating Tab (Cap) Housing	Applicable Contacts	
	Natural	172132-1		172384-1		
	Black	172132-2		172384-2	_	
	Brown	_		172384-3		
3	Green	172132-4	3,500	_		
	Blue	172132-5		-		
	Natural	1-172132-1		-	_	
	Light Gray	_		6-172384-6	_	

Section Catalog 1654369-1 Issued 4-2010 Main Catalog 1654400-1 Chapter 24 – Issued 4-2010

4 Position Receptacle (Plug) Housing – Standard Type

Technical Features

No. of Positions:

4 Positions

Housing Material:

6/6 Nylon

Wire Size Range:

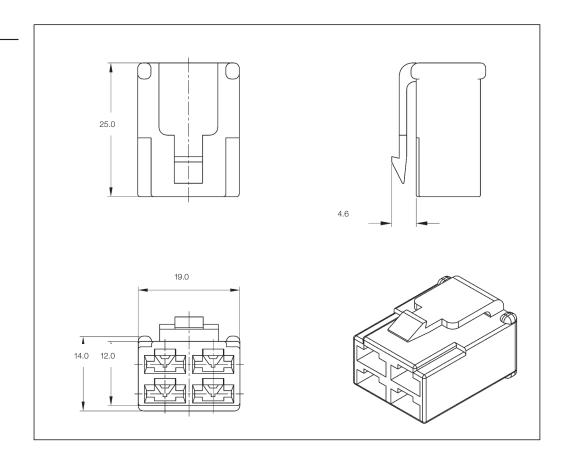
0.3-3.37 mm² (AWG 22-12)

 $\label{lem:product Specification:} \textbf{Product Specification:}$

108-5153

 ${\bf Application\ Specification:}$

114-5052



No. of	Universe				
No. of Positions	Housing Color	Receptacle (Plug) Housing	Package Quantity	Mating Tab (Cap) Housing	Applicable Contacts
	Natural	172134-1		172133-1	
	Black	172134-2		172133-2	_
	Brown	172134-3		_	- 170384-1, 170384-2 - 170032-2, 170032-5
4	Green	172134-4	3,000	172133-4	
4	Blue	172134-5	3,000	172133-5	- 170032-2, 170032-3 - 170258-1, 170258-2
	Gray	172134-6		-	— 170230-1, 170230-2 —
	Yellow	172134-7		172133-7	
	Red	172134-9		172133-9	

Section Catalog 1654369-1 Issued 4-2010 Main Catalog 1654400-1 Chapter 24 - Issued 4-2010

6 Position Receptacle (Plug) Housing – Standard Type

Technical Features

No. of Positions:

6 Positions

Housing Material:

6/6 Nylon

Wire Size Range:

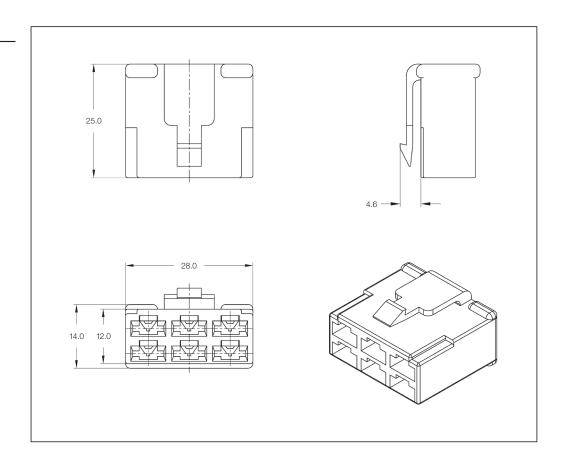
0.3-3.37 mm² (AWG 22-12)

Product Specification:

108-5153

 ${\bf Application\ Specification:}$

114-5052



No of	Haveine	Part Numbers					
No. of Positions	Housing Color	Receptacle (Plug) Housing	Package Quantity	Mating Tab (Cap) Housing	Applicable Contacts		
	Natural	171898-1		171897-1			
	Black	171898-2		171897-2	170004 1 170004 0		
0	Green	171898-4	0.000	171897-4	170384-1, 170384-2		
6	Gray	-	2,000	171897-6	- 170032-2, 170032-5		
	Yellow	171898-7		171897-7	- 170258-1, 170258-2		
	Red	171898-9		171897-9	_		

Section Catalog 1654369-1 Issued 4-2010 Main Catalog 1654400-1 Chapter 24 - Issued 4-2010

8 Position Receptacle (Plug) Housing – Standard Type

Technical Features

 $\hbox{No. of Positions:} \\$

8 Positions

Housing Material:

6/6 Nylon

Wire Size Range:

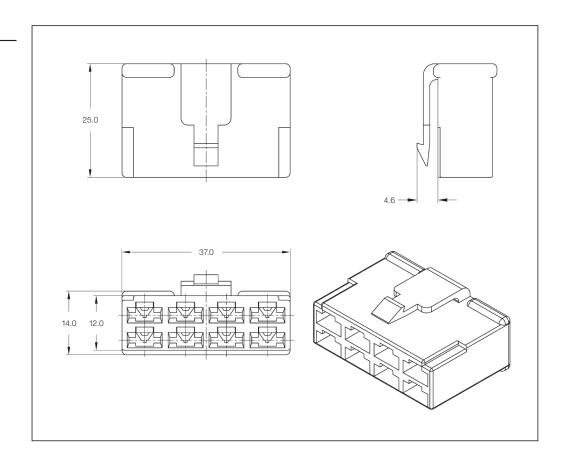
0.3-3.37 mm² (AWG 22-12)

 $\label{lem:product Specification:} \textbf{Product Specification:}$

108-5153

 ${\bf Application\ Specification:}$

114-5052



No. of Positions	Housing	Part Numbers					
	Color	Receptacle (Plug) Housing	Package Quantity	Mating Tab (Cap) Housing	Applicable Contacts		
	Natural	172136-1		172135-1	170384-1, 170384-2		
8	Black	172136-2	1,500	172135-2	170032-2, 170032-5		
	Blue	_		172135-5			

Section Catalog 1654369-1 Issued 4-2010 Main Catalog 1654400-1 Chapter 24 – Issued 4-2010

10 Position Receptacle (Plug) Housing - Standard Type

Technical Features

 $\label{eq:No. of Positions:} \textbf{No. of Positions:}$

10 Positions

Housing Material:

6/6 Nylon

Wire Size Range:

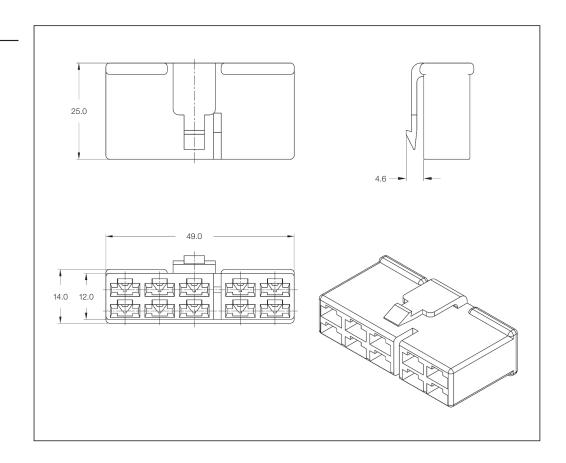
0.3-3.37 mm² (AWG 22-12)

Product Specification:

108-5153

Application Specification:

114-5052



No. of	Housing	Housing Part Numbers			
Positions	Color	Receptacle (Plug) Housing	Package Quantity		Applicable Contacts
	Natural	172138-1			170384-1, 170384-2
10		172138-2	1,500	172137-1	170032-2, 170032-5
	Black				170258-1, 170258-2

Section Catalog 1654369-1 Issued 4-2010 Main Catalog 1654400-1 Chapter 24 – Issued 4-2010

1 Position Tab (Cap) Housing – Standard Type

Technical Features

No. of Positions:

1 Position

Housing Material:

6/6 Nylon

Wire Size Range:

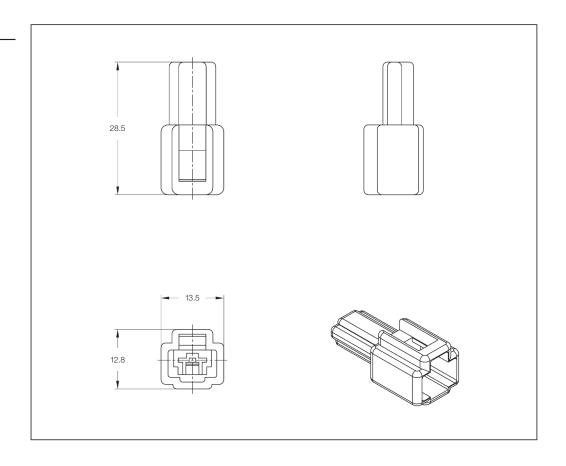
0.3-3.37 mm² (AWG 22-12)

 $\label{lem:product Specification:} \textbf{Product Specification:}$

108-5153

 ${\bf Application\ Specification:}$

114-5052



No. of	Housing	Part Numbers					
Positions	Color	Tab (Cap) Housing	Package Quantity	Mating Receptacle (Plug) Housing	Applicable Contacts		
	Natural	172127-1		172128-1			
	Black	172127-2		172128-2	170349-1, 170349-2		
1	Blue	172127-5	6,000	_	170340-1, 170340-3		
	Yellow	-		172128-7	170341-1, 170341-3		
	Natural	1-172127-1*		1-172128-1*			

^{*)} UL 94 V-0 rated.

Section Catalog 1654369-1 Issued 4-2010 Main Catalog 1654400-1 Chapter 24 – Issued 4-2010

2 Position Tab (Cap) Housing – Standard Type

Technical Features

No. of Positions:

2 Positions

Housing Material:

6/6 Nylon

Wire Size Range:

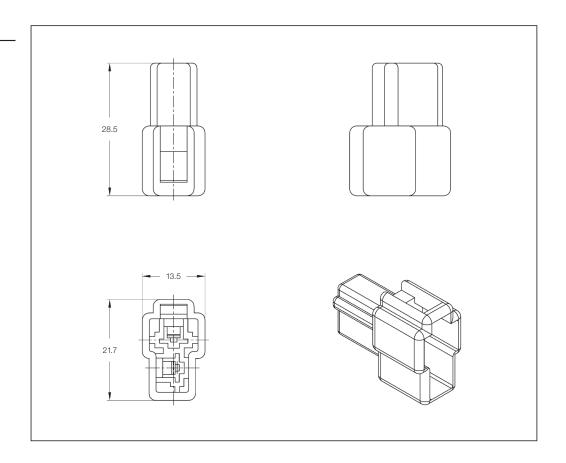
0.3-3.37 mm² (AWG 22-12)

 $\label{lem:product Specification:} \textbf{Product Specification:}$

108-5153

Application Specification:

114-5052



No. of	Harrian	Part Numbers			
No. of Positions	Housing Color	Tab (Cap) Housing	Package Quantity	Mating Receptacle (Plug) Housing	Applicable Contacts
	Natural	172129-1		172130-1	
	Black	172129-2		172130-2	
	Brown	172129-3		_	. 170349-1, 170349-2 . 170340-1, 170340-3
	Green	172129-4		172130-4	
	Blue	172129-5		172130-5	
2	Gray	_	5,000	172130-6	
	Yellow	_		172130-7	170341-1, 170341-3
	Orange	172129-8		172130-8	
	Red	172129-9		_	
	Natural	1-172129-1*		1-172130-1*	
	Light Gray	6-172129-6		6-172130-6	

^{*)} UL 94 V-0 rated.

Section Catalog 1654369-1 Issued 4-2010 Main Catalog 1654400-1 Chapter 24 – Issued 4-2010

2 Position Tab (Cap) Housing - Panel Mount

Technical Features

No. of Positions:

2 Positions

Housing Material:

6/6 Nylon

Wire Size Range:

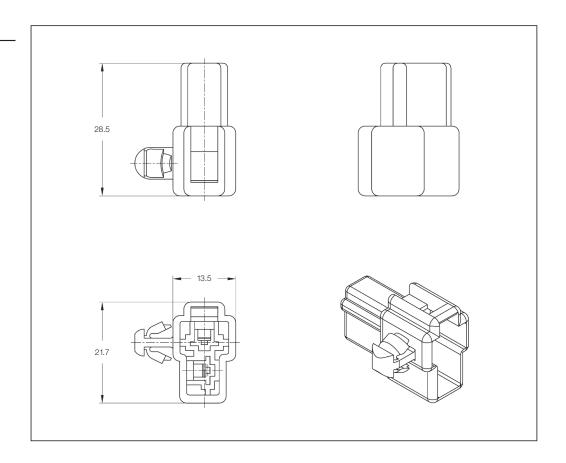
0.3-3.37 mm² (AWG 22-12)

Product Specification:

108-5153

 ${\bf Application\ Specification:}$

114-5052



2 Position Tab (Cap) Housing for Panel Mount

No. of	Harris a		Pa	rt Numbers	
No. of Positions	tions Color Tab Pa	Package Quantity	Mating Receptacle (Plug) Housing	Applicable Contacts	
	Natural	172383-1		172130-1	
	Black	172383-2		172130-2	
	Brown	172383-3		_	170349-1, 170349-2 170340-1, 170340-3
	Green	-		172130-4	
2	Blue	172383-5	3,500	172130-5	
2	Gray	172383-6	3,300	172130-6	•
	Yellow	_		172130-7	- 170341-1, 170341-3 - -
	Orange	_		172130-8	
	Red	172383-9		_	
	Light Gray	6-172383-6		6-172130-6	

Section Catalog 1654369-1 Issued 4-2010 Main Catalog 1654400-1 Chapter 24 – Issued 4-2010

3 Position Tab (Cap) Housing – Standard Type

Technical Features

No. of Positions:

3 Positions

Housing Material:

6/6 Nylon

Wire Size Range:

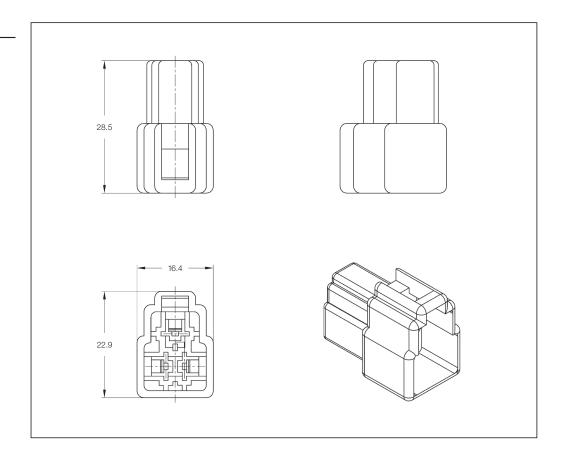
0.3-3.37 mm² (AWG 22-12)

Product Specification:

108-5153

Application Specification:

114-5052



No. of	Housing	Part Numbers					
Positions	Color	Tab (Cap) Housing	Package Quantity	Mating Receptacle (Plug) Housing	Applicable Contacts		
	Natural	172131-1		172132-1	- 170349-1, 170349-2 - 170340-1, 170340-3 - 170341-1, 170341-3		
	Black	172131-2	3,000	172132-2			
3	Green	_		172132-4			
3	Blue	172131-5		172132-5			
	Gray	172131-6		_			
	Natural	1-172131-1*		1-172132-1*			

^{*)} UL 94 V-0 rated.

Section Catalog 1654369-1 Issued 4-2010 Main Catalog 1654400-1 Chapter 24 – Issued 4-2010

3 Position Tab (Cap) Housing - Panel Mount

Technical Features

No. of Positions:

3 Positions

Housing Material:

6/6 Nylon

Wire Size Range:

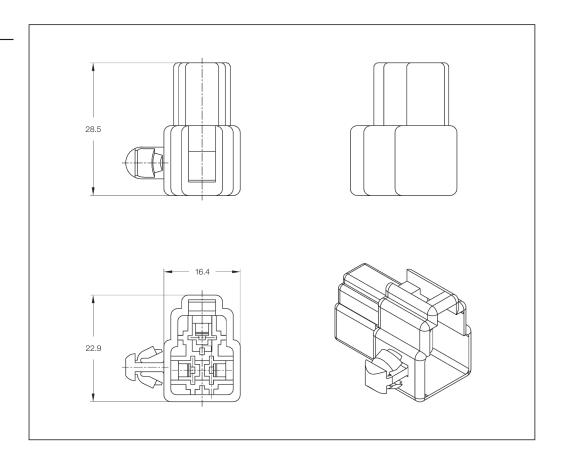
0.3-3.37 mm² (AWG 22-12)

Product Specification:

108-5153

Application Specification:

114-5052



3 Position Tab (Cap) Housing for Panel Mount

No. of	Uavaina		Pai	t Numbers	
No. of Positions	Housing Color	Tab (Cap) Housing	Package Quantity	Mating Receptacle (Plug) Housing	Applicable Contacts
	Natural	172384-1		172132-1	
	Black	172384-2		172132-2	
	Brown	172384-3		172132-3	170349-1, 170349-2 170340-1, 170340-3
	Green	_		172132-4	
3	Blue	_	2,500	172132-5	
3	Gray	_	2,500	172132-6	170340-1, 170340-3
	Orange	_		172132-8	
	Red	_		172132-9	
	Natural	_		1-172132-1*	
	Light Gray	6-172384-6		_	

^{*)} UL 94 V-0 rated.

Section Catalog 1654369-1 Issued 4-2010 Main Catalog 1654400-1 Chapter 24 – Issued 4-2010

4 Position Tab (Cap) Housing – Standard Type

Technical Features

No. of Positions:

4 Positions

Housing Material:

6/6 Nylon

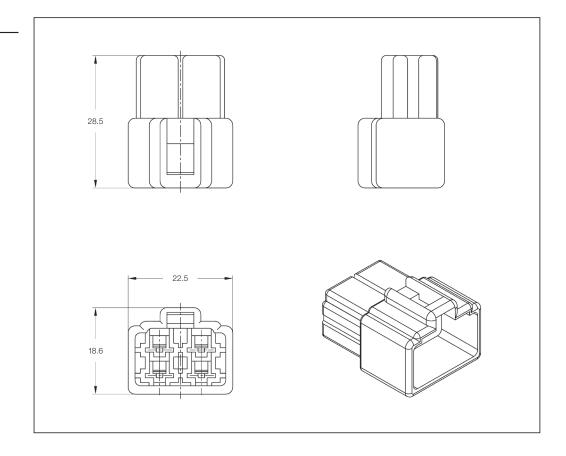
Wire Size Range:

0.3-3.37 mm² (AWG 22-12)

Product Specification:

108-5153

Application Specification: 114-5052



No. of	Harrian.	Part Numbers			
No. of Positions	Housing Color	Tab (Cap) Housing	Package Quantity	Mating Receptacle (Plug) Housing	Applicable Contacts
	Natural	172133-1		172134-1	
	Black	172133-2		172134-2	170349-1, 170349-2
	Brown	-		172134-3	
4	Green	172133-4	2,500	172134-4	
4	Blue	172133-5	2,500	172134-5	170340-1, 170340-3 170341-1, 170341-3
	Gray	_		172134-6	· 170341-1, 170341-3 ·
	Yellow	172133-7		172134-7	
	Red	172133-9		172134-9	

Section Catalog 1654369-1 Issued 4-2010 Main Catalog 1654400-1 Chapter 24 – Issued 4-2010

6 Position Tab (Cap) Housing – Standard Type

Technical Features

 $\hbox{No. of Positions:} \\$

6 Positions

Housing Material:

6/6 Nylon

Wire Size Range:

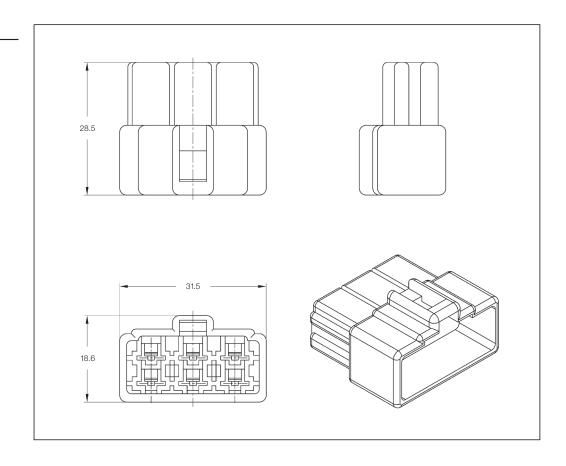
0.3-3.37 mm² (AWG 22-12)

 $\label{lem:product Specification:} \textbf{Product Specification:}$

108-5153

 ${\bf Application\ Specification:}$

114-5052



No. of	Hi	Part Numbers			
No. of Positions	Housing Color	Tab (Cap) Housing	Package Quantity	Mating Receptacle (Plug) Housing	Applicable Contacts
	Natural	171897-1		171898-1	
	Black	171897-2		171897-2	170349-1, 170349-2
0	Green	171897-4	4.500	171898-4	
6	Gray	171897-6	1,500	_	170340-1, 170340-3
	Yellow	171897-7		171898-7	170341-1, 170341-3
	Red	171897-9		171898-9	

Section Catalog 1654369-1 Issued 4-2010 Main Catalog 1654400-1 Chapter 24 – Issued 4-2010

8 Position Tab (Cap) Housing – Standard Type

Technical Features

 $\label{eq:No. of Positions:} \textbf{No. of Positions:}$

8 Positions

Housing Material:

6/6 Nylon

Wire Size Range:

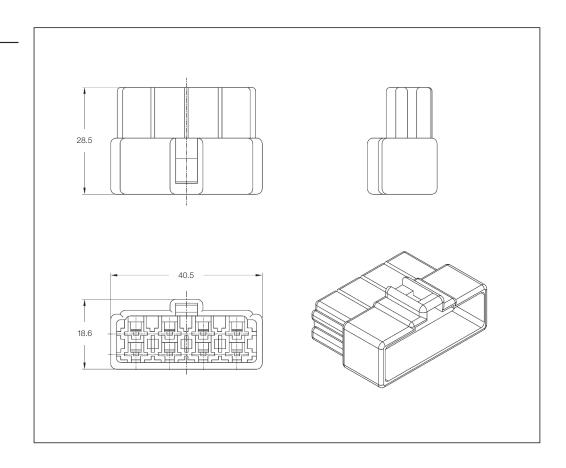
0.3-3.37 mm² (AWG 22-12)

Product Specification:

108-5153

Application Specification:

114-5052



No. of	Ususina	Part Numbers					
Positions	Housing Color	Tab (Cap) Housing	Package Quantity	Mating Receptacle (Plug) Housing	Applicable Contacts		
	Natural	172135-1		172136-1	170349-1, 170349-2		
8	Black	172135-2	1,300	172136-2	170340-1, 170340-3		
	Blue	172135-5		-	170341-1, 170341-3		

Section Catalog 1654369-1 Issued 4-2010 Main Catalog 1654400-1 Chapter 24 – Issued 4-2010

10 Position Tab (Cap) Housing - Standard Type

Technical Features

 $\label{eq:No. of Positions:} \textbf{No. of Positions:}$

10 Positions

Housing Material:

6/6 Nylon

Wire Size Range:

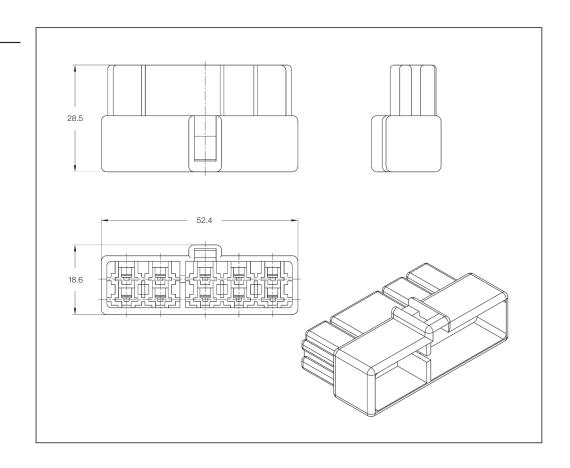
0.3-3.37 mm² (AWG 22-12)

 $\label{lem:product Specification:} \textbf{Product Specification:}$

108-5153

Application Specification:


114-5052



No. of	Unvoine	Part Numbers					
No. of Positions	Housing Color	Tab (Cap) Housing	Package Quantity	Mating Receptacle (Plug) Housing	Applicable Contacts		
	Natural	172137-1		172138-1	170384-1, 170384-2		
10			1,000		170032-2, 170032-5		
	Black	-		172138-2	170258-1, 170258-2		

FASTON Terminals and Connectors

Engineering Notes



Section Catalog 1654369-1 Issued 4-2010 Main Catalog 1654400-1 Chapter 24 - Issued 4-2010

1 Position Receptacle (Plug) Housing – Interlock Type

Technical Features

No. of Positions:

1 Position

Housing Material:

6/6 Nylon

Wire Size Range:

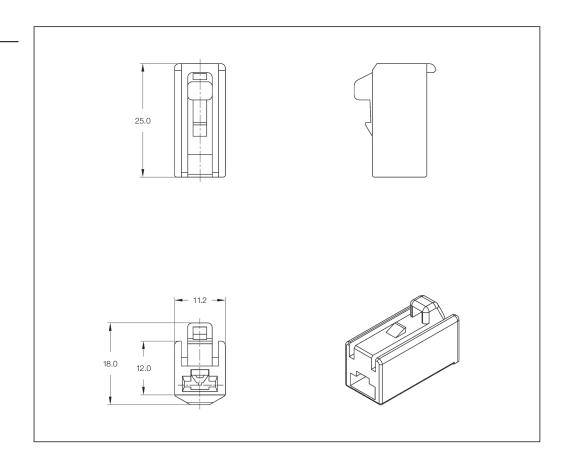
0.3-3.37 mm² (AWG 22-12)

Product Specification:

108-5169

 ${\bf Application\ Specification:}$

114-5052



No. of	Harrian.	Part Numbers						
No. of Positions	Housing Color	Receptacle (Plug) Housing	Package Quantity	Mating Tab (Cap) Housing	Applicable Contacts			
	Natural	172216-1		172215-1	170004 1 170004 0			
4	Black	_	5.000	172215-2	170384-1, 170384-2170032-2, 170032-5			
ı	Brown	_	5,000	172215-3	- 170032-2, 170032-3 - 170258-1, 170258-2			
	Blue	_		172215-5	– 170236-1, 170236-2			

Section Catalog 1654369-1 Issued 4-2010 Main Catalog 1654400-1 Chapter 24 – Issued 4-2010

2 Position Receptacle (Plug) Housing - Interlock Type

Technical Features

 $\label{eq:No. of Positions:} \textbf{No. of Positions:}$

2 Positions

Housing Material:

6/6 Nylon

Wire Size Range:

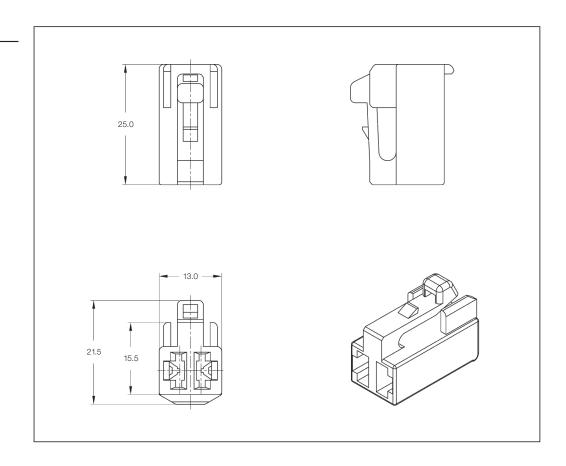
0.3-3.37 mm² (AWG 22-16)

Product Specification:

108-5169

 ${\bf Application\ Specification:}$

114-5052



No. of	Housing	Part Numbers			
Positions	Color	Receptacle (Plug) Housing	Package Quantity	Mating Tab (Cap) Housing	Applicable Contacts
	Natural	172218-1		172217-1	170384-1, 170384-2
2			4,000		- 170032-2, 170032-5
	Natural	172218-2		172217-2	170258-1, 170258-2

FASTON Terminals and Connectors

Section Catalog 1654369-1 Issued 4-2010 Main Catalog 1654400-1 Chapter 24 - Issued 4-2010

.250 Housing Lance Connectors

3 Position Receptacle (Plug) Housing - Interlock Type

Technical Features

 $\hbox{No. of Positions:} \\$

3 Positions

Housing Material:

6/6 Nylon

Wire Size Range:

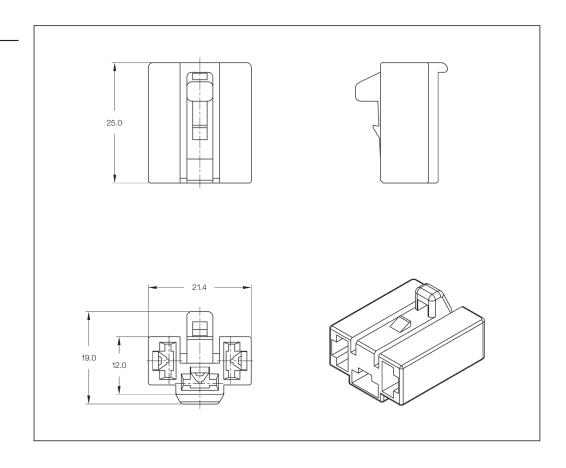
0.3-3.37 mm² (AWG 22-12)

Product Specification:

108-5169

 ${\bf Application\ Specification:}$

114-5052



No. of	Univalent	Part Numbers					
Positions	Housing Color	Receptacle (Plug) Housing	Package Quantity	Mating Tab (Cap) Housing	Applicable Contacts		
	Natural	172220-1		172219-1	170384-1, 170384-2		
3			3,000		- 170032-2, 170032-5		
	Natural	1-172220-1*		-	170258-1, 170258-2		

^{*)} UL 94 V-0 rated.

Section Catalog 1654369-1 Issued 4-2010 Main Catalog 1654400-1 Chapter 24 – Issued 4-2010

3 Position Receptacle (Plug) Housing – Interlock Type for Panel Mount

Technical Features

No. of Positions:

3 Positions

Housing Material:

6/6 Nylon

Wire Size Range:

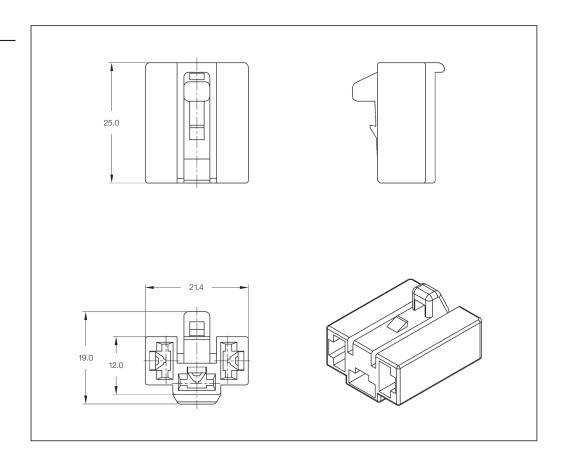
0.3-3.37 mm² (AWG 22-12)

Product Specification:

108-5169

 ${\bf Application\ Specification:}$

114-5052



3 Position Receptacle (Plug) Housing for Panel Mount

No. of	Housing	Part Numbers			
Positions	Housing Color	Receptacle (Plug) Housing	Package Quantity	Mating Tab (Cap) Housing	Applicable Contacts
					170384-1, 170384-2
3	Natural	172220-1	3,000	172387-1	170032-2, 170032-5
					170258-1, 170258-2

Section Catalog 1654369-1 Issued 4-2010 Main Catalog 1654400-1 Chapter 24 – Issued 4-2010

4 Position Receptacle (Plug) Housing - Interlock Type

Technical Features

No. of Positions:

4 Positions

Housing Material:

6/6 Nylon

Wire Size Range:

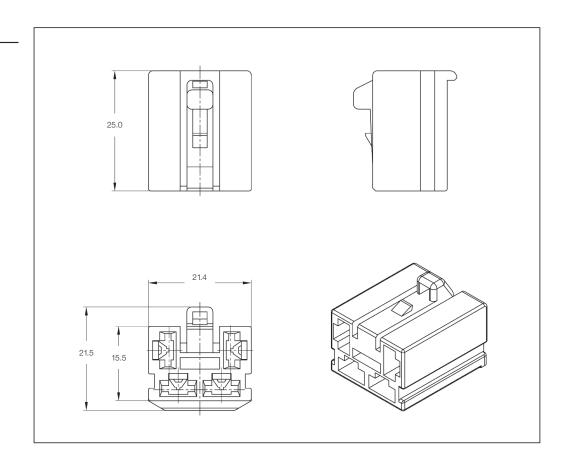
0.3-3.37 mm² (AWG 22-12)

Product Specification:

108-5169

Application Specification:

114-5052



No. of	Hausing		Part Numbers		
Positions	Housing Color	Receptacle (Plug) Housing	Package Quantity	Mating Tab (Cap) Housing	Applicable Contacts
					170384-1, 170384-2
4	Natural	172222-1	2,000	172221-1	170032-2, 170032-5
					170258-1, 170258-2

Section Catalog 1654369-1 Issued 4-2010 Main Catalog 1654400-1 Chapter 24 – Issued 4-2010

9 Position Receptacle (Plug) Housing – Interlock Type

Technical Features

 $\label{eq:No. of Positions:} \textbf{No. of Positions:}$

9 Positions

Housing Material:

6/6 Nylon

Wire Size Range:

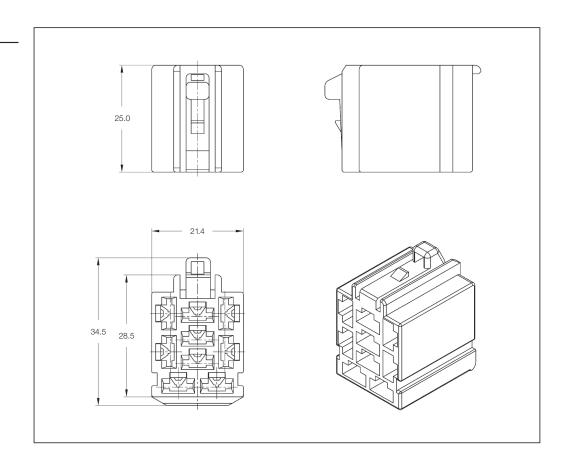
0.3-3.37 mm² (AWG 22-12)

Product Specification:

108-5169

 ${\bf Application\ Specification:}$

114-5052



No of	Universe		Part	art Numbers	
No. of Positions	Housing Color	Receptacle (Plug) Housing	Package Quantity	Mating Tab (Cap) Housing	Applicable Contacts
					170384-1, 170384-2
9	Natural	172228-1	1,500	172227-1	170032-2, 170032-5
					170258-1, 170258-2

Section Catalog 1654369-1 Issued 4-2010 Main Catalog 1654400-1 Chapter 24 – Issued 4-2010

1 Position Tab (Cap) Housing - Interlock Type

Technical Features

No. of Positions:

1 Position

Housing Material:

6/6 Nylon

Wire Size Range:

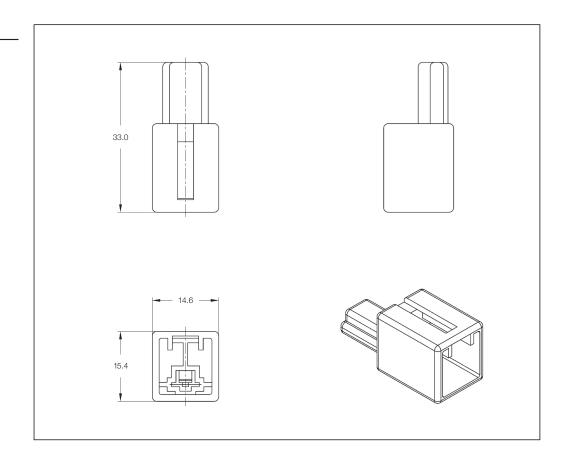
0.3-3.37 mm² (AWG 22-12)

Product Specification:

108-5169

 ${\bf Application\ Specification:}$

114-5052



No. of	Hausing	Part Numbers						
Positions	Housing Color	Tab (Cap) Housing	Package Quantity	Mating Receptacle (Plug) Housing	Applicable Contacts			
					170349-1, 170349-2			
1	Natural	172215-1	4,000	172216-1	170340-1, 170340-3			
					170341-1, 170341-3			

Section Catalog 1654369-1 Issued 4-2010 Main Catalog 1654400-1 Chapter 24 – Issued 4-2010

2 Position Tab (Cap) Housing - Interlock Type

Technical Features

 $\label{eq:No. of Positions:} \textbf{No. of Positions:}$

2 Positions

Housing Material:

6/6 Nylon

Wire Size Range:

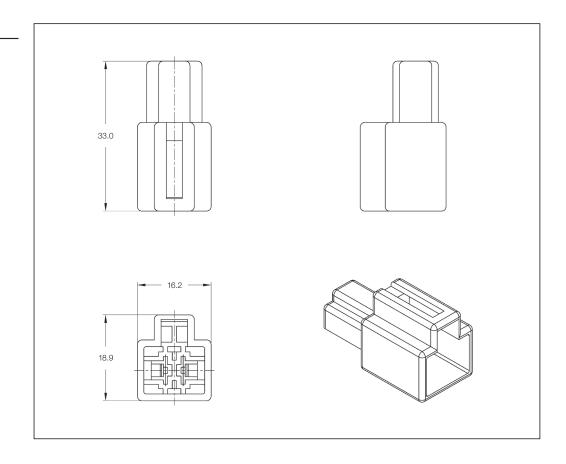
0.3-3.37 mm² (AWG 22-12)

 ${\bf Product\ Specification:}$

108-5169

Application Specification:

114-5052



No. of	Unvoine	Part Numbers					
No. of Positions	Housing Color	Tab (Cap) Housing	Package Quantity	Mating Receptacle (Plug) Housing	Applicable Contacts		
	Natural	172217-1		172218-1	170349-1, 170349-2		
2			2,500		170340-1, 170340-3		
	Black	172217-2		172218-2	170341-1, 170341-3		

Section Catalog 1654369-1 Issued 4-2010 Main Catalog 1654400-1 Chapter 24 – Issued 4-2010

3 Position Tab (Cap) Housing - Interlock Type

Technical Features

 $\hbox{No. of Positions:} \\$

3 Positions

Housing Material:

6/6 Nylon

Wire Size Range:

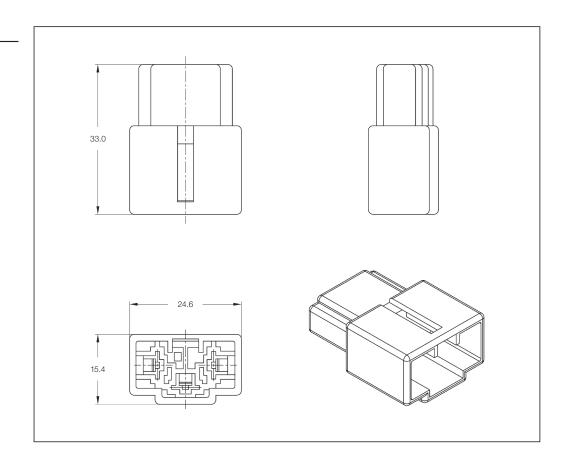
0.3-3.37 mm² (AWG 22-12)

Product Specification:

108-5169

 ${\bf Application\ Specification:}$

114-5052



No. of	Housing		Part Numbers			
Positions	Housing Color	Tab (Cap) Housing	Package Quantity	Mating Receptacle (Plug) Housing	Applicable Contacts	
					170349-1, 170349-2	
3	Natural	172219-1	2,000	172220-1	170340-1, 170340-3	
					170341-1, 170341-3	

Section Catalog 1654369-1 Issued 4-2010 Main Catalog 1654400-1 Chapter 24 – Issued 4-2010

3 Position Tab (Cap) Housing - Interlock Type for Panel Mount

Technical Features

No. of Positions:

3 Positions

Housing Material:

6/6 Nylon

Wire Size Range:

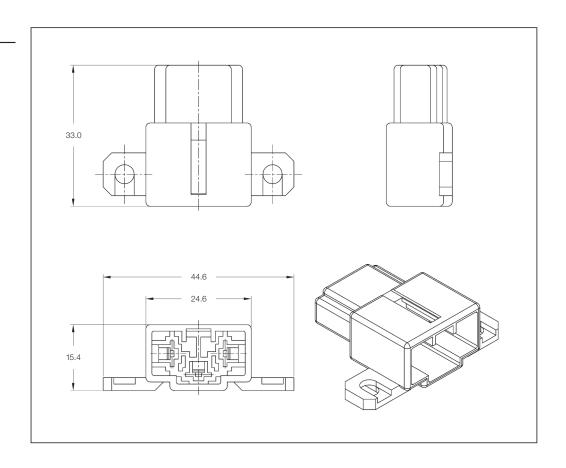
0.3-3.37 mm² (AWG 22-12)

Product Specification:

108-5169

 ${\bf Application\ Specification:}$

114-5052



3 Position Tab (Cap) Housing for Panel Mount

No. of	Uassaina		Part Numbers			
Positions	Housing Color	Tab (Cap) Housing	Package Quantity	Mating Receptacle (Plug) Housing	Applicable Contacts	
					170349-1, 170349-2	
3	Natural	172387-1	1,500	172220-1	170340-1, 170340-3	
					170341-1, 170341-3	

Section Catalog 1654369-1 Issued 4-2010 Main Catalog 1654400-1 Chapter 24 – Issued 4-2010

4 Position Tab (Cap) Housing - Interlock Type

Technical Features

No. of Positions:

4 Positions

Housing Material:

6/6 Nylon

Wire Size Range:

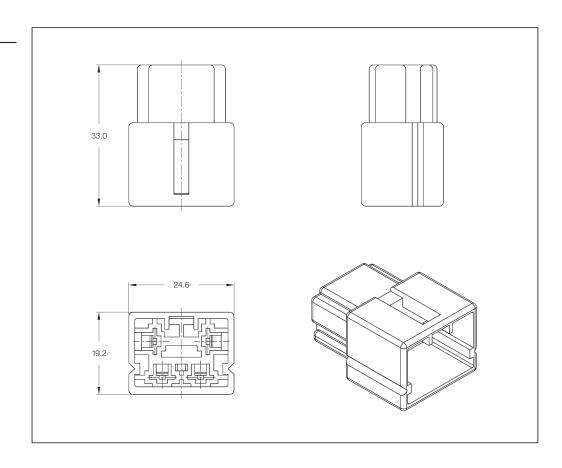
0.3-3.37 mm² (AWG 22-12)

 $\label{lem:product Specification:} \textbf{Product Specification:}$

108-5169

Application Specification:

114-5052



No. of	Hausing	Part Numbers						
Positions	Housing Color	Tab (Cap) Housing	Package Quantity	Mating Receptacle (Plug) Housing	Applicable Contacts			
					170349-1, 170349-2			
4	Natural	172221-1	1,500	172222-1	170340-1, 170340-3			
					170341-1, 170341-3			

Section Catalog 1654369-1 Issued 4-2010 Main Catalog 1654400-1 Chapter 24 – Issued 4-2010

9 Position Tab (Cap) Housing - Interlock Type

Technical Features

No. of Positions:

9 Positions

Housing Material:

6/6 Nylon

Wire Size Range:

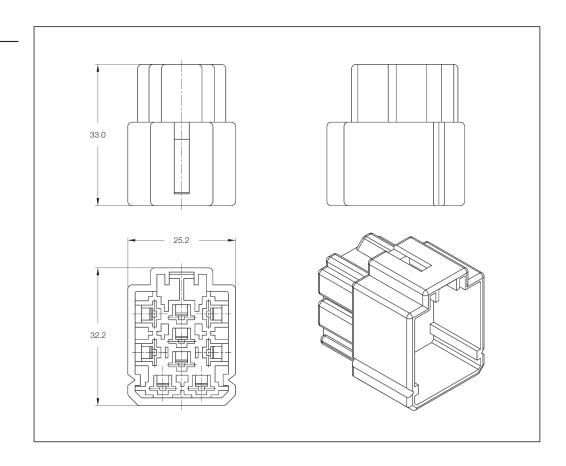
0.3-3.37 mm² (AWG 22-12)

 $\label{lem:product Specification:} \textbf{Product Specification:}$

108-5169

Application Specification:

114-5052



No. of Positions	Housing Color	Part Numbers			
		Tab (Cap) Housing	Package Quantity	Mating Receptacle (Plug) Housing	Applicable Contacts
9	Natural	172227-1	800	172228-1	170349-1, 170349-2
					170340-1, 170340-3
					170341-1, 170341-3