multicomp PRO



Features:

- · Silicon epitaxial planar diode
- High speed switching diode
- 500mW power dissipation
- These diodes are also available in glass case DO-34. Mini-MELF

Mechanical Data:

- Case: DO-35, glass case
- Polarity: Colour band denotes cathode
- Weight: 0.004oz, 0.13g

Maximum Ratings and Electrical Characteristics:

Ratings at 25°C ambient temperature unless otherwise specified.

| Characteristics | 1N4148-T | Units | | |
|---|----------|-------------|----|--|
| Reverse voltage | Vr | 75 | V | |
| Peak reverse voltage | Vrm | 100 | V | |
| Average forward rectified current half wave rectification with resist. load at $T_A=25^{\circ}C$ and $f \ge 50Hz$ | lav | 150 | mA | |
| Forward surge current at t <1s and TJ =25°C | lfsm | 500 | mA | |
| Power dissipation at T _A =25°C (Note 1) | Ptot | 500 | mW | |
| Junction temperature | TJ | 175 | °C | |
| Storage temperature range | Tstg | -55 to +175 | °C | |

Note

(1) Valid provided that leads at a distance of 8mm from case are kept at ambient temperature.

Electrical Characteristics:

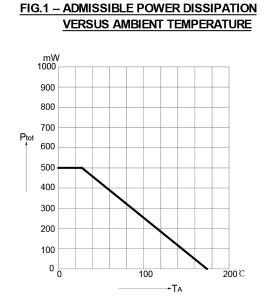
| Characteristics | | Min. | Тур. | Max. | Units |
|---|------|--------|--------|---------------|----------------|
| Forward voltage at IF=10mA | VF | - | - | 1 | V |
| Leakage current at VR=20V at VR=75V at VR=20V TJ =150 | lr | - - | - - | 25 5 50 | nA μA μA |
| Capacitance at VF=VR=0V | СJ | - | - | 4 | pF |
| Voltage rise when switching on tested with 50mA pulses tp=0.1µs. Rise time <30ns. fp=5 to 100kHz | Vfr | - | - | 2.5 | V |
| Reverse recovery time from IF=10mA to IR=1mA V_R =6V. RL=100 Ω | trr | - | - | 4 | ns |
| Thermal resistance junction to ambient (Note 1) | Reja | | | 350 | k/W |
| Rectification efficiency at 100MHz, VRF=2V | ηv | 0.45 | - | - | - |

Note

(1) Valid provided that leads at a distance of 8mm from case are kept at ambient temperature.

Newark.com/multicomp-pro Farnell.com/multicomp-pro Element14.com/multicomp-pro





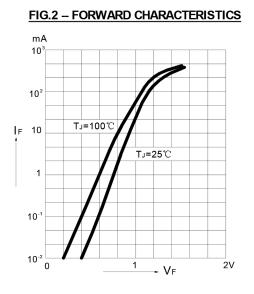


FIG.3 - ADMISSIBLE REPETITIVE PEAK FORWARD CURRENT VERSUS PULSE DURATION

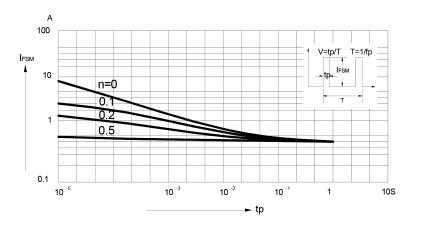
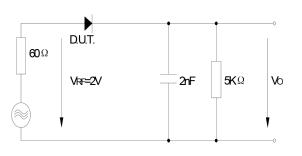


FIG.4 – RECTIFICATION EFFICIENCY MEASUREMENT CIRCUIT

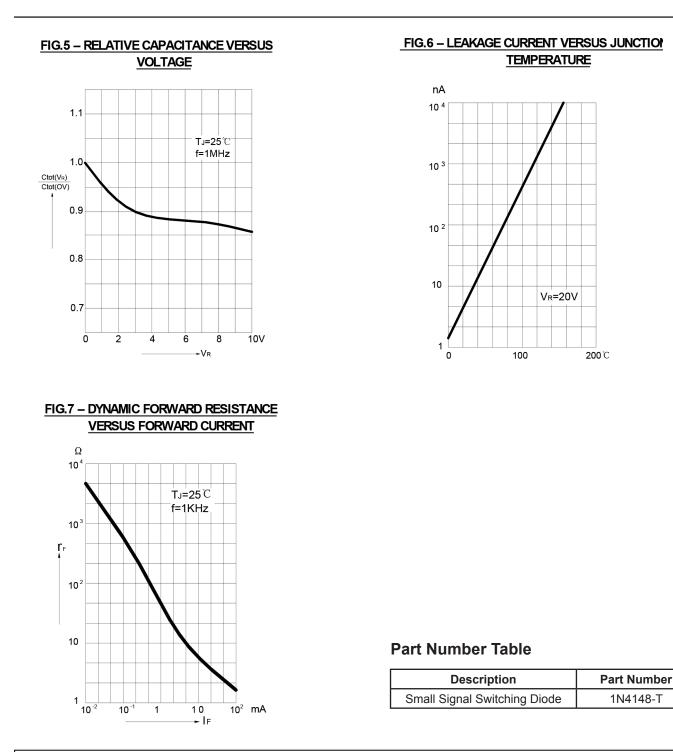


Newark.com/multicomp-pro Farnell.com/multicomp-pro Element14.com/multicomp-pro



Small Signal Switching Diode

multicomp PRO



Important Notice : This data sheet and its contents (the "Information") belong to the members of the AVNET group of companies (the "Group") or are licensed to it. No licence is granted for the use of it other than for information purposes in connection with the products to which it relates. No licence of any intellectual property rights is granted. The Information is subject to change without notice and replaces all data sheets previously supplied. The Information supplied is believed to be accurate but the Group assumes no responsibility for its accuracy or completeness, any error in or omission from it or for any use made of it. Users of this data sheet should check for themselves the Information and the suitability of the products for their purpose and not make any assumptions based on information included or omitted. Liability for loss or damage resulting from any reliance on the Information or use of it (including liability resulting from negligence or where the Group was aware of the possibility of such loss or damage arising) is excluded. This will not operate to limit or restrict the Group's liability for death or personal injury resulting from its negligence. Multicomp Pro is the registered trademark of Premier Farnell Limited 2019.

Newark.com/multicomp-pro Farnell.com/multicomp-pro Element14.com/multicomp-pro

