

SUNON

SPECIFICATION FOR APPROVAL

CUSTOMER:

MOTOR TYPE : MAGLEV Fan & Blower by SUMON

DESCRIPTION: MagLev Motor Fan

DIMENSIONS : 80X80X25 mm

MODEL : PF80251V2-10000-A99

SUNON SPEC. NO. : D08059150G-01

CUSTOMER :

APPROVAL NO.

APPROVED BY

CUSTOMER (AUTHORIZED)

						SPEC.NO	D08059150G-01
	yo-		ız alla			ISSUE DATE	07.26.2017
DRAWN	Kung CH1 07/26	CHECKED Kelly Chin-Jung	Kelly Chin-Jung	APPROVED	Gavinlee	EDITION	0
						REVISION DATE	
					E.SPEC	E11400311	

建準電機工業股份有限公司

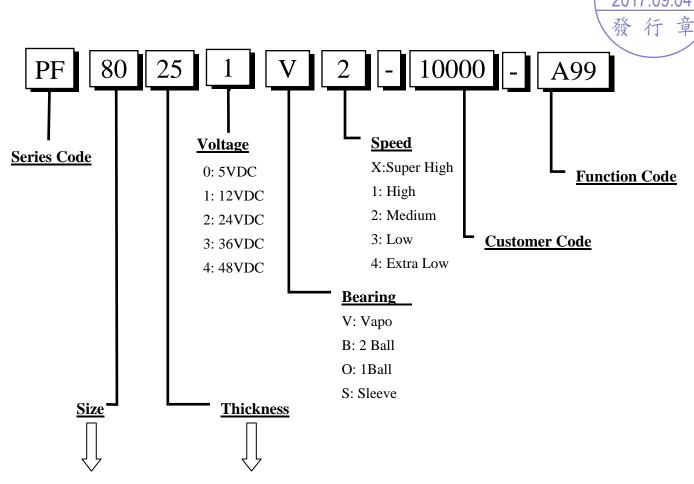
SUNONWEALTH ELECTRIC MACHINE INDUSTRY CO., LTD.

NO. 30, LN. 296, XINYA RD., QIANZHEN DIST., TEL:886-7-8135888

KAOHSIUNG CITY 80673, TAIWAN (R.O.C) FAX:886-7-8230505/8230606/8231010

URL:http://www.sunon.com E-mail: sunon@email.sunon.com.tw

I. MODEL NUMBERING SYSTEM



編碼	尺寸(mm)	編碼	尺寸(mm)	編碼	尺寸(mm)	編碼	尺寸(mm)
01~09	01~09	A0~A9	100~109	K0~K9	200~209	V0~V9	300~309
10~19	10~19	B0~B9	110~119	L0~L9	210~219	W0~W9	310~319
20~29	20~29	C0~C9	120~129	M0~M9	220~229	X0~X9	320~329
30~39	30~39	D0~D9	130~139	N0~N9	230~239	Y0~Y9	330~339
40~49	40~49	E0~E9	140~149	P0~P9	240~249	Z0~Z9	340~349
50~59	50~59	F0~F9	150~159	Q0~Q9	250~259		
60~69	60~69	G0~G9	160~169	R0~R9	260~269		
70~79	70~79	H0~H9	170~179	S0~S9	270~279		
80~89	80~89	I0~I9	180~189	T0~T9	280~289		
90~99	90~99	J0~J9	190~199	U0~U9	290~299		

II. SPECIFICATION



1. MECHANICAL CHARACTERISTIC

MOTOR DESIGN	Single phase, 4-poles Brushless DC motor
BEARING SYSTEM	Vapo bearing system
DIMENSIONS	See Page 6
MATERIALS OF FRAME	Thermoplastic PBT of UL 94V-0
MATERIALS OF FAN BLADE	Thermoplastic PBT of UL 94V-0
DIRECTION OF ROTATION	Counter-clockwise viewed from front of fan blade
MOUNTING HOLES	Diameter 4.3 mm in 8 holes
WEIGHT	91 g

2. ELECTRIC CHARACTERISTIC

RATED VOLTAGE	12 VDC
RATED CURRENT	240 mA / MAX. 276 mA
RATED POWER CONSUMPTION	2.88 WATTS / MAX. 3.32 WATTS
SAFETY POWER CONSUMPTION	3.12 WATTS
OPERATING VOLTAGE RANGE	6 ~ 13.8 VDC
STARTING VOLTAGE	6 VDC (25 deg. C POWER ON/OFF)
OPERATING TEMPERATURE RANGE	-10 to + 70 deg. C
STORAGE TEMPERATURE RANGE	-40 to + 70 deg. C



	2011
RATED SPEED	4500 RPM ± 10% at rated voltage
AIR FLOW	57 CFM
STATIC PRESSURE	0.35 Inch-H ₂ O
ACOUSTIC NOISE	43.1 dB(A)
AIR FLOW V.S. PRESSURE	See Page 5
INSULATION CLASS	UL Class A
INSULATION RESISTANCE PLASTIC HOUSING	10M ohm at 500 VDC between internal stator and lead wire (+)
DIELECTRIC STRENGTH	Applied AC 500 V for one minute or AC 600 V for 2 Seconds between housing and lead wire (+)
LIFE EXPECTANCY	60,000 hrs at 40 deg. C, 65% humidity, 90% CL.
PROTECTION	Note: In a situation where the fan is locked by an external force while the electricity is on, an increase in coil temperature will be prevented by temporarily turning off the electrical power to the motor. The fan will automatically restart when the locked rotor condition is released. Polarity Protection

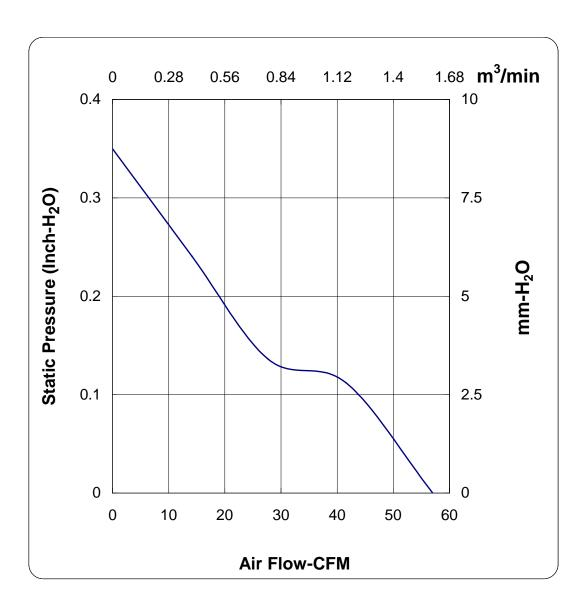
4. SAFETY

SAFETY	UL	CUR	TUV	СЕ	
NO.	E77551	E77551	✓	✓	



MODEL: PF80251V2-10000-A99

PERFORMANCE CURVES

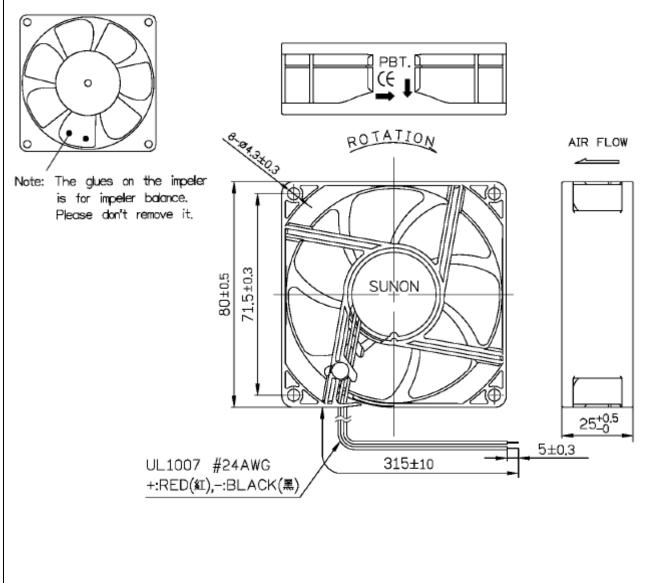




DIMENSIONS

Screw Type	Torrere	Screw Spec		
(Pan head)	Torque	Size	Standard	
Machine screw	3∼4 Kgf-cm	M4.0	JIS B1111-1974	
Self-tapping screw	5∼6 Kgf-cm	§ 5.0	JIS B1122 Type 2	

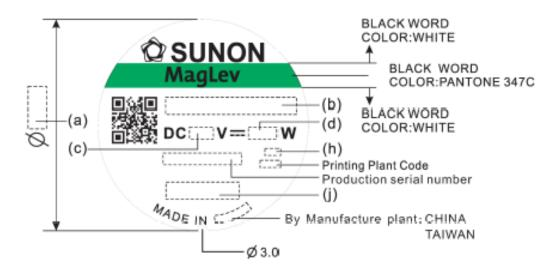
Note: SUNON recommends the screw and torque as above. Please contact SUNON, if any new requirement is requested.



UNIT: mm



LABEL



(a)Dimension	(b)Model Name	(c)Voltage	(d)Power Consumption	(h)Protection
30	PF80251V2-10000-A99	12	3.12	EP

(i)Safety
CD (THE ALL CLU)
CE/TUV/UL+CUR

1.English font type: Swis721 Series & Switzerland Narrow, Chinese font type: 超研澤中明簡體.

2.Safety(CE/TUV/UL+CUR)



III. OTHER SPECIFIED TESTING

The following is a general description of certain tests that are performed on representative SUNON fans. Nothing in this document is intended to suggest that these tests are performed on every model of SUNON fan. Moreover, the descriptions that follow each test are meant only to provide a general explanation of each test. If you would like a more detailed explanation as to any test identified in this Section, SUNON can provide such an explanation upon request.

1. DROP PROOF TEST

Fans are packaged in a standard size shipping box and are dropped to the ground from certain heights and angles depending on the weight of the particular box.

2. HUMIDITY PROOF TEST

The fan is operated for 96 continuous hours in an environment with humidity of 90% to 95% RH at $60^{\circ}\text{C} \pm 2^{\circ}\text{C}$.

3. VIBRATION PROOF TEST

Vibration with an amplitude 2mm and a frequency of 5-55-5hz is applied in all 3 directions (X,Y,Z), in cycles of 1 hour each, for a total vibration time of 3hours.

4. THERMAL CYCLING TEST

The fan is operated in a testing chamber for 50 cycles. In each cycle, the temperature is gradually increased from -10°C to 70°C for 90 minutes, and subsequently operated at 70°C for 120 minutes. The temperature is then gradually decreased from 70°C to -10°C for 90 minutes, and subsequently operated at -10°C for 120 minutes.

5. SHOCK PROOF TEST

100G of force is applied in the 3 directions (X,Y, and Z) for 2 milliseconds each.

6. LIFE EXPECTANCY

The "Life Expectancy" of SUNON fans is determined in SUNON's reliability test laboratory by using temperature chambers. The "Life Expectancy" of this fan has not been evaluated for use in combination with any end application. Therefore, the Life Expectancy Test Reports (L10 and MTTF Report) that relate to this fan are only for reference.

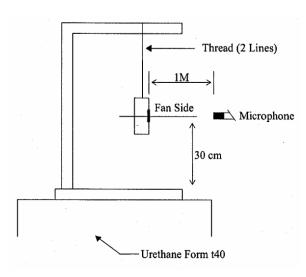
IV. CHARACTERISTIC DEFINITION

The following is a general description of certain tests that are performed on representative SUNON fans in order to determine the specifications of the fan. Nothing in this document is intended to suggest that these tests are performed on every model of SUNON fan. Moreover, the descriptions that follow each test are meant only to provide a general explanation of each test. If you would like a more detailed explanation as to any test identified in this Section, SUNON can provide such an explanation upon request.



1. ACOUSTICAL NOISE

Measured in a semi-anechoic chamber with background noise level below 15dB(A).



1 METER FROM MICROPHONE TO FAN INTAKE

The fan is running in free air under shaft horizontal condition with the microphone at distance of one meter from the fan intake.

2. INPUT POWER

Measured after continuous 10 minute operation at rated voltage in clean air (STATIC PRESSURE=0), and at ambient temperature of 25 degrees C under shaft horizontal condition.

3. RATED CURRENT

Measured after continuous 10 minute operation at rated voltage in clean air (STATIC PRESSURE=0), and at ambient temperature of 25 degrees C under shaft horizontal condition.

4. RATED SPEED

Measured after continuous 10 minute operation at rated voltage in clean air (STATIC PRESSURE=0), and at ambient temperature of 25 degrees C under shaft horizontal condition.



5. STARTING VOLTAGE

Measured the voltage which enables to start the fan in the clean air (static pressure = 0) by switching on at the voltage under shaft horizontal condition. It is not at continuously increasing voltage adjustment.

6. LOCKED ROTOR CURRENT

Measured immediately after the fan blade is locked.

7. AIR FLOW AND STATIC PRESSURE

The performance specification of air flow and static pressure shown in this specification for approval is measured using the exhaust method. A double chamber is used in accordance with AMCA 210 standard or DIN 24163 specification . The values are recorded when the fan speed has stabilized at rated voltage.

8. INSULATION RESISTANCE

- 1. PLASTIC HOUSING:
 - (1) Measured between internal stator and lead wire(+).
 - (2) Measured between housing and lead wire(+).

2. ALUMINIUM HOUSING:

Measured between internal stator and lead wire(+).

9. DIELECTRIC STRENGTH

Measure between housing and lead wire(+).

V. NOTE



I.SAFETY

- 1. DO NOT use or operate this fan in excess of the limitations set forth in this specification. SUNON is not responsible for the non-performance of this fan and/or any damages resulting from its use, if it is not used or operated in accordance with the specifications.
- 2. SUNON recommends adding a protection circuit to the product or application in which this fan is installed, such as a thermo-fuse, or current-fuse or thermo-protector. The failure to use such a device may result in smoke, fire, electric shock by insulation degradation in cases of motor lead short circuit, overload, or over voltage, and/or other failure.
- 3. SUNON recommends installing a protection device to the product or application in which this fan is installed if there is a possibility of reverse-connection between VDC (+) and GND (-). The failure to install such a device may result in smoke, fire, and/or destruction, although these conditions may not manifest immediately.
- 4. This fan must be installed and used in compliance with all applicable safety standards and regulations.
- 5. Use proper care when handling and/or installing this fan. Improper handling or installation of this fan may cause damage that could result in unsafe conditions.
- 6. Use proper care during installation and/or wiring. Failure to use proper care may cause damage to certain components of the fan including, but not limited to, the coil and lead wires, which could result in smoke and/or fire.
- 7. DO NOT use power or ground PWM to control the fan speed. If the fan speed needs to be adjusted, please contact SUNON to customize the product design for your application.
- 8. For critical or extreme environments, including non stop operation, please contact SUNON and we will gladly provide assistance with your product selection to ensure an appropriate cooling product for your application.

II. SPECIFICATION MODIFICATION

- 1. SUNON offers engineering assistance on fan installation and cooling system design.
- 2. All changes, modifications and/or revisions to the specifications, if any, are incorporated in the attached specifications.
- 3. No changes, modifications and/or revisions to these specifications are effective absent agreement, by both SUNON and the customer, in writing.
- 4. This fan will be shipped in accordance with the attached specification unless SUNON and the customer have agreed otherwise, in writing, as specified in Paragraph 3, above.

III. OTHER

- 1. When building your device, please examine thoroughly any variation of EMC, temperature rise, life data, quality, etc. of this product by shock/drop/vibration testing, etc. If there are any problems or accidents in connection with this product, it should be mutually discussed and examined.
- 2. Use proper care when handling this fan. Components such as fan holders or bearings may be damaged, if touched with fingers or other objects. Additionally, static electricity (ESD) may damage the internal circuits of the fan.
- 3. DO NOT operate this fan in proximity to hazardous materials such as organic silicon, cyanogens, formalin, phenol, or corrosive gas environments including, but not limited to, H₂S, SO₂, NO₂, or Cl₂.
- 4. SUNON recommends that you protect this fan from exposure to outside elements such as dust, condensation, humidity or insects. Exposure of this fan to outside elements such as dust, condensation, humidity or insects may affect its performance and may cause safety hazards. SUNON does not warrant against damage to the product caused by outside elements.
- 5. This fan must be installed properly and securely. Improper mounting may cause harsh resonance, vibration, and noise.
- 6. Fan guards may prevent injury during handling or installation of the fan and are available for sale with this fan.

建準電機 SUNONWEALTH Page 12 of 14



- 7. Unless otherwise noted, all testing of this fan is conducted at 25°C ambient temperature and sixty-five percent (65%) relative humidity.
- 8. DO NOT store this fan in an environment with high humidity. This fan must be stored in accordance with the attached specifications regarding storage temperature. If this fan is stored for more than 6 months, SUNON recommends functional testing before using.
- 9. SUNON reserves the right to use components from multiple sources at its discretion. The use of components from other sources will not affect the specifications as described herein.
- 10. The "Life Expectancy" of this fan has not been evaluated for use in combination with any end application. Therefore, the Life Expectancy Test Reports (L10 and MTTF Report) that relate to this fan are only for reference.

VI. WARRANTY

This fan is warranted against all defects which are proved to be fault in our workmanship and material for one year from the date of our delivery. The sole responsibility under the warranty shall be limited to the repair of the fan or the replacement thereof, at SUNON's sole discretion. SUNON will not be responsible for the failures of its fans due to improper handing, misuse or the failure to follow specifications or instructions for use. In the event of warranty claim, the customer shall immediately notify SUNON for verification. SUNON will not be responsible for any consequential damage to the customer's equipment as a result of any fans proven to be defective.

Declaration of RoHS

Control declaration of environment-related substances/materials

1. In accordance with the Restriction of Hazardous Substances (RoHS) Directive 2011/65/EU, SUNON product have complied with law and discipline not to employ the forbidden substances, and restrict the allowable concentration of some limited substances deliberately in our components.

1 CFCs & HCFCs (ozone depleting substances) 2 Chlorinated Organic Solvent Plastic (Frame, Impeller, wire harness, etc.) <100ppm Solder	No		Substance	Criteria
2 Chlorinated Organic Solvent Plastic (Frame, Impeller, wire harness, etc.) C100ppm		CFCs & HCFCs (ozone denletin		
Lead and its compounds				
Lead and its compounds Steel alloy Cadmium and its compounds Cadmium and its compounds Cadmium and its compounds Parts composed of metals containing zinc (e.g. brass, zinc for die casting) Cadmium and its compounds Parts composed of metals containing zinc (e.g. brass, zinc for die casting) Cadmium and its compounds Parts composed of metals containing zinc (e.g. brass, zinc for die casting) Cadmium and its compounds Forbidden Forbid		Chlorinated Organic Solvent		
Lead and its compounds Steel alloy C3500ppm				• •
Aluminium alloy	2	I and and its compounds		
Copper alloy Cadmium and its compounds Cadmium and its compounds Parts composed of metals containing zinc (e.g. brass, zinc for die casting) Plastic Solder Parts composed of metals containing zinc (e.g. brass, zinc for die casting) Plastic Soppm Forbidden Forbidden CPB and PCT Forbidden CP, Short-chain Chlorinated paraffins C10-13, C1≥48 wt% Forbidden Forbidden PCN Forbidden PCN Forbidden Hexavalent Chromium compounds Cl00ppm Mercury and its compounds Forbidden Corganic Tin compounds Forbidden Azo compounds Forbidden TBBP-A in external case plastic parts of products (PCB is exempted) Nickel in external case parts, which are likely to result in prolonged skin exposure Hexabromocyclododecane (HBCDD) Nickel in external case parts of products (PCB is exempted) Nickel in external case parts of products (PCB is exempted) Nickel in external case parts of products (PCB is exempted) Nickel in external case parts of products (PCB is exempted) Nickel in external case parts of products (PCB is exempted) Nickel in external case parts of products (PCB is exempted) Nickel in external case parts of products (PCB is exempted) Nickel in external case parts of products (PCB is exempted) Nickel in external case parts of products (PCB is exempted) Nickel in external case parts of products (PCB is exempted) Nickel in external case parts, which are likely to result in prolonged skin exposure 1000ppm Hexabromocyclododecane (HBCDD) 1000ppm Nickel in external case parts, which are likely to result in prolonged skin exposure 1000ppm 1000ppm 11000ppm	3	Lead and its compounds		•
Cadmium and its compounds				• •
4 Cadmium and its compounds Parts composed of metals containing zinc (e.g. brass, zinc for die casting) <100ppm				
Cadmium and its compounds Ce.g. brass, zinc for die casting Ce.g. brass, zinc for die casting Ce.g. brass, zinc for die casting Plastic Csppm				<20ppm
5 PBBs and PBDEs 6 PCB and PCT 7 CP, Short-chain Chlorinated paraffins C10-13, Cl≥48 wt% 8 Mirex 9 PCN 10 Hexavalent Chromium compounds 11 Mercury and its compounds 12 Asbestos 13 Organic Tin compounds 14 Azo compounds 15 TBBP-A in external case plastic parts of products (PCB is exempted) 16 Nickel in external case parts, which are likely to result in prolonged skin exposure 17 Hexabromocyclododecane (HBCDD) 18 Di-butyl Phthalate (DBP) 19 Benzyl butyl Phthalate (BBP) 20 Di-ethylhexyl Phthalate (DEHP) 5 Forbidden 5 Forbidden 5 Forbidden 6 Forbidden 7 Forbidden 7 Forbidden 7 Forbidden 8 Forbidden 9 PCN 9 Forbidden 9 Forbidden 9 Forbidden 9 Forbidden 10 Forbidden 11 Forbidden 12 Forbidden 13 Forbidden 14 Forbidden 15 TBBP-A in external case plastic parts of products (PCB is exempted) 16 Nickel in external case parts, which are likely to result in prolonged skin exposure 17 Hexabromocyclododecane (HBCDD) 18 Di-butyl Phthalate (DBP) 19 Benzyl butyl Phthalate (BBP) 20 Di-ethylhexyl Phthalate (DEHP) 21 Forbidden 22 Forbidden 23 Forbidden 24 Forbidden 24 Forbidden 25 Forbidden 26 Forbidden 27 Forbid	4	Cadmium and its compounds	_	<100ppm
6 PCB and PCT 7 CP, Short-chain Chlorinated paraffins C10-13, C1≥48 wt% 8 Mirex Forbidden 9 PCN Forbidden 10 Hexavalent Chromium compounds 11 Mercury and its compounds Forbidden 12 Asbestos Forbidden 13 Organic Tin compounds Forbidden 14 Azo compounds Forbidden 15 TBBP-A in external case plastic parts of products (PCB is exempted) Forbidden 16 Nickel in external case parts, which are likely to result in prolonged skin exposure Forbidden 17 Hexabromocyclododecane (HBCDD) Forbidden 18 Di-butyl Phthalate (DBP) Forbidden 19 Benzyl butyl Phthalate (BBP) C1000ppm 20 Di-ethylhexyl Phthalate (DEHP) C1000ppm C1000ppm			Plastic	<5ppm
7 CP, Short-chain Chlorinated paraffins C10-13, Cl ≥48 wt% Forbidden 8 Mirex Forbidden 9 PCN Forbidden 10 Hexavalent Chromium compounds <100ppm	5	PBBs and PBDEs		Forbidden
8 Mirex Forbidden 9 PCN Forbidden 10 Hexavalent Chromium compounds <100ppm 11 Mercury and its compounds Forbidden 12 Asbestos Forbidden 13 Organic Tin compounds Forbidden 14 Azo compounds Forbidden 15 TBBP-A in external case plastic parts of products (PCB is exempted) <1000ppm 16 Nickel in external case parts, which are likely to result in prolonged skin exposure <1000ppm 17 Hexabromocyclododecane (HBCDD) <1000ppm 18 Di-butyl Phthalate (DBP) <1000ppm 19 Benzyl butyl Phthalate (BBP) <1000ppm 20 Di-ethylhexyl Phthalate (DEHP) <1000ppm	6	PCB and PCT	Forbidden	
9 PCN Forbidden 10 Hexavalent Chromium compounds <100ppm 11 Mercury and its compounds Forbidden 12 Asbestos Forbidden 13 Organic Tin compounds Forbidden 14 Azo compounds Forbidden 15 TBBP-A in external case plastic parts of products (PCB is exempted) <1000ppm 16 Nickel in external case parts, which are likely to result in prolonged skin exposure <1000ppm 17 Hexabromocyclododecane (HBCDD) <1000ppm 18 Di-butyl Phthalate (DBP) <1000ppm 19 Benzyl butyl Phthalate (BBP) <1000ppm 20 Di-ethylhexyl Phthalate (DEHP) <1000ppm	7	CP, Short-chain Chlorinated pa	Forbidden	
10 Hexavalent Chromium compounds <100ppm 11 Mercury and its compounds Forbidden 12 Asbestos Forbidden 13 Organic Tin compounds Forbidden 14 Azo compounds Forbidden 15 TBBP-A in external case plastic parts of products (PCB is exempted) <1000ppm 16 Nickel in external case parts, which are likely to result in prolonged skin exposure <1000ppm 17 Hexabromocyclododecane (HBCDD) <1000ppm 18 Di-butyl Phthalate (DBP) <1000ppm 19 Benzyl butyl Phthalate (BBP) <1000ppm 20 Di-ethylhexyl Phthalate (DEHP) <1000ppm	8	Mirex		
11 Mercury and its compounds 12 Asbestos 13 Organic Tin compounds 14 Azo compounds 15 TBBP-A in external case plastic parts of products (PCB is exempted) 16 Nickel in external case parts, which are likely to result in prolonged skin exposure 17 Hexabromocyclododecane (HBCDD) 18 Di-butyl Phthalate (DBP) 19 Benzyl butyl Phthalate (BBP) 20 Di-ethylhexyl Phthalate (DEHP) Forbidden Forbi	9	PCN	Forbidden	
12 Asbestos Forbidden 13 Organic Tin compounds Forbidden 14 Azo compounds Forbidden 15 TBBP-A in external case plastic parts of products (PCB is exempted) <1000ppm 16 Nickel in external case parts, which are likely to result in prolonged skin exposure <1000ppm 17 Hexabromocyclododecane (HBCDD) <1000ppm 18 Di-butyl Phthalate (DBP) <1000ppm 19 Benzyl butyl Phthalate (BBP) <1000ppm 20 Di-ethylhexyl Phthalate (DEHP) <1000ppm	10	Hexavalent Chromium compoun	<100ppm	
13 Organic Tin compounds 14 Azo compounds 15 TBBP-A in external case plastic parts of products (PCB is exempted) 16 Nickel in external case parts, which are likely to result in prolonged skin exposure 17 Hexabromocyclododecane (HBCDD) 18 Di-butyl Phthalate (DBP) 19 Benzyl butyl Phthalate (BBP) 20 Di-ethylhexyl Phthalate (DEHP) Forbidden Forbidden 1000ppm 11000ppm 12000ppm 13 Organic Tin compounds Forbidden 14 Azo compounds Forbidden 15 TBBP-A in external case plastic parts of products (PCB is exempted) 16 Nickel in external case plastic parts of products (PCB is exempted) 17 Hexabromocyclododecane (HBCDD) 18 Oi-butyl Phthalate (DBP) 19 Oi-ethylhexyl Phthalate (BBP) 20 Oi-ethylhexyl Phthalate (DEHP)	11	Mercury and its compounds	Forbidden	
14 Azo compounds Forbidden 15 TBBP-A in external case plastic parts of products (PCB is exempted) <1000ppm 16 Nickel in external case parts, which are likely to result in prolonged skin exposure <1000ppm 17 Hexabromocyclododecane (HBCDD) <1000ppm 18 Di-butyl Phthalate (DBP) <1000ppm 19 Benzyl butyl Phthalate (BBP) <1000ppm 20 Di-ethylhexyl Phthalate (DEHP) <1000ppm	12	Asbestos		Forbidden
15 TBBP-A in external case plastic parts of products (PCB is exempted) <1000ppm 16 Nickel in external case parts, which are likely to result in prolonged skin exposure <1000ppm 17 Hexabromocyclododecane (HBCDD) <1000ppm 18 Di-butyl Phthalate (DBP) <1000ppm 19 Benzyl butyl Phthalate (BBP) <1000ppm 20 Di-ethylhexyl Phthalate (DEHP) <1000ppm	13	Organic Tin compounds		Forbidden
16Nickel in external case parts, which are likely to result in prolonged skin exposure<1000ppm17Hexabromocyclododecane (HBCDD)<1000ppm	14	Azo compounds		Forbidden
17Hexabromocyclododecane (HBCDD)<1000ppm	15	TBBP-A in external case plastic	parts of products (PCB is exempted)	<1000ppm
17Hexabromocyclododecane (HBCDD)<1000ppm	16	Nickel in external case parts, which	<1000ppm	
19 Benzyl butyl Phthalate (BBP) <1000ppm 20 Di-ethylhexyl Phthalate (DEHP) <1000ppm	17			
20 Di-ethylhexyl Phthalate (DEHP) <1000ppm	18	Di-butyl Phthalate (DBP)	<1000ppm	
	19	Benzyl butyl Phthalate (BBP)	<1000ppm	
21 Di-isobutyl Phthalate (DIRP)	20	Di-ethylhexyl Phthalate (DEHP)	<1000ppm	
1 21 20 20 20 1 1 1 1 1 1 1 1 1 1 1 1 1	21	Di-isobutyl Phthalate (DIBP)	<1000ppm	