## **SIEMENS**

## Data sheet

## 3VA1140-6EE42-0AA0



CIRCUIT BREAKER 3VA1 IEC FRAME 160 BREAKING CAPACITY CLASS H ICU=70KA @ 415 V 4-POLE, LINE PROTECTION TM220, ATFM, IN=40A OVERLOAD PROTECTION IR=28A ...40A SHORT CIRCUIT PROTECTION II=10 X IN NEUTRAL UNPROTECTED BUSBAR CONNECTION

Figure similar

Model		
product brand name		SENTRON
Product designation		Molded case circuit breaker
Design of the product		Line protection
Product variations		General Applications
Ground fault monitoring version		Without
Design of the auxiliary release		Without auxiliary release
Design of the auxiliary switch		Without
Design of the operating mechanism		toggle handle
Type of the driving mechanism / motor drive		No
Design of the overcurrent release		TM220
General technical data		
Number of poles		4
Trip class / of the L-trip / with I2t characteristic / initial value		1
Trip class / of the L-trip / with I2t characteristic / Full- scale value		1
Electrical endurance (switching cycles)		
• at AC-1 / at 380/415 V / at 50/60 Hz		8 000
circuit-breaker / Design		3VA
Mechanical service life (switching cycles) / typical		15 000
Voltage		
Insulation voltage / Rated value	V	800
Protection class		

		IP40	
Protection class IP Protection class IP / on the front	_	IP40	
Protective function of the overcurrent release	_	LI	
		2.	
Switching capacity	_		
Switching capacity class of the circuit breaker		н	
Dissipation			
Active power loss			
• maximum	W	10.8	
Electricity			
Continuous current / Rated value / maximum	A	160	
Continuous current / Rated value	А	40	
Adjustable response value current	_		
<ul> <li>of the current-dependent overload release / Full-scale value</li> </ul>	A	1	
• of the instantaneous short-circuit release / initial value	A	10	
Main circuit			
Operating voltage			
• with AC / at 50/60 Hz / Rated value	V	690	
<ul> <li>for DC / Rated value</li> </ul>	V	600	
Operating current	_		
• at 40 °C / Rated value	А	40	
• at 50 °C / Rated value	А	40	
• at 55 °C / Rated value	А	39	
• at 60 °C / Rated value	А	39	
• at 65 °C / Rated value	А	38	
• at 70 °C / Rated value	А	37	
Auxiliary circuit			
Number of CO contacts / for auxiliary contacts		0	
Suitability			
Suitability for use		system protection	
Adjustable parameters			
Adjustable response value current			
<ul> <li>of I-trip / Full-scale value</li> </ul>	А	10	
<ul> <li>for N-conductor protection / initial value</li> </ul>	А	0	
<ul> <li>for N-conductor protection / Full-scale value</li> </ul>	А	0	
Adjustable response value current / of the current- dependent overload release / initial value	A	0.7	
Product details			
Product component			

• Trip indicator		No
• display		No
Voltage trigger		No
<ul> <li>undervoltage release</li> </ul>		No
<ul> <li>undervoltage release with leading contact</li> </ul>		No
Product property		
<ul> <li>for neutral conductors / upgradeable/retrofittable / Short-circuit and overload proof</li> </ul>		No
Product expansion / optional / motor drive	-	Yes
Product function		
Product function		
<ul> <li>Intrinsic device protection</li> </ul>		Yes
<ul> <li>communication function</li> </ul>		No
<ul> <li>Phase failure detection</li> </ul>		No
<ul> <li>other measurement function</li> </ul>		No
Accessories		
Manufacturer article number / of the supplied basic		3VA1140-6EE42-0AA0
switch		
Short circuit		
Operational short-circuit current breaking capacity (Ics)		
• at 240 V / Rated value	kA	100
• at 415 V / Rated value	kA	70
• at 440 V / Rated value	kA	36
• at 500 V / Rated value	kA	15
• at 690 V / Rated value	kA	5
Maximum short-circuit current breaking capacity (Icu)		
• at 240 V / Rated value	kA	100
• at 415 V / Rated value	kA	70
• at 440 V / Rated value	kA	36
• at 500 V / Rated value	kA	20
• at 690 V / Rated value	kA	10
Short-circuit current making capacity (Icm)		
• at 240 V / Rated value	kA	220
• at 415 V / Rated value	kA	154
• at 690 V / Rated value	kA	17
Connections		
Arrangement of electrical connectors / for main		Front terminal
current circuit		
<b>— — — — — — — — — —</b>	-	

Type of connectable conductor cross-section

		CE EG-Konf.	
General Product Approval EMC		Declaration of Conformity	Shipping Approval
• acc. to DIN EN 81346-2		Q	
• acc. to DIN EN 61346-2		Q	
quipment marking			
ertificates			
<ul> <li>during storage / maximum</li> </ul>	°C	80	
<ul> <li>during storage / minimum</li> </ul>	°C	-40	
<ul> <li>during operation / maximum</li> </ul>	°C	70	
<ul> <li>during operation / minimum</li> </ul>	°C	-25	
Ambient temperature			
nvironmental conditions			
Mounting type		fixed mount	ing
Depth	mm	70	
Vidth	mm	101.6	
leight	mm	130	
echanical Design			
Type of electrical connection / for main current circuit		Lug termina	l
<ul> <li>for flat-bar terminal connection / maximum</li> </ul>		17 x 6.5	

<sup>-</sup> urther	Intorm	ation
ultilei		allon

Information- and Downloadcenter (Catalogs, Brochures,...) http://www.siemens.com/lowvoltage/catalogs

Industry Mall (Online ordering system)

https://eb.automation.siemens.com/mall/en/WW/Catalog/Product/3VA11406EE420AA0

Service&Support (Manuals, Certificates, Characteristics, FAQs,...) http://support.automation.siemens.com/WW/view/en/3VA11406EE420AA0/all

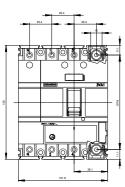
Image database (product images, 2D dimension drawings, 3D models, device circuit diagrams, ...) http://www.automation.siemens.com/bilddb/cax\_en.aspx?mlfb=3VA11406EE420AA0

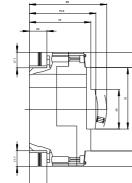
CAx-Online-Generator

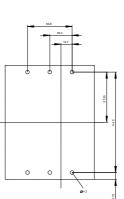
http://www.siemens.com/cax

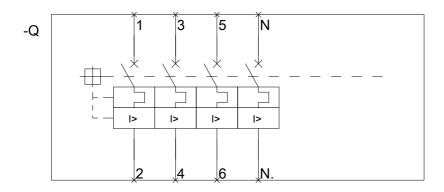
## **Tender specifications**

http://ausschreibungstexte.siemens.com/tiplv









last modified:

11.03.2015