## SMART SENSOR BUSINESS

## Leuze electronic

the sensor people



Part no.: 50131821 CML730i-R20-790.R/PN-M12 Light curtain receiver



Figure can vary

# Contents

- Technical data
- · Dimensioned drawings
- Electrical connection
- · Operation and display
- Suitable transmitters
- Part number code
- Notes
- Accessories

### Part no.: 50131821 – CML730i-R20-790.R/PN-M12 – Light curtain receiver

#### **Technical data**

| Basic data                          |   |  |  |
|-------------------------------------|---|--|--|
| Series                              | 730   |  |  |
| Operating principle                 | Throughbeam principle   |  |  |
| Device type                         | Receiver  |  |  |
| Contains                            | Accessories for the use of the BT-2R1   |  |  |
| Application                         | Detection of transparent objects<br>Object measurement  |  |  |
| Optical data                        |   |  |  |
| Operating range                     | Guaranteed operating range  |  |  |
| Operating range                     | 0.3 9.5 m   |  |  |
| Operating range, transparent media  | 0.3 3.5 m   |  |  |
| Operating range limit               | Typical operating range   |  |  |
| Operating range limit               | 0.2 12 m  |  |  |
| Measurement field length            | 790 mm  |  |  |
| Number of beams                     | 40 Piece(s)   |  |  |
| Beam spacing                        | 20 mm   |  |  |
| Measurement data                    |   |  |  |
| Minimum object diameter             | 30 mm   |  |  |
|                                     | 50 mm   |  |  |
| Electrical data                     |   |  |  |
| Protective circuit                  | Polarity reversal protection<br>Short circuit protected<br>Transient protection                     |  |  |
| Performance data                    |   |  |  |
| Supply voltage UB                   | 18 30 V , DC  |  |  |
| Residual ripple                     | 0 15 % , From U <sub>B</sub>  |  |  |
| Open-circuit current                | 0 215 mA , The specified values refer to the entire package consisting of transmitter and receiver. |  |  |
| Inputs/outputs selectable           |   |  |  |
| Output current, max.                | 100 mA  |  |  |
| Input resistance                    | 6,000 Ω   |  |  |
| Number of inputs/outputs selectable | 2 Piece(s)  |  |  |
| Туре                                | Inputs/outputs selectable   |  |  |
| Voltage type, outputs               | DC  |  |  |
| Switching voltage, outputs          | Typ. U <sub>B</sub> / 0 V   |  |  |
| Voltage type, inputs                | DC  |  |  |
| Switching voltage, inputs           | high: ≥6V<br>Iow: ≤4V   |  |  |
| Input/output 1                      |   |  |  |
| Activation/disable delay            | 1 ms  |  |  |
| Timing                              |   |  |  |
| Readiness delay                     | 1,500 ms  |  |  |
| Cycle time 1 ms                     |   |  |  |
| Response time per beam              | 10 µs   |  |  |
|                                     |   |  |  |
|                                     |   |  |  |

Interface

### Part no.: 50131821 – CML730i-R20-790.R/PN-M12 – Light curtain receiver

| Туре                  | PROFINET  | PROFINET    |  |  |
|-----------------------|---|-------------|--|--|
| Profinet              |   |             |  |  |
| Function              | Process   |             |  |  |
| Conformance class     | В   |             |  |  |
| Protocol              | PROFINET RT   | PROFINET RT |  |  |
| Switch functionality  | Integrated  |             |  |  |
| Transmission speed    | 10 Mbit/s<br>100 Mbit/s   |             |  |  |
| Service interface     |   |             |  |  |
| Туре                  | IO-Link   |             |  |  |
| IO-Link               |   |             |  |  |
| Function              | Configuration via software<br>Service   |             |  |  |
| Connection            |   |             |  |  |
| Number of connections | 3 Piece(s)  |             |  |  |
| Plug outlet           | Rear side   |             |  |  |
| Connection 1          |   |             |  |  |
| Function              | Configuration interface<br>Connection to transmitter<br>Signal IN<br>Signal OUT<br>Voltage supply |             |  |  |
| Type of connection    | Connector   |             |  |  |
| Thread size           | M12   |             |  |  |
| Туре                  | Male  |             |  |  |
| Material              | Metal   |             |  |  |
| No. of pins           | 8 -pin  |             |  |  |
| Encoding              | A-coded   |             |  |  |
| Connection 2          |   |             |  |  |
| Function              | BUS IN  |             |  |  |
| Type of connection    | Connector   |             |  |  |
| Thread size           | M12   |             |  |  |
| Туре                  | Female  |             |  |  |
| Material              | Metal   |             |  |  |
| No. of pins           | 4 -pin  |             |  |  |
| Encoding              | D-coded   |             |  |  |
| Connection 3          |   |             |  |  |
| Function              | BUS OUT   |             |  |  |
| Type of connection    | Connector   |             |  |  |
| Thread size           | M12   |             |  |  |
| Туре                  | Female  |             |  |  |
| Material              | Metal   |             |  |  |
| No. of pins           | 4 -pin  |             |  |  |
| Encoding              | D-coded   |             |  |  |
| Mechanical data       |   |             |  |  |
| Design                | Cubic   |             |  |  |
| Dimension (W x H x L) | 29 mm x 35.4 mm x 823 mm  |             |  |  |
| Housing material      | Metal , Aluminum  |             |  |  |
| 5                     |   |             |  |  |

Leuze electronic GmbH + Co. KG, In der Braike 1, 73277 Owen Phone: +49 7021 573-0, Fax: +49 7021 573-199

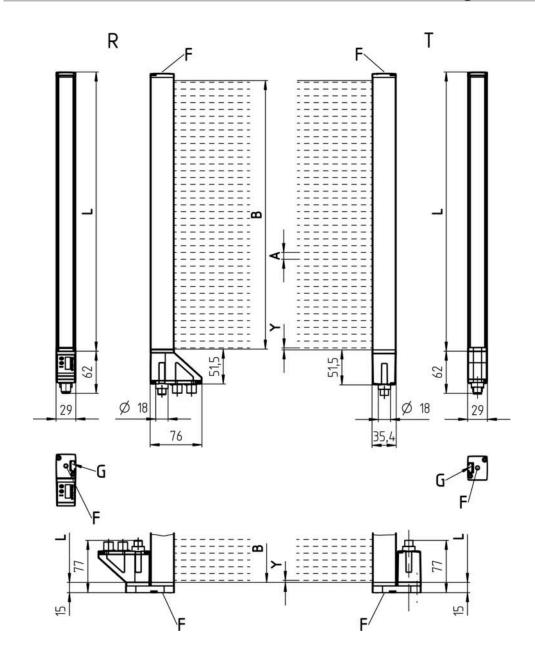
### Part no.: 50131821 – CML730i-R20-790.R/PN-M12 – Light curtain receiver

| Net weight                     | 1,050 g   |   |  |
|--------------------------------|---|---|--|
| Housing color                  | Silver  |   |  |
| Type of fastening              | Groove mounting<br>Via optional mounting device | Groove mounting<br>Via optional mounting device |  |
| Operation and display          |   |   |  |
| Type of display                | LED<br>OLED display                             |   |  |
| Number of LEDs                 | 4 Piece(s)                                      |   |  |
| Type of configuration          | Software<br>Teach-in                            |   |  |
| Operational controls           | Membrane keyboard                               |   |  |
| Environmental data             |   |   |  |
| Ambient temperature, operation | -30 60 °C                                       |   |  |
| Ambient temperature, storage   | -40 70 °C                                       |   |  |
| Certifications                 |   |   |  |
| Degree of protection           | IP 65   |   |  |
| Protection class               |   |   |  |
| Certifications                 | c CSA US  |   |  |
| Standards applied              | IEC 60947-5-2                                   |   |  |
| Classification                 |   |   |  |
| Customs tariff number          | 90314990  |   |  |
| eCl@ss 8.0                     | 27270910  |   |  |
| eCl@ss 9.0                     | 27270910  |   |  |
| ETIM 5.0                       | EC002549  |   |  |
| ETIM 6.0                       | EC002549  | EC002549  |  |
|                                |   |   |  |

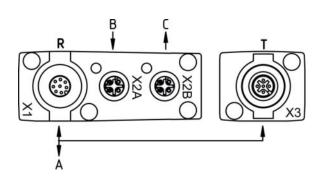
#### **Dimensioned drawings**

All dimensions in millimeters

Part no.: 50131821 – CML730i-R20-790.R/PN-M12 – Light curtain receiver



- A Beam spacing 20 mm B Measurement field length 790 mm
- F M6 thread
- G Fastening groove
- L Profile length 808 mm
- T Transmitter
- R Receiver
- Y 5 mm



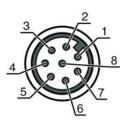
### Part no.: 50131821 – CML730i-R20-790.R/PN-M12 – Light curtain receiver

A PWR / SW IN/OUT B BUS IN C BUS OUT

#### **Electrical connection**

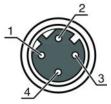
| Connection 1       | X1  |  |
|--------------------|---|--|
| Function           | Configuration interface<br>Connection to transmitter<br>Signal IN<br>Signal OUT<br>Voltage supply |  |
| Type of connection | Connector   |  |
| Thread size        | M12   |  |
| Туре               | Male  |  |
| Material           | Metal   |  |
| No. of pins        | 8 -pin  |  |
| Encoding           | A-coded   |  |

| Pin | Pin assignment |
|-----|----------------|
| 1   | V+             |
| 2   | I/O 1          |
| 3   | GND            |
| 4   | IO-Link        |
| 5   | I/O 2          |
| 6   | RS 485 Tx+     |
| 7   | RS 485 Tx+     |
| 8   | FE/SHIELD      |



| Connection 2       | X2A       |
|--------------------|-----------|
| Function           | BUS IN    |
| Type of connection | Connector |
| Thread size        | M12       |
| Туре               | Female    |
| Material           | Metal     |
| No. of pins        | 4 -pin    |
| Encoding           | D-coded   |

| Pin | Pin assignment |  |  |  |
|-----|----------------|--|--|--|
| 1   | TD0+           |  |  |  |
| 2   | RD0+           |  |  |  |
| 3   | TD0-           |  |  |  |
| 4   | RD0-           |  |  |  |

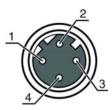


| Connection 3       | X2B       |
|--------------------|-----------|
| Function           | BUS OUT   |
| Type of connection | Connector |
| Thread size        | M12       |
| Туре               | Female    |

### Part no.: 50131821 – CML730i-R20-790.R/PN-M12 – Light curtain receiver

| Connection 3 | Х2В     |
|--------------|---------|
| Material     | Metal   |
| No. of pins  | 4 -pin  |
| Encoding     | D-coded |

| Pin | Pin assignment |  |  |  |
|-----|----------------|--|--|--|
| 1   | TD0+           |  |  |  |
| 2   | RD0+           |  |  |  |
| 3   | TD0-           |  |  |  |
| 4   | RD0-           |  |  |  |



#### **Operation and display**

#### LEDs

| LED | Display   | Meaning                                |
|-----|---|--|
| 1   | Green, continuous light                               | Operational readiness                  |
|     | Green, flashing                                       | Teach / error                          |
|     |   | Measurement frequency display          |
| 2   | Yellow, continuous light                              | Light path free, with function reserve |
|     | Yellow, flashing                                      | No function reserve                    |
|     | Off   | Object detected                        |
| 3   | Green, continuous light (at the X2A / X2B connector)  | Link                                   |
| 4   | Yellow, continuous light (at the X2A / X2B connector) | Activity                               |

#### Suitable transmitters

| Part no. | Designation               | Article                      | Description   |
|----------|---------------------------|------------------------------|---|
| 50118970 | CML730i-<br>T20-790.R-M12 | Light curtain<br>transmitter | Operating range: 0.3 9.5 m<br>Connection: Connector, M12, Rear side, 5 -pin |

#### Part number code

Part designation: CML7XXi-YZZ-AAAA.BCCCDDD-EEEFFF

| CML  | Operating principle:<br>Measuring light curtain   |
|------|---|
| 7XXi | Series:<br>720i: 720i series<br>730i: 730i series |
| Y    | Device type:<br>T: transmitter<br>R: receiver     |

### Part no.: 50131821 – CML730i-R20-790.R/PN-M12 – Light curtain receiver

| ZZ   | Beam spacing:<br>05: 5 mm<br>10: 10 mm<br>20: 20 mm<br>40: 40 mm   |
|------|--|
| AAAA | Measurement field length [mm], dependent on beam spacing   |
| В    | Equipment:<br>A: connector outlet, axial<br>R: rear connector outlet   |
| ccc  | Interface:<br>L: IO-Link<br>/CN: CANopen<br>/PB: PROFIBUS<br>/PN: PROFINET<br>/CV: Analog current and voltage output<br>/D3: RS 485 Modbus |
| DDD  | Special equipment:<br>-PS: Power Setting   |
| EEE  | Electrical connection:<br>M12: M12 connector   |
| FFF  | -EX: Explosion protection:   |

| Note  |
|---|
| A list with all available device types can be found on the Leuze electronic website at www.leuze.com. |

#### Notes

#### Observe intended use!

- This product is not a safety sensor and is not intended as personnel protection.
- The product may only be put into operation by competent persons.
- Only use the product in accordance with its intended use.

#### For UL applications:

- For UL applications, use is only permitted in Class 2 circuits in accordance with the NEC (National Electric Code).
- These proximity switches shall be used with UL Listed Cable assemblies rated 30V, 0.5A min, in the field installation, or equivalent (categories: CYJV/CYJV7 or PVVA/PVVA7)

#### Accessories

#### Connection technology - Connection cables

| Part no. | Designation            | Article | Description   |
|----------|------------------------|---------|---|
| 50132079 | KD U-M12-5A-<br>V1-050 |         | Connection 1: Connector, M12, Axial, Female, A-coded, 5 -pin<br>Connection 2: Open end<br>Shielded: No<br>Cable length: 5,000 mm<br>Sheathing material: PVC |

### Part no.: 50131821 – CML730i-R20-790.R/PN-M12 – Light curtain receiver

| Par  | art no. De         | esignation | Article | Description  |
|------|--------------------|------------|---------|--|
| 5013 | 35074 KS B<br>P7-0 |            |         | Suitable for interface: Ethernet<br>Connection 1: Connector, M12, Axial, Male, D-coded, 4 -pin<br>Connection 2: Open end<br>Shielded: Yes<br>Cable length: 5,000 mm<br>Sheathing material: PUR |

### Connection technology - Interconnection cables

| Part no. | Designation                     | Article                  | Description  |
|----------|---------------------------------|--------------------------|--|
| 50135081 | KSS ET-M12-4A-<br>RJ45-A-P7-050 | Interconnection<br>cable | Suitable for interface: Ethernet<br>Connection 1: Connector, M12, Axial, Male, D-coded, 4 -pin<br>Connection 2: RJ45<br>Shielded: Yes<br>Cable length: 5,000 mm<br>Sheathing material: PUR |

### Connection technology - Y distribution cables

| Part no. | Designation                 | Article                  | Description  |
|----------|-----------------------------|--------------------------|--|
|          | K-Y1 M12A-5m-<br>M12A-S-PUR | Interconnection<br>cable | Connection 1: Connector, M12, Axial, Female, A-coded, 5 -pin<br>Connection 2: Connector, M12, Axial, Male, A-coded, 5 -pin<br>Connection 3: Connector, M12, Axial, Female, A-coded, 8 -pin<br>Shielded: Yes<br>Cable length fork 1: 5,000 mm<br>Cable length fork 2: 150 mm<br>Sheathing material: PUR |

## Mounting technology - Mounting brackets

| Part no. | Designation    | Article                | Description  |
|----------|----------------|------------------------|--|
| 50142900 | BT 700M.5-2SET | Mounting device<br>set | Contains: 2x mounting brackets, 1 teach template, 4 M6 x 10<br>screws<br>Design of mounting device: Bracket mounting<br>Fastening, at system: Through-hole mounting, T slotted hole<br>Mounting bracket, at device: Screw type, Sliding block<br>Type of mounting device: Rigid<br>Material: Steel |

### Mounting technology - Swivel mounts

| Part no. | Designation | Article              | Description  |
|----------|-------------|----------------------|--|
| 429046   | BT-2R1      | Mounting bracket set | Contains: 2x BT-R swivel mount, 1 cylinder for mounting on the<br>light curtain<br>Fastening, at system: Through-hole mounting<br>Mounting bracket, at device: Clampable<br>Type of mounting device: Turning, 360°<br>Material: Metal, Plastic |

| Part no. | Designation                     | Article         | Description  |
|----------|---------------------------------|-----------------|--|
| 50121098 | SET<br>MD12-US2-IL1.1<br>+ Zub. | Diagnostics set | Interface: USB<br>Connections: 2 Piece(s)<br>Degree of protection: IP 20 |

### Part no.: 50131821 – CML730i-R20-790.R/PN-M12 – Light curtain receiver

#### Services

| Part no. | Designation | Article          | Description   |
|----------|-------------|------------------|---|
| S981001  | CS10-S-110  | Start-up support | Details: Performed at location of customer's choosing, duration:<br>max. 10 hours.<br>Conditions: Devices and connection cables are already<br>mounted, price not including travel costs and, if applicable,<br>accommodation expenses.<br>Restrictions: No mechanical (mounting) and electrical (wiring)<br>work performed, no changes (attachments, wiring,<br>programming) to third-party components in the nearby<br>environment. |
| S981005  | CS10-T-110  | Product training | Details: Location and content to be agreed upon, duration: max.<br>10 hours.<br>Conditions: Price not including travel costs and, if applicable,<br>accommodation expenses.<br>Restrictions: Travel costs and accommodation expenses<br>charged separately and according to expenditure.  |

Note

A list with all available accessories can be found on the Leuze electronic website in the Download tab of the article detailed page.