CLD-CT933.003



Cree® PLCC6 3-in-1 SMD LED CLP6C-FKB



PRODUCT DESCRIPTION

Cree PLCC full-color LEDs offer highintensity light output and a wide viewing angle in an industry-standard package. Designed to work in a wide array of environmental conditions, Cree PLCC full-color LEDs are suited for indoor video screen, decorative lighting and amusement applications.

FEATURES

- Size (mm):6.0 x 5.0
- Dominant Wavelength: Red (619 - 624nm) Green (520 - 540nm) Blue (460 - 480nm)
- Luminous Intensity (mcd)
 Red (560 1120)
 Green (1120 2240)
 Blue (280 560)
- Lead-Free
- RoHS Compliant

APPLICATIONS

- Full-Color Video Screen
- · Decorative lighting
- Amusement



ABSOLUTE MAXIMUM RATINGS $(T_A = 25^{\circ}C)$

Thomas	Combal	Abs	115		
Items	Symbol	R	G	В	Unit
Forward Current Note 1	$I_{_{\rm F}}$	50	50	50	mA
Peak Forward Current Note 2	I_{FP}	200	100	100	mA
Reverse Voltage	V_R	V _R 5 5		5	V
Power Dissipation	$P_{_{D}}$	130 200 200		200	mW
Operation Temperature	T_{opr}		°C		
Storage Temperature	T_{stg}		°C		
Junction Temperature	T,	110	110	110	°C
Junction/ambient 1 chip on	1 chip on R _{THJA} 450 400		400	450	°C/W
Junction/ambient 3 chips on	R _{THJA}	650	580	680	°C/W
Junction/solder point 1 chip on	R _{THJS}	300	280	300	°C/W
Junction/solder point 3 chips on	R _{THJS}	450	430	480	°C/W
Electrostatic Discharge Classification(MIL-STD-883E)	ESD	1000 V			

Note: 1. Single-color light.

2. Pulse width ≤ 0.1 msec, duty $\leq 1/10$.

TYPICAL ELECTRICAL & OPTICAL CHARACTERISTICS $(T_A = 25^{\circ}C)$

Characteristics	Condition	Symbol		Unit		
Cital acteristics			R	G	В	Onit
Dominant Wavelength	$I_F = 20 \text{ mA}$	λ_{DOM}	619~624	520~540	460~480	nm
Spectral bandwidth at 50% $I_{\text{\tiny REL}}$ max	$I_F = 20 \text{ mA}$	Δλ	24	38	28	nm
Famurand Vallage	I _F = 20 mA	$V_{F(avg)}$	2.0	3.2	3.2	V
Forward Voltage		$V_{F(max)}$	2.6	4.0	4.0	V
Luminous Intensity	I _F = 20 mA	$I_{V(min)}$	560	1120	280	mcd
Luminous Intensity		$I_{V(avg)}$	700	1600	400	mcd
Reverse Current (max)	$V_R = 5 V$	I_R	10	10	10	μΑ



INTENSITY BIN LIMIT ($I_F = 20 \text{ mA}$)

Red

Bin Code	Min.(mcd)	Max.(mcd)		
K	560	710		
М	710	900		
N	900	1120		

Green

Bin Code	Min.(mcd)	Max.(mcd)			
Р	1120	1400			
Q	1400	1800			
R	1800	2240			

Blue

Bin Code	Min.(mcd)	Max.(mcd)		
G	280	355		
Н	355	450		
J	450	560		

Tolerance of measurement of luminous intensity is $\pm 10\%$.

COLOR BIN LIMIT ($I_F = 20 \text{ mA}$)

Red

ı	Bin Code	Min.(nm)	Max.(nm)			
	RB	619	624			

Green

Bin Code	Min.(nm)	Max.(nm)
G7	520	525
G8	525	530
G9	530	535
Ga	535	540

Blue

Bin Code	Min.(nm)	Max.(nm)
В3	460	465
B4	465	470
B5	470	475
В6	475	480

Tolerance of measurement of dominant wavelength is ± 1 nm.



ORDER CODE TABLE*

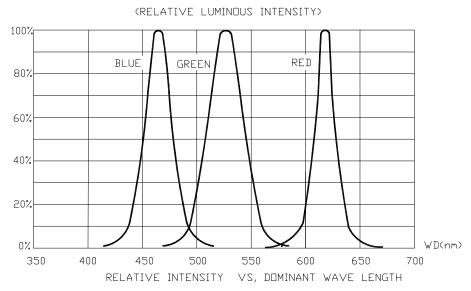
		Luminous Intensity (mcd)		Dominant Wavelength (nm)				
Kit Number	Color	Min.	Max.	Color Bin	Min. (nm)	Color Bin	Max. (nm)	Package
	Red	560	1120	RB	619	RB	624	Reel
CLP6C-FKB-CKNPRGJBB7a363	Green	1120	2240	G7	520	Ga	540	Reel
	Blue	280	560	В3	460	В6	480	Reel
	Red	Any 1 Intensity bin fr	rom K(560) - N(1120)	RB	619	RB	624	Reel
CLP6C-FKB-CK1P1G1BB7R3R3	Green	Any 1 Intensity bin from P(1120) - R(2240)		Any 1 hue bin from G7(520) - Ga(540)				Reel
	Blue	Any 1 Intensity bin f	rom G(280) - J(560)	Any 1 h	ue bin from	n B3(460) -	B6(480)	Reel
CLP6C-FKB-CM1Q1H1BB7R3R3	Red	Any 1 Intensity bin fr	om M(710) - N(1120)	RB	619	RB	624	Reel
	Green	Any 1 Intensity bin from Q(1400) - R(2240)		Any 1 hue bin from G7(520) - Ga(540)				Reel
	Blue	Any 1 Intensity bin f	rom H(355) - J(560)	Any 1 h	ue bin from	B3(460) -	B6(480)	Reel

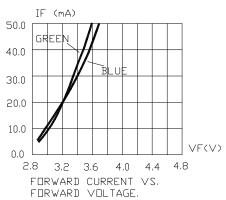
Notes:

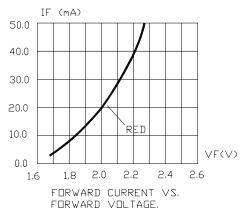
- 1. The above kit numbers represent the order codes which include multiple intensity-bin and color-bin codes. Only one intensity-bin code and one color-bin code will be shipped on each reel. Single intensity-bin code and single color bin code will be orderable in certain quantities. For example, any 1 intensity bin from K N means only 1 intensity bin (K or M or N) will be shipped by Cree. For example, any 1 color bin from G7 Ga means only 1 color bin (G7 or G8 or G9 or Ga) will be shipped by Cree.
- 2. Please refer to the "Cree LED Lamp Reliability Test Standards" document for reliability test conditions.
- 3. Please refer to the "Cree LED Lamp Soldering & Handling" document for information about how to use this LED product safely.

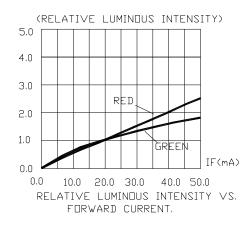


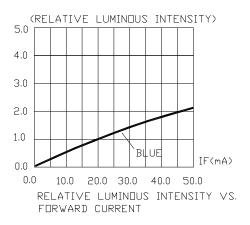
GRAPHS







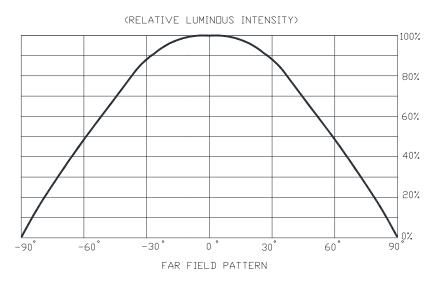


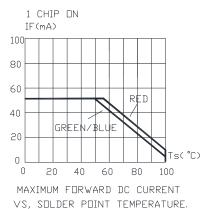


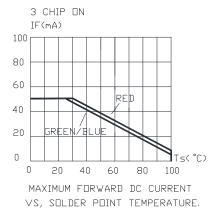
The above data are collected from statistical figures that do not necessarily correspond to the actual parameters of each single LED. Hence, these data will be changed without further notice.

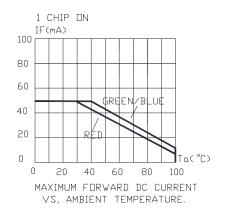


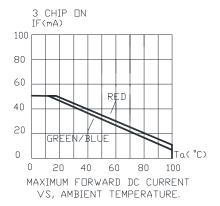
GRAPHS









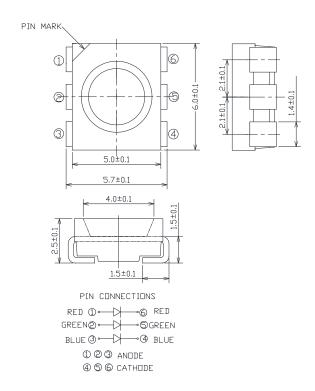


The above data are collected from statistical figures that do not necessarily correspond to the actual parameters of each single LED. Hence, these data will be changed without further notice.



MECHANICAL DIMENSIONS

All dimensions are in mm.



NOTES

RoHS Compliance

The levels of environmentally sensitive, persistent biologically toxic (PBT), persistent organic pollutants (POP), or otherwise restricted materials in this product are below the maximum concentration values (also referred to as the threshold limits) permitted for such substances, or are used in an exempted application, in accordance with EU Directive 2002/95/EC on the restriction of the use of certain hazardous substances in electrical and electronic equipment (RoHS), as amended through April 21, 2006.

Vision Advisory Claim

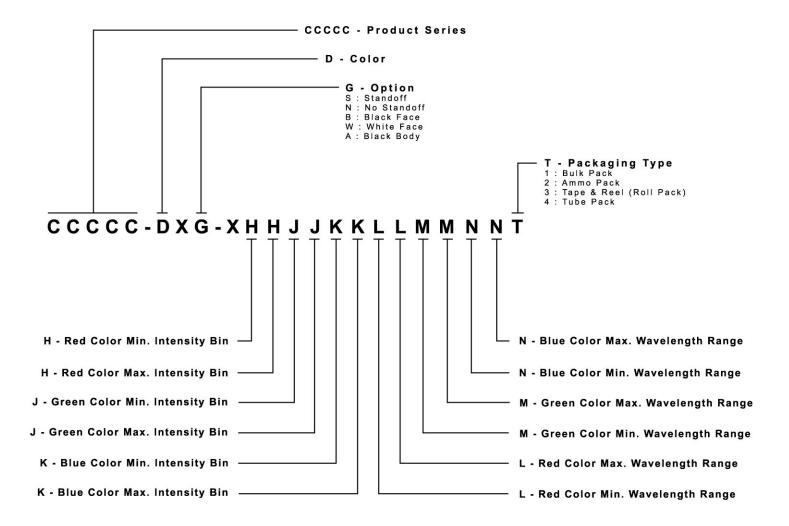
Users should be cautioned not to stare at the light of this LED product. The bright light can damage the eye.



KIT NUMBER SYSTEM

Cree LED lamps are tested and sorted into performance bins. A bin is specified by ranges of color, forward voltage, and brightness. Sorted LEDs are packaged for shipping in various convenient options. Please refer to the "Cree LED Lamp Packaging Standard" document for more information about shipping and packaging options.

Cree LEDs are sold by order codes in combinations of bins called kits. Order codes are configured in the following manner:





PACKAGING

- The boxes are not water resistant and they must be kept away from water and moisture.
- The LEDs are packed in cardboard boxes after packaging in normal or anti-electrostatic bags.
- Cardboard boxes will be used to protect the LEDs from mechanical shocks during transportation.
- The reel pack is applied in SMD LED.
- Max 900 pcs per reel.

