



the sensor people





Part no.: 50139656 PRK25CL1.1/4P-M12 Polarized retro-reflective photoelectric sensor















Figure can vary

Contents

- Technical data
- Dimensioned drawings
- · Electrical connection
- Diagrams
- · Operation and display
- · Reflectors & reflective tapes
- · Part number code
- Notes
- Accessories



Technical data

Basic data			
Series	25C		
Operating principle	Reflection principle		
Optical data			
Operating range	Guaranteed operating range		
Operating range	0.2 20 m , With reflector TK(S) 100x100		
Operating range limit	Typical operating range		
Operating range limit	0.15 25 m , With reflector TK(S) 100x100		
Beam path	Collimated		
Light source	Laser , Red		
Laser light wavelength	650 nm		
Laser class	1 , IEC/EN 60825-1:2007		
Max. laser power	0.0021 W		
Transmitted-signal shape	Pulsed		
Pulse duration	4.5 µs		
Light spot size [at sensor distance]	3 mm x 5 mm [1,000 mm]		
Type of light spot geometry	elliptic		
Shift angle	Typ. ± 1.5°		
Electrical data			
Protective circuit	Polarity reversal protection Short circuit protected		
Performance data			
Supply voltage U _B	10 30 V , DC , Incl. residual ripple		
Residual ripple	0 15 % , From U _B		
Open-circuit current	0 20 mA		
Outputs			
Number of digital switching outputs	2 Piece(s)		
Switching outputs			
Voltage type	DC		
Switching current, max.	100 mA		
Switching voltage	high: ≥(U _B -2.5V) low: ≤2.5V		
Switching output 1			
Assignment	Connection 1, pin 4		
Switching element	Transistor , PNP		
Switching principle	Light switching		
Switching output 2			
Assignment	Connection 1, pin 2		
Switching element	Transistor , PNP		
Switching principle	Dark switching		
Timing			
Switching frequency	2,500 Hz		
Response time	0.2 ms		
Readiness delay	300 ms		
1.coainooo dolay	000 1110		



onnection				
Connection 1				
Function	Signal OUT Voltage supply	Signal OUT Voltage supply		
Type of connection	Connector			
Thread size	M12			
Туре	Male			
Material	PUR			
No. of pins	4 -pin			
Encoding	A-coded			
lechanical data				
imension (W x H x L)	15 mm x 42.7 mm x 30 mm			
ousing material	Plastic , ABS			
ens cover material	Plastic			
et weight	22 g			
ousing color	Red			
ype of fastening	Through-hole mounting with M4 thread Via optional mounting device	Through-hole mounting with M4 thread		
ompatibility of materials	ECOLAB			
peration and display				
ype of display	LED			
umber of LEDs	2 Piece(s)			
perational controls	270° potentiometer			
unction of the operational control	Sensitivity adjustment			
nvironmental data				
mbient temperature, operation	-40 60 °C			
mbient temperature, storage	-40 70 °C			
ertifications				
egree of protection	IP 67 IP 69K			
rotection class	III			
ertifications	c UL US			
tandards applied	IEC 60947-5-2			
lassification				
ustoms tariff number	85365019			
Cl@ss 8.0	27270902	27270902		
Cl@ss 9.0	27270902			

EC002717

EC002717

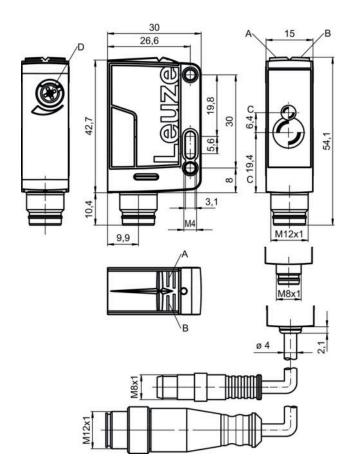
Dimensioned drawings

All dimensions in millimeters

ETIM 5.0

ETIM 6.0





A Green LED

B Yellow LED

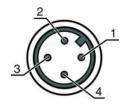
C Optical axis

D Potentiometer

Electrical connection

Connection 1	
Function	Signal OUT Voltage supply
Type of connection	Connector
Thread size	M12
Туре	Male
Material	PUR
No. of pins	4 -pin
Encoding	A-coded

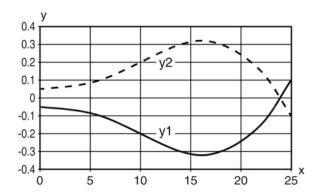
Pin	Pin assignment		
1	V+		
2	OUT 2		
3	GND		
4	OUT 1		

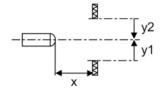




Diagrams

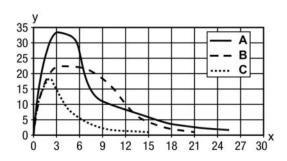
Typ. response behavior (TKS100x100)





- Distance [m] Misalignment [m]

Typ. function reserve



- Χ
- Distance [m] Function reserve
- TKS 100x100
- y A B C MTKS 50x50.1
- REF 6-A-50x50 film

Operation and display

LEDs

LED	Display	Meaning
1	Green, continuous light	Operational readiness
2	Yellow, continuous light	Light path free
	Yellow, flashing	Light path free, no function reserve



Reflectors & reflective tapes

	Part no.	Designation	Operating range/ Operating range limit	Description
2	50040895	MTKS 20x20	0.15 7 m 0.12 8 m	Design: Rectangular Reflective surface: 20 mm x 20 mm Triple reflector size: 1.2 mm Material: Plastic Base material: Plastic Chemical designation of the material: PMMA8N Fastening: Through-hole mounting, Adhesive
2 2	50117583	MTKS 50x50.1	0.15 15 m 0.12 18 m	Design: Rectangular Reflective surface: 50 mm x 50 mm Triple reflector size: 1.2 mm Material: Plastic Base material: Plastic Chemical designation of the material: PMMA8N Fastening: Through-hole mounting, Adhesive
	50106119	REF 4-A-100x100	0.2 2.2 m 0.15 3 m	Design: Rectangular Reflective surface: 100 mm x 100 mm Material: Plastic Chemical designation of the material: PMMA Fastening: Self-adhesive
	50110192	REF 6-A-50x50	0.2 10 m 0.15 12 m	Design: Rectangular Reflective surface: 50 mm x 50 mm Triple reflector size: 0.3 mm Material: Plastic Chemical designation of the material: PMMA Fastening: Self-adhesive
	50022816	TKS 100X100	0.2 20 m 0.15 25 m	Design: Rectangular Reflective surface: 96 mm x 96 mm Triple reflector size: 4 mm Material: Plastic Base material: Plastic Chemical designation of the material: PMMA8N Fastening: Through-hole mounting, Adhesive
	50081283	TKS 20X40	0.2 9 m 0.15 11 m	Design: Rectangular Reflective surface: 16 mm x 38 mm Triple reflector size: 2.3 mm Material: Plastic Base material: Plastic Chemical designation of the material: PMMA8N Fastening: Through-hole mounting, Adhesive
	50040820	TKS 40X60	0.2 15 m 0.15 18 m	Design: Rectangular Reflective surface: 37 mm x 56 mm Triple reflector size: 4 mm Material: Plastic Base material: Plastic Chemical designation of the material: PMMA8N Fastening: Through-hole mounting, Adhesive

Part number code

Part designation: AAA25C d EE-f.GGH/iJ-K

AAA25C	Operating principle / construction: HT25C: diffuse reflection sensor with background suppression PRK25C: retro-reflective photoelectric sensor with polarization filter LS25C: throughbeam photoelectric sensor transmitter LE25C: throughbeam photoelectric sensor receiver DRT25C: Dynamic reference diffuse sensor
--------	---



d	Light type: n/a: red light l: infrared light
EE	Light source: n/a: LED L1: laser class 1 L2: laser class 2
f	Preset range (optional): n/a: operating range acc. to data sheet xxxF: preset range [mm]
GG	Equipment: A: autocollimation principle (single lens) S: small light spot D: detection of stretch-wrapped objects X: extended model HF: suppression of HF illumination (LED) XL: extra long light spot T: autocollimation principle (single lens) for highly transparent bottles without tracking TT: autocollimation principle (single lens) for highly transparent bottles with tracking
Н	Operating range adjustment: 1: 270° potentiometer 2: multiturn potentiometer 3: teach-in via button
i	Switching output/function OUT 1/IN: Pin 4 or black conductor: 2: NPN transistor output, light switching N: NPN transistor output, dark switching 4: PNP transistor output, light switching P: PNP transistor output, dark switching X: pin not used 8: activation input (activation with high signal) L: IO-Link interface (SIO mode: PNP light switching, NPN dark switching)
J	Switching output / function OUT 2/IN: pin 2 or white conductor: 2: NPN transistor output, light switching N: NPN transistor output, dark switching 4: PNP transistor output, light switching P: PNP transistor output, dark switching W: warning output, dark switching X: pin not used 6: push-pull switching output, PNP light switching, NPN dark switching T: teach-in via cable
К	Electrical connection: n/a: cable, standard length 2000 mm, 4-wire 200-M12: cable, length 200 mm with M12 connector, 4-pin, axial (plug) M8: M8 connector, 4-pin (plug) M12: M12 connector, 4-pin (plug) 200-M8: cable, length 200 mm with M8 connector, 4-pin, axial (plug)

Note

A list with all available device types can be found on the Leuze website at www.leuze.com.

Notes

Observe intended use!

- · This product is not a safety sensor and is not intended as personnel protection.
- The product may only be put into operation by competent persons.
- · Only use the product in accordance with its intended use.

For UL applications:

- · Only for use in "class 2" circuits
- These proximity switches shall be used with UL Listed Cable assemblies rated 30V, 0.5A min, in the field installation, or equivalent (categories: CYJV/CYJV7 or PVVA/PVVA7)



WARNING! LASER RADIATION - CLASS 1 LASER PRODUCT

The device satisfies the requirements of IEC 60825-1:2007 (EN 60825-1:2007) safety regulations for a product of **laser class 1** as well as the U.S. 21 CFR 1040.10 regulations with deviations corresponding to "Laser Notice No. 50" from June 24, 2007.

- Observe the applicable statutory and local laser protection regulations.
- The device must not be tampered with and must not be changed in any way. There are no user-serviceable parts inside the device.
 Repairs must only be performed by Leuze electronic GmbH + Co. KG.

Accessories

Connection technology - Connection cables

Part no.	Designation	Article	Description
50130652	KD U-M12-4A- V1-050	Connection cable	Connection 1: Connector, M12, Axial, Female, A-coded, 4 -pin Connection 2: Open end Shielded: No Cable length: 5,000 mm Sheathing material: PVC
50130690	KD U-M12-4W- V1-050	Connection cable	Connection 1: Connector, M12, Angled, Female, A-coded, 4 -pin Connection 2: Open end Shielded: No Cable length: 5,000 mm Sheathing material: PVC

Mounting technology - Mounting brackets

	Part no.	Designation	Article	Description
50	0118543	BT 300M.5	-	Design of mounting device: Angle, L-shape Fastening, at system: Through-hole mounting Mounting bracket, at device: Screw type, Suited for M4 screws Type of mounting device: Adjustable Material: Stainless steel

Mounting technology - Rod mounts

	Part no.	Designation	Article	Description
do	50117829	BTP 200M-D12	Mounting system	Design of mounting device: Protection hood Fastening, at system: For 12 mm rod Mounting bracket, at device: Screw type Type of mounting device: Clampable, Adjustable, Turning, 360° Material: Metal

Leuze electronic GmbH + Co. KG, In der Braike 1, 73277 Owen Phone: +49 7021 573-0, Fax: +49 7021 573-199



Part no.	Designation	Article	Description
50117252	BTU 300M-D12	Mounting system	Design of mounting device: Mounting system Fastening, at system: For 12 mm rod, Sheet-metal mounting Mounting bracket, at device: Screw type, Suited for M4 screws Type of mounting device: Clampable, Adjustable, Turning, 360° Material: Metal

Micro-triad-type reflectors

Part no.	Designation	Article	Description
50117583	MTKS 50x50.1	Reflector	Design: Rectangular Reflective surface: 50 mm x 50 mm Triple reflector size: 1.2 mm Material: Plastic Base material: Plastic Chemical designation of the material: PMMA8N Fastening: Through-hole mounting, Adhesive

Note

A list with all available accessories can be found on the Leuze electronic website in the Download tab of the article detailed page.