



the sensor people





Figure can vary

Part no.: 50122954 CML720i-R05-800.A/PB-M12 Light curtain receiver





Contents

- Technical data
- . Dimensioned drawings
- Electrical connection
- · Operation and display
- Suitable transmitters
- · Part number code
- Notes
- Accessories



Technical data

Basic data			
Series	720		
Operating principle	Throughbeam principle		
Device type	Receiver		
Contains	2x BT-NC sliding block		
Application	Object measurement		
Special design			
Special design	Crossed-beam scanning Diagonal-beam scanning Parallel-beam scanning		
Optical data			
Operating range	Guaranteed operating range		
Operating range	0.1 3.5 m		
Operating range limit	Typical operating range		
Operating range limit	0.1 4.5 m		
Measurement field length	800 mm		
Number of beams	160 Piece(s)		
Beam spacing	5 mm		
Measurement data			
Minimum object diameter	10 mm		
Electrical data			
Protective circuit	Polarity reversal protection Short circuit protected Transient protection		
Performance data			
Supply voltage U _B	18 30 V , DC		
Residual ripple	0 15 % , From U _B		
Open-circuit current	0 215 mA , The specified values refer to the entire package consisting of transmitter and receiver.		
Inputs/outputs selectable			
Output current, max.	100 mA		
Input resistance	6,000 Ω		
Number of inputs/outputs selectable	2 Piece(s)		
Туре	Inputs/outputs selectable		
Voltage type, outputs	DC		
Switching voltage, outputs	Typ. U _B / 0 V		
Voltage type, inputs	DC		
Switching voltage, inputs	high: ≥6V low: ≤4V		
Input/output 1			
Activation/disable delay	1 ms		
Timing			
Cycle time	5.2 ms		



PROFIBUS DP	Interface			
Process		PROFIBUS DP		
Service Interface Type	PROFIBUS DP			
Type IO-Link Function Configuration via software Service Connection Very Consection Number of connections 2 Piece(s) Plug outlet Axial Connection 1 Configuration interface Connection to transmitter Signal IN Sig	Function	Process		
Type IO-Link Function Configuration via software Service Connection Very Consection Number of connections 2 Piece(s) Plug outlet Axial Connection 1 Configuration interface Connection to transmitter Signal IN Sig	Service interface			
		IO-Link		
Service				
Number of connections Plug outlet Axial Connection 1 Function Connection 0 Function Connection of transmitter Signal IN Signal OUT Voltage supply Type of connection Thread size M12 Type Male Material No. of pins Bus OUT Type of connection Connector 0 Function Bus OUT Type of connection Connection Connection Connection Connection Connection Connection Connection Connection During Acoded Connection Function Bus OUT Type of connection Connection Connection Connection Connection Connection Connection Connection Type of connection Connection Connection Connection Connection Connection Connection During Material Metal No. of pins Signal Metal No. of pins Signal Metal No. of pins Design Cubic Dimension (Wx Hx L) Design Cubic Dimension (Wx Hx L) Design Cubic	Function			
Plug outlet Axial Connection 1 Function Configuration interface Connection to transmitter Signal N S	Connection			
Connection 1 Function Configuration interface Connection to transmitter Signal INI Signal OUT Voltage supply Type of connection Connector Thread size M12 Type Male Material Metal No. of pins Bus IN Encoding A-coded Connection 2 Function Bus OUT Type of connection Connector 2 Function Bus IN Bus OUT Type of connection Connector 3 Function Bus OUT Type of connection Connector Thread size M12 Type Female Material Metal No. of pins S-pin Encoding Bus IN Bus OUT Type of connection Connector Thread size M12 Type Female Material Metal No. of pins S-pin Encoding B-coded Mechanical data Design Cubic Dimension (Wx H x L) 29 mm x 35.4 mm x 875 mm Housing material Metal, Aluminum Lens cover material Plastic Housing color Silver Type of fastening Groove mounting Via optional mounting device Operation and display Type of display LED OLED display Number of LEDs Q Pince(s) Software Feach-in	Number of connections	2 Piece(s)		
Function Configuration interface Connection to transmitter Signal IN Signal ON M12 Type Signal ON Signal	Plug outlet	Axial		
Connection transmitter Signal IN Signal OUT Voltage supply Type of connection Thread size M12 Type Male Material No. of pins Bus No. of pins Bus No. Encoding A-coded Connection Thread size Function Bus No. Type of connection Connector Thread size M12 Type of connection Thread size M12 Type of connection Thread size M12 Type Female Material Metal No. of pins S-pin Encoding Bus OUT Type of connection Connector Thread size M12 Type Female Material Metal No. of pins S-pin Encoding B-coded Mechanical data Design Cubic Dimension (Wx H x L) 29 mm x 35.4 mm x 875 mm Housing material Metal , Aluminum Lens cover material Plastic Net weight 1,000 g Housing color Silver Type of fastening Groove mounting Via optional mounting device Operation and display Type of display Number of LEDs OLED display Number of LEDs	Connection 1			
Thread size	Function	Connection to transmitter Signal IN Signal OUT		
Type Male Material Metal No. of pins 8 - pin Encoding A-coded Connection 2 Function BUS IN BUS OUT Type of connection Connector Thread size M12 Type Female Material Metal No. of pins 5 - pin Encoding B-coded Mechanical data Design Cubic Dimension (W x H x L) 29 mm x 35.4 mm x 875 mm Housing material Metal , Aluminum Lens cover material Plastic Net weight 1,000 g Housing color Silver Type of fastening Groove mounting Via optional mounting device Operation and display Type of configuration Eccels LED OLED display Number of LEDs 2 Piece(s) Type of configuration Type of configuration	Type of connection	Connector		
Material Metal No. of pins 8 - pin Encoding A-coded Connection 2 Function BUS IN BUS OUT Type of connection Connector Thread size M12 Type Female Material Metal No. of pins 5 - pin Encoding B-coded Wechanical data Design Cubic Dimension (W x H x L) 29 mm x 35.4 mm x 875 mm Housing material Metal, Aluminum Lens cover material Plastic Net weight 1,000 g Housing color Silver Type of fastening Coperation and display Type of display Number of LEDs Configuration BUS IN BU	Thread size	M12		
No. of pins 8 8 -pin Encoding A-coded Connection 2 Function BUS IN BUS OUT Type of connection Connector Thread size M12 Type Female Material Metal No. of pins 5 -pin Encoding B-coded Mechanical data Design Cubic Dimension (W x H x L) 29 mm x 35.4 mm x 875 mm Housing material Metal Plastic Net weight 1,000 g Housing color Silver Type of fastening Groove mounting via optional mounting device Operation and display Type of configuration Software Connector BUS IN B	Туре	Male		
Encoding A-coded Connection 2 Function BUS IN BUS OUT Type of connection Connector Thread size M12 Type Female Material Metal No. of pins 5 - pin Encoding B-coded Mechanical data Design Cubic Dimension (W x H x L) 29 mm x 35.4 mm x 875 mm Housing material Metal Aluminum Lens cover material Plastic Net weight 1,000 g Housing color Silver Type of fastening Groove mounting Via optional mounting device Operation and disptay Type of configuration Software Type of configuration Software Type of configuration Software Teach-in	Material	Metal		
Function BUS IN BUS OUT Type of connection Connector Thread size M12 Type Female Material Metal No. of pins 5-pin Encoding B-coded Mechanical data Design Cubic Dimension (W x H x L) 29 mm x 35.4 mm x 875 mm Housing material Metal, Aluminum Lens cover material Plastic Net weight 1,000 g Housing color Silver Type of fastening Groove mounting Via optional mounting device Operation and display Type of display Number of LEDs 2 Piece(s) Type of configuration Software Teach-in	No. of pins	8 -pin		
Function BUS IN BUS OUT Type of connection Connector Thread size M12 Type Female Material Metal No. of pins Encoding B-coded Mechanical data Design Cubic Dimension (W x H x L) 29 mm x 35.4 mm x 875 mm Housing material Metal, Aluminum Lens cover material Net weight 1,000 g Housing color Silver Type of fastening Operation and display Type of display Number of LEDs Type of configuration Software Teach-in Connector M12 Connector M12 Connector M24 Metal Aluminum Alterial A	Encoding	A-coded		
Type of connection Thread size M12 Type Female Material Metal No. of pins Encoding B-coded Mechanical data Design Cubic Dimension (W x H x L) Design Metal, Aluminum Lens cover material Net weight Housing color Silver Type of fastening Operation and display Type of display Number of LEDs Type of configuration Connector M12 Metal Meta	Connection 2			
Thread size M12 Type Female Material Metal No. of pins 5 -pin Encoding B-coded Mechanical data Design Cubic Dimension (W x H x L) 29 mm x 35.4 mm x 875 mm Housing material Metal , Aluminum Lens cover material Plastic Net weight 1,000 g Housing color Silver Type of fastening Groove mounting Via optional mounting device Operation and display Type of display LED OLED display Number of LEDs 2 Piece(s) Type of configuration Software Teach-in	Function			
Type Female Material Metal No. of pins 5 -pin Encoding B-coded Mechanical data Design Cubic Dimension (W x H x L) 29 mm x 35.4 mm x 875 mm Housing material Metal , Aluminum Lens cover material Plastic Net weight 1,000 g Housing color Silver Type of fastening Groove mounting Via optional mounting device Operation and display Type of display LED OLED display Number of LEDs 2 Piece(s) Type of configuration Software Teach-in				
Material Metal No. of pins 5-pin Encoding B-coded Mechanical data Design Cubic Dimension (W x H x L) 29 mm x 35.4 mm x 875 mm Housing material Metal , Aluminum Lens cover material Plastic Net weight 1,000 g Housing color Silver Type of fastening Groove mounting Via optional mounting device Operation and display Type of display LED OLED display Number of LEDs 2 Piece(s) Type of configuration Software Teach-in				
No. of pins Encoding B-coded Mechanical data Design Cubic Dimension (W x H x L) 29 mm x 35.4 mm x 875 mm Housing material Metal , Aluminum Lens cover material Plastic Net weight 1,000 g Housing color Silver Type of fastening Groove mounting via optional mounting device Operation and display Type of display LED OLED display Number of LEDs 2 Piece(s) Type of configuration Software Teach-in				
Encoding Mechanical data Design Cubic Dimension (W x H x L) Housing material Encover material Net weight Housing color Type of fastening Mechanical data Plastic Groove mounting Via optional mounting device Operation and display Type of display Number of LEDs Type of configuration B-coded Cubic Cubic Cubic Cubic Cubic Cubic Cubic Cubic Cubic Serving Serving Capture Cubic Cubic Serving Serving Cubic Serving Metal , Aluminum Plastic Plastic Silver Type of fastening Groove mounting Via optional mounting device				
Mechanical data Design Cubic Dimension (W x H x L) 29 mm x 35.4 mm x 875 mm Housing material Metal , Aluminum Lens cover material Plastic Net weight 1,000 g Housing color Silver Type of fastening Groove mounting Via optional mounting device Operation and display Type of display LED OLED display Number of LEDs 2 Piece(s) Type of configuration Software Teach-in				
Design Cubic Dimension (W x H x L) 29 mm x 35.4 mm x 875 mm Housing material Metal , Aluminum Lens cover material Plastic Net weight 1,000 g Housing color Silver Type of fastening Groove mounting Via optional mounting device Operation and display Type of display LED OLED display Number of LEDs 2 Piece(s) Type of configuration Software Teach-in	Encoding	B-coded		
Dimension (W x H x L) 29 mm x 35.4 mm x 875 mm Housing material Metal , Aluminum Lens cover material Plastic Net weight 1,000 g Housing color Silver Type of fastening Groove mounting Via optional mounting device Operation and display Type of display LED OLED display Number of LEDs 2 Piece(s) Type of configuration Software Teach-in	Mechanical data			
Housing material Lens cover material Plastic Net weight 1,000 g Housing color Type of fastening Groove mounting Via optional mounting device Operation and display Type of display LED OLED display Number of LEDs 2 Piece(s) Type of configuration Software Teach-in				
Lens cover material Plastic Net weight 1,000 g Housing color Silver Type of fastening Groove mounting Via optional mounting device Operation and display Type of display LED OLED display Number of LEDs 2 Piece(s) Type of configuration Software Teach-in				
Net weight 1,000 g Housing color Silver Type of fastening Groove mounting Via optional mounting device Operation and display Type of display LED OLED display Number of LEDs 2 Piece(s) Type of configuration Software Teach-in				
Housing color Type of fastening Groove mounting Via optional mounting device Operation and display Type of display LED OLED display Number of LEDs 2 Piece(s) Type of configuration Software Teach-in				
Type of fastening Groove mounting Via optional mounting device Operation and display Type of display LED OLED display Number of LEDs 2 Piece(s) Type of configuration Software Teach-in				
Via optional mounting device Operation and display Type of display LED OLED display Number of LEDs 2 Piece(s) Type of configuration Software Teach-in				
Type of display LED OLED display Number of LEDs 2 Piece(s) Type of configuration Software Teach-in	Type of fastening	Groove mounting Via optional mounting device		
OLED display Number of LEDs 2 Piece(s) Type of configuration Software Teach-in	Operation and display			
Type of configuration Software Teach-in	Type of display			
Teach-in	Number of LEDs	2 Piece(s)		
Operational controls Membrane keyboard	Type of configuration			
	Operational controls	Membrane keyboard		

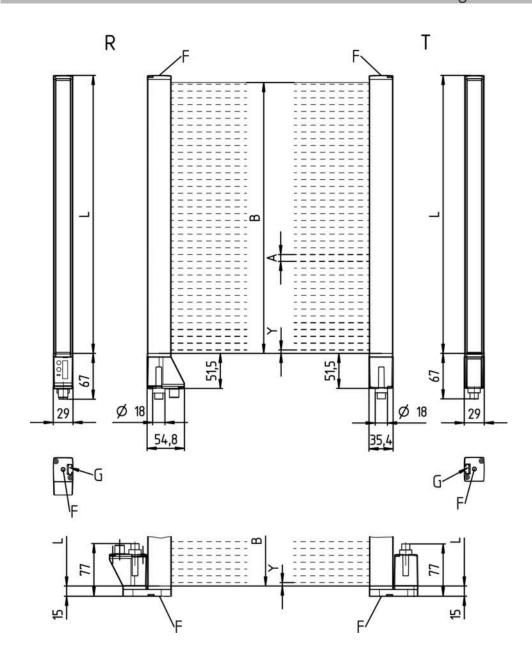


Environmental data	
Ambient temperature, operation	-30 60 °C
Ambient temperature, storage	-40 70 °C
Certifications	
Degree of protection	IP 65
Protection class	III
Certifications	c CSA US
Standards applied	IEC 60947-5-2
Classification	
Customs tariff number	90314990
eCl@ss 8.0	27270910
eCl@ss 9.0	27270910
ETIM 5.0	EC002549
ETIM 6.0	EC002549

Dimensioned drawings

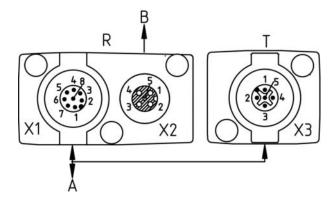
All dimensions in millimeters





- A Beam spacing 5 mm B Measurement field length 800 mm
- F M6 thread
- G Fastening groove L Profile length 808 mm
- T Transmitter
- R Receiver
- Y 2.5 mm



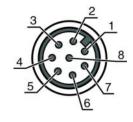


A PWR / SW IN/OUT B BUS IN / OUT

Electrical connection

Connection 1		
Function	Configuration interface Connection to transmitter Signal IN Signal OUT Voltage supply	
Type of connection	Connector	
Thread size	M12	
Туре	Male	
Material	Metal	
No. of pins	8 -pin	
Encoding	A-coded	

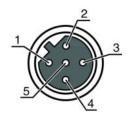
Pin	Pin assignment			
1	V+			
2	I/O 1			
3	GND			
4	IO-Link			
5	I/O 2			
6	RS 485 Tx+			
7	RS 485 Tx+			
8	FE/SHIELD			



Connection 2	
Function	BUS IN BUS OUT
Type of connection	Connector
Thread size	M12
Туре	Female
Material	Metal
No. of pins	5 -pin
Encoding	B-coded



Pin	Pin assignment
1	V+
2	Tx-
3	PB GND
4	Tx+
5	FE/SHIELD



Operation and display

LEDs

LED	Display	Meaning
1	Green, continuous light	Operational readiness
	Green, flashing	Teach / error
		Measurement frequency display
2 Yellow, continuous light Light path		Light path free, with function reserve
	Yellow, flashing	No function reserve
	Off	Object detected

Suitable transmitters

Part no.	Designation	Article	Description
50119377	CML720i- T05-800.A-M12	Light curtain transmitter	Operating range: 0.1 3.5 m Connection: Connector, M12, Axial, 5 -pin

Part number code

Part designation: CML7XXi-YZZ-AAAA.BCCCDDD-EEEFFF

CML	Operating principle: Measuring light curtain		
7XXi	Series: 720i: 720i series 730i: 730i series		
Y	Device type: T: transmitter R: receiver		
ZZ	Beam spacing: 05: 5 mm 10: 10 mm 20: 20 mm 40: 40 mm		
AAAA	Measurement field length [mm], dependent on beam spacing		
В	Equipment: A: connector outlet, axial R: rear connector outlet		



ccc	Interface: L: IO-Link /CN: CANopen /PB: PROFIBUS /PN: PROFINET /CV: Analog current and voltage output /D3: RS 485 Modbus		
DDD	Special equipment: -PS: Power Setting		
EEE	Electrical connection: M12: M12 connector		
FFF	-EX: Explosion protection:		

Note

A list with all available device types can be found on the Leuze electronic website at www.leuze.com.

Notes

Observe intended use!

- · This product is not a safety sensor and is not intended as personnel protection.
- The product may only be put into operation by competent persons.
- · Only use the product in accordance with its intended use.

For UL applications:

- For UL applications, use is only permitted in Class 2 circuits in accordance with the NEC (National Electric Code).
- These proximity switches shall be used with UL Listed Cable assemblies rated 30V, 0.5A min, in the field installation, or equivalent (categories: CYJV/CYJV7 or PVVA/PVVA7)

Accessories

Connection technology - Connection cables

Part no.	Designation	Article	Description
50132079	KD U-M12-5A- V1-050	Connection cable	Connection 1: Connector, M12, Axial, Female, A-coded, 5 -pin Connection 2: Open end Shielded: No Cable length: 5,000 mm Sheathing material: PVC

Leuze electronic GmbH + Co. KG, In der Braike 1, 73277 Owen Phone: +49 7021 573-0, Fax: +49 7021 573-199



Connection technology - Y distribution cables

	Part no.	Designation	Article	Description
		K-Y1 M12A-5m- M12A-S-PUR	Interconnection cable	Connection 1: Connector, M12, Axial, Female, A-coded, 5 -pin Connection 2: Connector, M12, Axial, Male, A-coded, 5 -pin Connection 3: Connector, M12, Axial, Female, A-coded, 8 -pin Shielded: Yes Cable length fork 1: 5,000 mm Cable length fork 2: 150 mm Sheathing material: PUR
	50123265	K-YPB M12A-5m- M12A-S-PUR	Interconnection cable	Suitable for interface: PROFIBUS DP Connection 1: Connector, M12, Axial, Male, B-coded, 5 -pin Connection 2: Connector, M12, Axial, Female, B-coded, 5 -pin Connection 3: Connector, M12, Axial, Male, B-coded, 5 -pin Shielded: Yes Cable length fork 1: 5,000 mm Cable length fork 2: 250 mm Sheathing material: PUR

Mounting technology - Mounting brackets

Part no.	Designation	Article	Description
50142900	BT 700M.5-2SET	Mounting device set	Contains: 2x mounting brackets, 1 teach template, 4 M6 x 10 screws Design of mounting device: Bracket mounting Fastening, at system: Through-hole mounting, T slotted hole Mounting bracket, at device: Screw type, Sliding block Type of mounting device: Rigid Material: Steel

Mounting technology - Swivel mounts

	Part no.	Designation	Article	Description
EE.	429046	BT-2R1	Mounting bracket set	Contains: 2x BT-R swivel mount, 1 cylinder for mounting on the light curtain Fastening, at system: Through-hole mounting Mounting bracket, at device: Clampable Type of mounting device: Turning, 360° Material: Metal, Plastic

Part no.	Designation	Article	Description
50121098	SET MD12-US2-IL1.1 + Zub.	Diagnostics set	Interface: USB Connections: 2 Piece(s) Degree of protection: IP 20

Services

Part no.	Designation	Article	Description
\$981001	CS10-S-110	Start-up support	Details: Performed at location of customer's choosing, duration: max. 10 hours. Conditions: Devices and connection cables are already mounted, price not including travel costs and, if applicable, accommodation expenses. Restrictions: No mechanical (mounting) and electrical (wiring) work performed, no changes (attachments, wiring, programming) to third-party components in the nearby environment.

Leuze electronic GmbH + Co. KG, In der Braike 1, 73277 Owen Phone: +49 7021 573-0, Fax: +49 7021 573-199



Part no.	Designation	Article	Description
\$981005	CS10-T-110	Product training	Details: Location and content to be agreed upon, duration: max. 10 hours. Conditions: Price not including travel costs and, if applicable, accommodation expenses. Restrictions: Travel costs and accommodation expenses charged separately and according to expenditure.

Note

A list with all available accessories can be found on the Leuze electronic website in the Download tab of the article detailed page.