# EVERLIGHT EVERLIGHT ELECTRONICS CO.,LTD.

#### **Technical Data Sheet**

# Right Angle Lens Chip LEDs with Bi-Color (Multi-Color)

#### 12-22/G6R8C-A30/2C

#### **Features**

- Package in 8mm tape on 7" diameter reel.
- Compatible with automatic placement equipment.
- Compatible with infrared and vapor phase reflow solder process.
- Multi-color type.
- Pb-free.
- The product itself will remain within RoHS compliant version.

#### **Descriptions**

- The 12-22 SMD LED is much smaller than lead frame type components, thus enable smaller board size, higher packing density, reduced storage space and finally smaller equipment to be obtained.
- Besides, lightweight makes them ideal for miniature applications. etc.

#### **Applications**

- Backlighting in dashboard and switch.
- Telecommunication: indicator and backlighting in telephone and fax.
- Flat backlight for LCD, switch and symbol.
- General use.

#### **Device Selection Guide**

Chip		F	Desire Colon	
Type	Material	Emitted Color	Resin Color	
G6	AlGaInP	Brilliant Yellow Green	W Cl	
R8	AlGaInP	Deep Red	Water Clear	



Everlight Electronics Co., Ltd. Device No: SZDSE-122-A24

Revision

: 1

Prepared date:10-Nov-2007

http://www.everlight.com

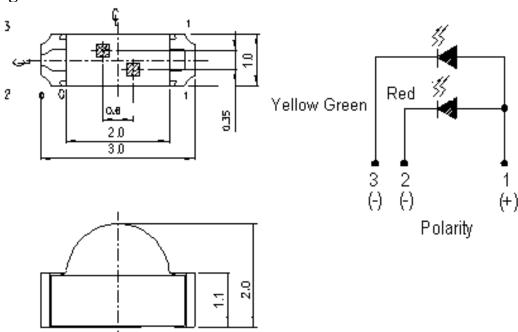
Prepared by: LeiHui Release Date:2008-09-20 00:16:09.0

Rev: 1

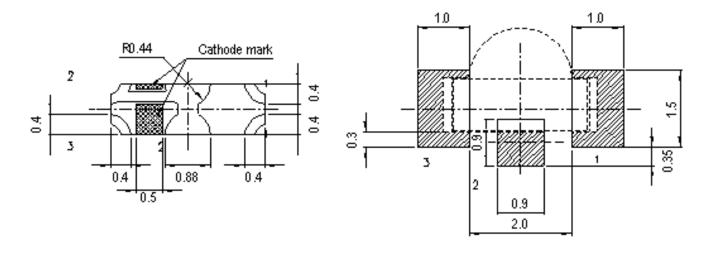
LifecyclePhase:正式發行 **Expired Period: Forever** 

Page: 1 of 12

# **Package Outline Dimensions**



For reflow soldering (propose)



**Note:** The tolerances unless mentioned is  $\pm 0.1$ mm ,Unit = mm

Everlight Electronics Co., Ltd.

Revision Device No: SZDSE-122-A24

LifecyclePhase:正式發行

http://www.everlight.com

Rev: 1

Page: 2 of 12

Prepared date:10-Nov-2007elease Defrepared by Leaful 0:16:09.0



# **Absolute Maximum Ratings (Ta=25**

Parameter	Symbol	Rating	Unit	
Reverse Voltage	$V_R$	5	V	
F 10	τ.	G6:25		
Forward Current	<b>I</b> F	R8:25	mA	
Peak Forward Current	т	G6:60		
(Duty 1/10 @1KHz)	IFP	R8:60	mA	
Danna Diania dia a	Pd	G6:60		
Power Dissipation		R8:60	mW	
Electricated Discharge (IIDM)	ESD	G6:2000	<b>X</b> 7	
Electrostatic Discharge(HBM)		R8:2000	V	
Operating Temperature	Topr	-40 ~ +85		
Storage Temperature	Tstg	-40~ +90		
	m 1	Reflow Soldering:	260 for 10 sec.	
Soldering Temperature	Tsol	Hand Soldering: 350 for 3 sec.		

Revision Everlight Electronics Co., Ltd. http://www.everlight.com Rev: 1 Page: 3 of 12

Prepared date: 10-Nov-2067elease Derical System On 16:09.0



# **Electro-Optical Characteristics (Ta=25**

Parameter	Symbol		Min.	Typ.	Max.	Unit	Condition
T . T	Iv	G6	28.5		72.0		
Luminous Intensity		R8	28.5		72.0	mcd	
Viewing Angle	2	1/2		120		deg	
D 1 W 1 4	p	G6		575		nm	
Peak Wavelength		R8		650			
Dominant Wavelength	d	G6		573		nm	I <sub>F</sub> =20mA
		R8		639		11111	
Spectrum Radiation		G6		20			
Bandwidth		R8		20		nm	
Forward Voltage	$V_{\rm F}$	G6	1.7	2.0	2.4	V	
1 of ward voltage		R8	1.7	2.0	2.4		
Reverse Current	IR	G6			10		V <sub>R</sub> =5V
Reverse Current		R8			10	μA	V K—3 V

#### **Notes:**

1.Tolerance of Luminous Intensity ±11%

Revision Everlight Electronics Co., Ltd. http://www.everlight.com Rev: 1 Page: 4 of 12

Prepared date: 10-Nov-2007elease Derivation 0:16:09.0



#### **Bin Range Of Luminous Intensity**

**G6** 

Bin	Min	Max	Unit	Condition	
N	28.5	45.0	,	I <sub>F</sub> =20mA	
P	45.0	72.0	mcd		
70					

**R8** 

Bin	Min	Max	Unit	Condition	
N	28.5	45.0		I <sub>F</sub> =20mA	
P	45.0	72.0	mcd		

#### **Notes:**

1.Tolerance of Luminous Intensity ±11%



Everlight Electronics Co., Ltd. Device No: SZDSE-122-A24

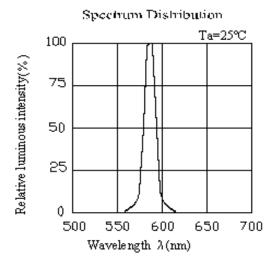
Revision

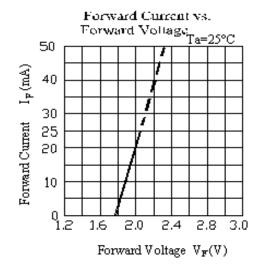


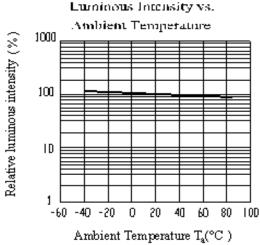
# EVERLIGHT EVERLIGHT ELECTRONICS CO.,LTD.

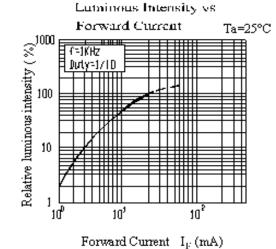
#### 12-22/G6R8C-A30/2C

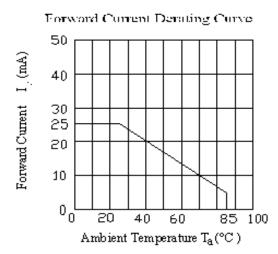
#### **Typical Electro-Optical Characteristics Curves G**6

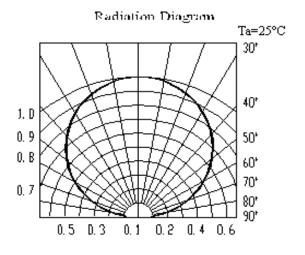












LifecyclePhase:正式發行

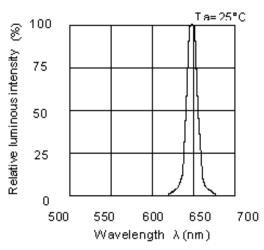


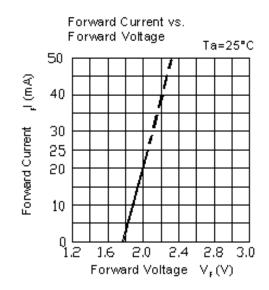
# EVERLIGHT ELECTRONICS CO.,LTD.

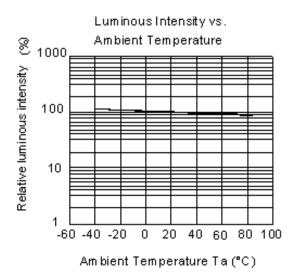
#### 12-22/G6R8C-A30/2C

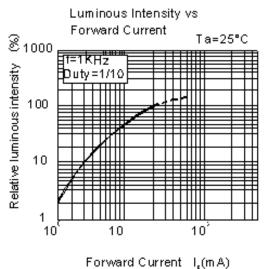
#### **Typical Electro-Optical Characteristics Curves R8**

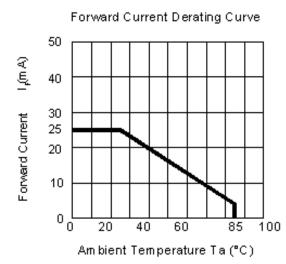


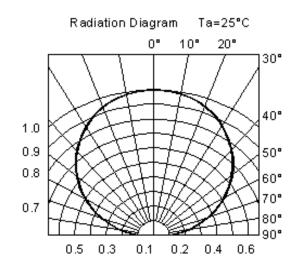












Everlight Electronics Co., Ltd.

Device No: SZDSE-122-A24

LifecyclePhase:正式發行

Revision

http://www.everlight.com

Rev: 1

Page: 7 of 12

Prepared date: 10-Nov-2007elease Derepared by Lefful 0:16:09.0

#### Label explanation

**CAT: Luminous Intensity Rank** 

**HUE: Dom. Wavelength Rank** 

**REF: Forward Voltage Rank** 



# Reel Dimensions 2.0±0.5 2.0±

**Note:** The tolerances unless mentioned is  $\pm 0.1$ mm, Unit = mm

Everlight Electronics Co., Ltd.

Revision Device No: SZDSE-122-A24

LifecyclePhase:正式發行

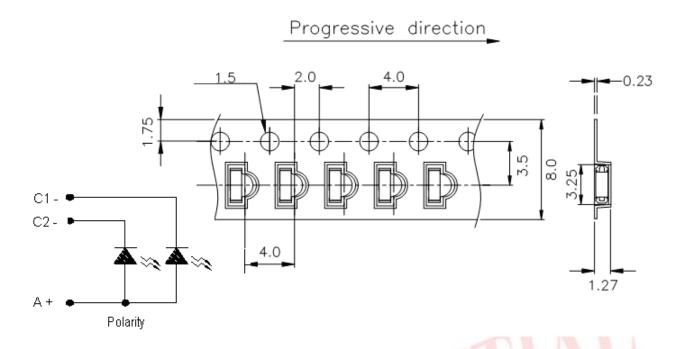
http://www.everlight.com

Rev: 1

Page: 8 of 12

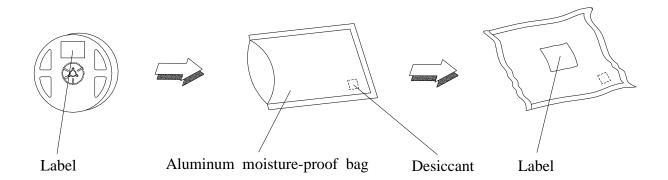
Prepared date:10-Nov-2007elease Driepared by Leifful 0:16:09.0

#### Carrier Tape Dimensions: Loaded quantity 2000 PCS per reel



**Note:** The tolerances unless mentioned is  $\pm 0.1$ mm, Unit = mm

# **Moisture Resistant Packaging**



Everlight Electronics Co., Ltd.

Device No: SZDSE-122-A24

LifecyclePhase:正式發行

Revision

http://www.everlight.com

Rev: 1

Page: 9 of 12

Prepared date:10-Nov-2007elease Derepared by Leafful 0:16:09.0



#### **Reliability Test Items And Conditions**

The reliability of products shall be satisfied with items listed below.

Confidence level: 90%

LTPD: 10%

No.	Items	Test Condition	Test Hours/Cycles	Sample Size	Ac/Re
1	Reflow Soldering	Temp.: 260 ±5 Min. 5sec.	6 Min.	22 PCS.	0/1
2	Temperature Cycle	H: +100 15min 5 min L: -40 15min	300 Cycles	22 PCS.	0/1
3	Thermal Shock	H: +100 5min 10 sec L: -10 5min	300 Cycles	22 PCS.	0/1
4	High Temperature Storage	Temp.: 100	1000 Hrs.	22 PCS.	0/1
5	Low Temperature Storage	Temp. : -40	1000 Hrs.	22 PCS.	0/1
6	DC Operating Life	$I_F = 20 \text{ mA}$	1000 Hrs.	22 PCS.	0/1
7	High Temperature / High Humidity	85 / 85%RH	1000 Hrs.	22 PCS.	0/1

Revision Everlight Electronics Co., Ltd. http://www.everlight.com Rev: 1 Page: 10 of 12

Prepared date: 10-Nov-2067elease Derivated by Leafur 0:16:09.0

#### **Precautions For Use**

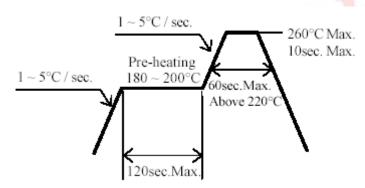
1. Over-current-proof

Customer must apply resistors for protection, otherwise slight voltage shift will cause big current change ( Burn out will happen ).

- 2. Storage
- 2.1 Do not open moisture proof bag before the products are ready to use.
- 2.2 Before opening the package: The LEDs should be kept at 30 or less and 90%RH or less.
- 2.3 After opening the package: The LED's floor life is 1 year under 30 or less and 60% RH or less.

  If unused LEDs remain, it should be stored in moisture proof packages.
- 2.4 If the moisture absorbent material (silica gel) has faded away or the LEDs have exceeded the storage time, baking treatment should be performed using the following conditions.

  Baking treatment: 60±5 for 24 hours.
- 3. Soldering Condition
- 3.1 Pb-free solder temperature profile



- 3.2 Reflow soldering should not be done more than two times.
- 3.3 When soldering, do not put stress on the LEDs during heating.
- 3.4 After soldering, do not warp the circuit board.

Revision Everlight Electronics Co., Ltd. http://www.everlight.com Rev: 1 Page: 11 of 12

Prepared date: 10-Nov-2007elease Derivative Design Compared by Design October 12

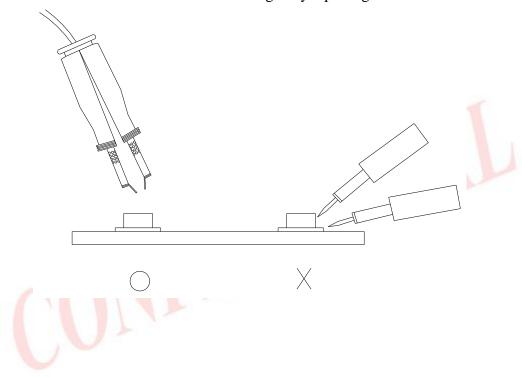


#### 4. Soldering Iron

Each terminal is to go to the tip of soldering iron temperature less than 350 for 3 seconds within once in less than the soldering iron capacity 25W. Leave two seconds and more intervals, and do soldering of each terminal. Be careful because the damage of the product is often started at the time of the hand solder.

#### 5.Repairing

Repair should not be done after the LEDs have been soldered. When repairing is unavoidable, a double-head soldering iron should be used (as below figure). It should be confirmed beforehand whether the characteristics of the LEDs will or will not be damaged by repairing.



EVERLIGHT ELECTRONICS CO., LTD.

Office: No 25, Lane 76, Sec 3, Chung Yang Rd, Tucheng, Taipei 236, Taiwan, R.O.C Tel: 886-2-2267-2000, 2267-9936 Fax: 886-2267-6244, 2267-6189, 2267-6306

http://www.everlight.com

Revision Everlight Electronics Co., Ltd. http://www.everlight.com Rev: 1 Page: 12 of 12

Prepared date: 10-Nov-2067elease Derivative Device No: SZDSE-122-A24

Prepared date: 10-Nov-2067elease Derivative Device No: SZDSE-122-A24