SMART SENSOR BUSINESS

Leuze electronic

the sensor people



Part no.: 50123404 CML730i-R10-2400.R/D3-M12 Light curtain receiver



Figure can vary

Contents

- Technical data
- · Dimensioned drawings
- Electrical connection
- · Operation and display
- Suitable transmitters
- Part number code
- Notes
- Accessories

Part no.: 50123404 – CML730i-R10-2400.R/D3-M12 – Light curtain receiver

Technical data

Basic data	
Series	730
Operating principle	Throughbeam principle
Device type	Receiver
Contains	Accessories for the use of the BT-2R1
Application	Detection of transparent objects Object measurement
Special design	
Special design	Crossed-beam scanning Diagonal-beam scanning Parallel-beam scanning
Optical data	
Operating range	Guaranteed operating range
Operating range	0.3 9.5 m
Operating range, transparent media	0.3 3.5 m
Operating range limit	Typical operating range
Operating range limit	0.2 12 m
Measurement field length	2,400 mm
Number of beams	240 Piece(s)
Beam spacing	10 mm
	10 11111
Measurement data	
Minimum object diameter	20 mm
Electrical data	
Protective circuit	Polarity reversal protection
Protective circuit	Polarity reversal protection Short circuit protected Transient protection
Protective circuit Performance data	Short circuit protected
	Short circuit protected
Performance data	Short circuit protected Transient protection
Performance data Supply voltage U _B Residual ripple Open-circuit current	Short circuit protected Transient protection 18 30 V , DC
Performance data Supply voltage UB Residual ripple Open-circuit current Inputs/outputs selectable	Short circuit protected Transient protection 18 30 V , DC 0 15 % , From UB 0 435 mA , The specified values refer to the entire package consisting of transmitter and receiver.
Performance data Supply voltage U _B Residual ripple Open-circuit current	Short circuit protected Transient protection 18 30 V , DC 0 15 % , From U _B 0 435 mA , The specified values refer to the entire package con- sisting of transmitter and receiver. 2 Piece(s)
Performance data Supply voltage UB Residual ripple Open-circuit current Inputs/outputs selectable Number of inputs/outputs selectable Type	Short circuit protected Transient protection 18 30 V , DC 0 15 % , From UB 0 435 mA , The specified values refer to the entire package consisting of transmitter and receiver.
Performance data Supply voltage UB Residual ripple Open-circuit current Inputs/outputs selectable Number of inputs/outputs selectable Type Voltage type, outputs	Short circuit protected Transient protection 18 30 V , DC 0 15 % , From UB 0 435 mA , The specified values refer to the entire package consisting of transmitter and receiver. 2 Piece(s) Inputs/outputs selectable DC
Performance data Supply voltage UB Residual ripple Open-circuit current Inputs/outputs selectable Number of inputs/outputs selectable Type	Short circuit protected Transient protection 18 30 V , DC 0 15 % , From U _B 0 435 mA , The specified values refer to the entire package con- sisting of transmitter and receiver. 2 Piece(s) Inputs/outputs selectable
Performance data Supply voltage UB Residual ripple Open-circuit current Inputs/outputs selectable Number of inputs/outputs selectable Type Voltage type, outputs	Short circuit protected Transient protection 18 30 V , DC 0 15 % , From UB 0 435 mA , The specified values refer to the entire package consisting of transmitter and receiver. 2 Piece(s) Inputs/outputs selectable DC
Performance data Supply voltage UB Residual ripple Open-circuit current Inputs/outputs selectable Number of inputs/outputs selectable Type Voltage type, outputs Switching voltage, outputs	Short circuit protected Transient protection 18 30 V , DC 0 15 % , From UB 0 435 mA , The specified values refer to the entire package con- sisting of transmitter and receiver. 2 Piece(s) 2 Piece(s) Inputs/outputs selectable DC Typ. U _B / 0 V high: ≥6V
Performance data Supply voltage UB Residual ripple Open-circuit current Inputs/outputs selectable Number of inputs/outputs selectable Type Voltage type, outputs Switching voltage, outputs Switching voltage, inputs Input/output 1	Short circuit protected Transient protection 18 30 V , DC 0 15 % , From UB 0 435 mA , The specified values refer to the entire package con- sisting of transmitter and receiver. 2 Piece(s) 2 Piece(s) Inputs/outputs selectable DC Typ. U _B / 0 V high: ≥6V
Performance data Supply voltage UB Residual ripple Open-circuit current Inputs/outputs selectable Number of inputs/outputs selectable Type Voltage type, outputs Switching voltage, outputs Switching voltage, inputs Input/output 1	Short circuit protected Transient protection 18 30 V , DC 0 15 % , From UB 0 435 mA , The specified values refer to the entire package con- sisting of transmitter and receiver. 2 Piece(s) Inputs/outputs selectable DC Typ. U _B / 0 V high: ≥6V Iow: ≤4V
Performance data Supply voltage UB Residual ripple Open-circuit current Inputs/outputs selectable Number of inputs/outputs selectable Type Voltage type, outputs Switching voltage, outputs Switching voltage, inputs Input/output 1 Timing Cycle time	Short circuit protected Transient protection 18 30 V , DC 0 15 % , From UB 0 435 mA , The specified values refer to the entire package consisting of transmitter and receiver. 2 Piece(s) Inputs/outputs selectable DC Typ. UB / 0 V high: ≥6V Iow: ≤4V
Performance data Supply voltage UB Residual ripple Open-circuit current Inputs/outputs selectable Number of inputs/outputs selectable Type Voltage type, outputs Switching voltage, outputs Switching voltage, inputs Input/output 1	Short circuit protected Transient protection 18 30 V , DC 0 15 % , From UB 0 435 mA , The specified values refer to the entire package con- sisting of transmitter and receiver. 2 Piece(s) Inputs/outputs selectable DC Typ. U _B / 0 V high: ≥6V Iow: ≤4V
Performance data Supply voltage UB Residual ripple Open-circuit current Inputs/outputs selectable Number of inputs/outputs selectable Type Voltage type, outputs Switching voltage, outputs Switching voltage, inputs Input/output 1 Timing Cycle time	Short circuit protected Transient protection 18 30 V , DC 0 15 % , From UB 0 435 mA , The specified values refer to the entire package consisting of transmitter and receiver. 2 Piece(s) Inputs/outputs selectable DC Typ. UB / 0 V high: ≥6V Iow: ≤4V

Leuze electronic GmbH + Co. KG, In der Braike 1, 73277 Owen Phone: +49 7021 573-0, Fax: +49 7021 573-199

Part no.: 50123404 – CML730i-R10-2400.R/D3-M12 – Light curtain receiver

RS 485			
Function	Process		
Service interface			
Туре	IO-Link		
IO-Link			
Function	Configuration via software		
	Service		
Connection			
lumber of connections	2 Piece(s)		
Plug outlet	Rear side		
Connection 1			
Function	Configuration interface		
	Connection to transmitter		
	Signal IN Signal OUT		
	Voltage supply		
Type of connection	Connector		
Thread size	M12		
Туре	Male		
Material	Metal		
No. of pins	8 -pin		
Encoding	A-coded		
Connection 2			
Function	BUS IN		
	BUSOUT		
Type of connection	Connector		
Thread size	M12		
Туре	Female		
Material	Metal		
No. of pins	5 -pin		
Encoding	B-coded		
Mechanical data			
Design	Cubic		
Dimension (W x H x L)	29 mm x 35.4 mm x 2,423 mm		
lousing material	Metal , Aluminum		
ens cover material	Plastic		
let weight	2,500 g		
lousing color	Silver		
ype of fastening	Groove mounting Via optional mounting device		
Operation and display			
ype of display	LED		
ype of display	OLED display		
Jumber of LEDs	2 Piece(s)		
ype of configuration	Software Teach-in		

Environmental data

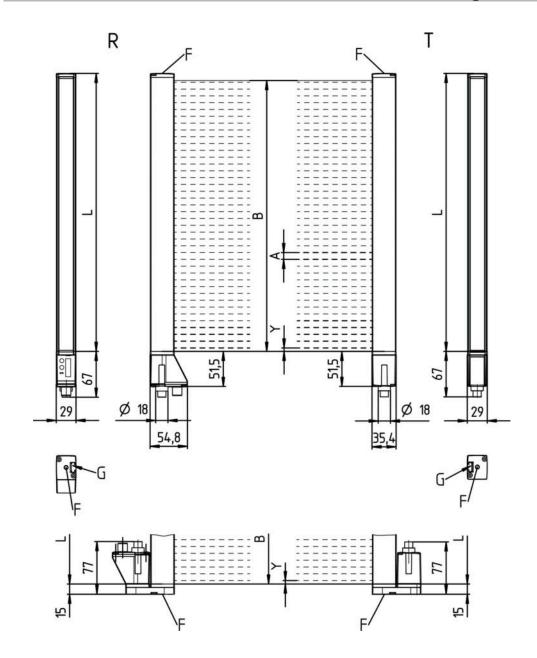
Part no.: 50123404 – CML730i-R10-2400.R/D3-M12 – Light curtain receiver

Ambient temperature, operation	-30 60 °C	
Ambient temperature, storage	-40 70 °C	
Certifications		
Degree of protection	IP 65	
Protection class	III	
Certifications	c CSA US	
Standards applied	IEC 60947-5-2	
Classification		
Classification		
Customs tariff number	90314990	
eCl@ss 8.0	27270910	
eCl@ss 9.0	27270910	
ETIM 5.0	EC002549	
ETIM 6.0	EC002549	

Dimensioned drawings

All dimensions in millimeters

Part no.: 50123404 – CML730i-R10-2400.R/D3-M12 – Light curtain receiver

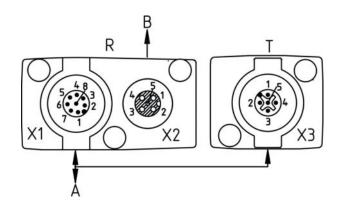


A Beam spacing 10 mm B Measurement field length 2400 mm

F M6 thread

- G Fastening groove L Profile length 2408 mm
- T Transmitter
- R Receiver
- Y 5 mm

Part no.: 50123404 – CML730i-R10-2400.R/D3-M12 – Light curtain receiver



A PWR / SW IN/OUT B BUS IN / OUT

Electrical connection

Connection 1		
Function	Configuration interface Connection to transmitter Signal IN Signal OUT Voltage supply	
Type of connection	Connector	
Thread size	M12	
Туре	Male	
Material	Metal	
No. of pins	8 -pin	
Encoding	A-coded	

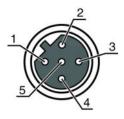
Pin	Pin assignment
1	V+
2	I/O 1
3	GND
4	IO-Link
5	I/O 2
6	RS 485 Tx+
7	RS 485 Tx+
8	FE/SHIELD



Connection 2		
Function	BUS IN BUS OUT	
Type of connection	Connector	
Thread size	M12	
Туре	Female	
Material	Metal	
No. of pins	5 -pin	
Encoding	B-coded	

Part no.: 50123404 – CML730i-R10-2400.R/D3-M12 – Light curtain receiver

Pin	Pin assignment
1	V+
2	Tx-
3	PB GND
4	Tx+
5	FE/SHIELD



Operation and display

LEDs

LED	Display	Meaning
1	Green, continuous light	Operational readiness
	Green, flashing	Teach / error
		Measurement frequency display
2	Yellow, continuous light	Light path free, with function reserve
	Yellow, flashing	No function reserve
	Off	Object detected

Suitable transmitters

Part no.	Designation	Article	Description
50118962	CML730i- T10-2400.R-M12	Light curtain transmitter	Operating range: 0.3 9.5 m Connection: Connector, M12, Rear side, 5 -pin

Part number code

Part designation: CML7XXi-YZZ-AAAA.BCCCDDD-EEEFFF

CML	Operating principle: Measuring light curtain			
7XXi	Series: 720i: 720i series 730i: 730i series			
Y	Device type: T: transmitter R: receiver			
ZZ	Beam spacing: 05: 5 mm 10: 10 mm 20: 20 mm 40: 40 mm			
AAAA	Measurement field length [mm], dependent on beam spacing			
В	Equipment: A: connector outlet, axial R: rear connector outlet			

Part no.: 50123404 – CML730i-R10-2400.R/D3-M12 – Light curtain receiver

CCC	Interface: L: IO-Link /CN: CANopen /PB: PROFIBUS /PN: PROFIBUS /PN: PROFINET /CV: Analog current and voltage output /D3: RS 485 Modbus
DDD	Special equipment: -PS: Power Setting
EEE	Electrical connection: M12: M12 connector
FFF	-EX: Explosion protection:

Note

A list with all available device types can be found on the Leuze electronic website at www.leuze.com.

Notes

Observe intended use!

- This product is not a safety sensor and is not intended as personnel protection.
- The product may only be put into operation by competent persons.
- Only use the product in accordance with its intended use.

For UL applications:

- For UL applications, use is only permitted in Class 2 circuits in accordance with the NEC (National Electric Code).
- These proximity switches shall be used with UL Listed Cable assemblies rated 30V, 0.5A min, in the field installation, or equivalent (categories: CYJV/CYJV7 or PVVA/PVVA7)

Accessories

Connection technology - Connection cables

Part no.	Designation	Article	Description
50132079	KD U-M12-5A- V1-050	Connection cable	Connection 1: Connector, M12, Axial, Female, A-coded, 5 -pin Connection 2: Open end Shielded: No Cable length: 5,000 mm Sheathing material: PVC

Part no.: 50123404 – CML730i-R10-2400.R/D3-M12 – Light curtain receiver

Connection technology - Y distribution cables

	Part no.	Designation	Article	Description
		K-Y1 M12A-5m- M12A-S-PUR	Interconnection cable	Connection 1: Connector, M12, Axial, Female, A-coded, 5 -pin Connection 2: Connector, M12, Axial, Male, A-coded, 5 -pin Connection 3: Connector, M12, Axial, Female, A-coded, 8 -pin Shielded: Yes Cable length fork 1: 5,000 mm Cable length fork 2: 150 mm Sheathing material: PUR
	50123265	K-YPB M12A-5m- M12A-S-PUR	Interconnection cable	Suitable for interface: PROFIBUS DP Connection 1: Connector, M12, Axial, Male, B-coded, 5 -pin Connection 2: Connector, M12, Axial, Female, B-coded, 5 -pin Connection 3: Connector, M12, Axial, Male, B-coded, 5 -pin Shielded: Yes Cable length fork 1: 5,000 mm Cable length fork 2: 250 mm Sheathing material: PUR

Mounting technology - Mounting brackets

	Part no.	Designation	Article	Description
4 4 4 4	50142900	BT 700M.5-2SET	Mounting device set	Contains: 2x mounting brackets, 1 teach template, 4 M6 x 10 screws Design of mounting device: Bracket mounting Fastening, at system: Through-hole mounting, T slotted hole Mounting bracket, at device: Screw type, Sliding block Type of mounting device: Rigid Material: Steel

Mounting technology - Swivel mounts

	Part no.	Designation	Article	Description
RR.	429046	BT-2R1	set	Contains: 2x BT-R swivel mount, 1 cylinder for mounting on the light curtain Fastening, at system: Through-hole mounting Mounting bracket, at device: Clampable Type of mounting device: Turning, 360° Material: Metal, Plastic

Services

Part no.	Designation	Article	Description
S981001	CS10-S-110	Start-up support	Details: Performed at location of customer's choosing, duration: max. 10 hours. Conditions: Devices and connection cables are already mounted, price not including travel costs and, if applicable, accommodation expenses. Restrictions: No mechanical (mounting) and electrical (wiring) work performed, no changes (attachments, wiring, programming) to third-party components in the nearby environment.
S981005	CS10-T-110	Product training	Details: Location and content to be agreed upon, duration: max. 10 hours. Conditions: Price not including travel costs and, if applicable, accommodation expenses. Restrictions: Travel costs and accommodation expenses charged separately and according to expenditure.

Note	
A list with all available accessories can be found on the Leuze electronic website in the Download tab of the article detailed name	l