



the sensor people





Figure can vary

Part no.: 50118770 CML730i-R05-2720.A/L-M12 Light curtain receiver







Contents

- Technical data
- Dimensioned drawings
- Electrical connection
- · Operation and display
- Suitable transmitters
- · Part number code
- Notes
- Accessories



Technical data

| Basic data | | | |
|-------------------------------------|---|--|--|
| Series | 730 | | |
| Operating principle | Throughbeam principle | | |
| Device type | Receiver | | |
| Contains | 2x BT-NC sliding block | | |
| Application | Detection of transparent objects Object measurement | | |
| Optical data | | | |
| Operating range | Guaranteed operating range | | |
| Operating range | 0.1 4.5 m | | |
| Operating range, transparent media | 0.1 1.75 m | | |
| Operating range limit | Typical operating range | | |
| Operating range limit | 0.1 6 m | | |
| Measurement field length | 2,720 mm | | |
| Number of beams | 544 Piece(s) | | |
| Beam spacing | 5 mm | | |
| | | | |
| Measurement data | | | |
| Minimum object diameter | 10 mm | | |
| | | | |
| Electrical data | | | |
| Protective circuit | Polarity reversal protection Short circuit protected Transient protection | | |
| Performance data | | | |
| Supply voltage U _B | 18 30 V , DC | | |
| Residual ripple | 0 15 % , From U _B | | |
| Open-circuit current | 0 435 mA , The specified values refer to the entire package consisting of transmitter and receiver. | | |
| Inputs/outputs selectable | | | |
| Output current, max. | 100 mA | | |
| Input resistance | 6,000 Ω | | |
| Number of inputs/outputs selectable | 4 Piece(s) | | |
| Туре | Inputs/outputs selectable | | |
| Voltage type, outputs | DC | | |
| Switching voltage, outputs | Typ. U _B / 0 V | | |
| Voltage type, inputs | DC | | |
| Switching voltage, inputs | high: ≥6V low: ≤4V | | |
| Input/output 1 | | | |
| Activation/disable delay | 0 1 ms | | |
| Timing | | | |
| Readiness delay | 450 ms | | |
| Cycle time | 5.59 ms | | |
| Response time per beam | 10 μs | | |

Interface



| IO-Link COM mode | | | |
|-----------------------|--|--|--|
| COM mode | | | |
| | COM2 | | |
| Specification | V1.0.1 V1.1 | | |
| Min. cycle time | COM2 = 2.3 ms | | |
| Service interface | | | |
| Туре | IO-Link | | |
| IO-Link | | | |
| Function | Configuration via software Service | | |
| Connection | | | |
| Number of connections | 2 Piece(s) | | |
| Plug outlet | Axial | | |
| Connection 1 | | | |
| Function | Configuration interface Signal IN Signal OUT Voltage supply | | |
| Type of connection | Connector | | |
| Thread size | M12 | | |
| Туре | Male | | |
| Material | Metal | | |
| No. of pins | 8 -pin | | |
| Encoding | A-coded | | |
| Connection 2 | | | |
| Function | Connection to transmitter | | |
| Type of connection | Connector | | |
| Thread size | M12 | | |
| Туре | Female | | |
| Material | Metal | | |
| No. of pins | 5 -pin | | |
| Encoding | A-coded | | |
| Mechanical data | | | |
| Design | Cubic | | |
| Dimension (W x H x L) | 29 mm x 35.4 mm x 2,795 mm | | |
| Housing material | Metal , Aluminum | | |
| Lens cover material | Plastic | | |
| Net weight | 2,750 g | | |
| Housing color | Silver | | |
| Type of fastening | Groove mounting Via optional mounting device | | |
| Operation and display | | | |
| Type of display LED | | | |
| | OLED display | | |
| Number of LEDs | 2 Piece(s) | | |
| Type of configuration | Software Teach-in | | |

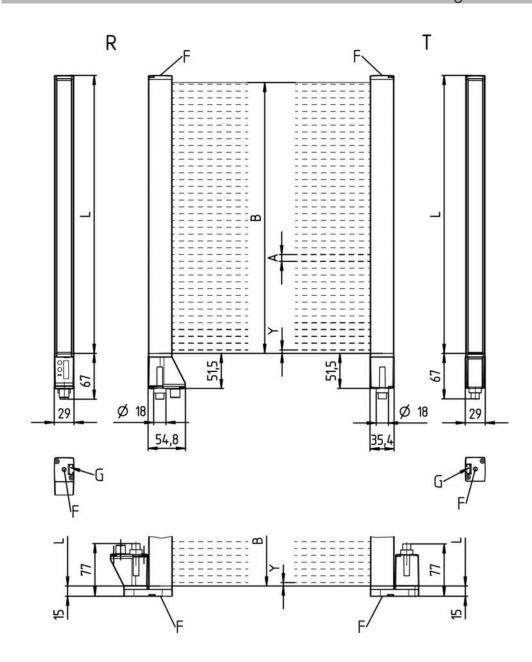


| Operational controls | Membrane keyboard | |
|--------------------------------|-------------------|--|
| | | |
| Environmental data | | |
| Ambient temperature, operation | -30 60 °C | |
| Ambient temperature, storage | -40 70 °C | |
| | | |
| Certifications | | |
| Degree of protection | IP 65 | |
| Protection class | III | |
| Certifications | c CSA US | |
| Standards applied | IEC 60947-5-2 | |
| | | |
| Classification | | |
| Customs tariff number | 90314990 | |
| eCl@ss 8.0 | 27270910 | |
| eCl@ss 9.0 | 27270910 | |
| ETIM 5.0 | EC002549 | |
| ETIM 6.0 | EC002549 | |

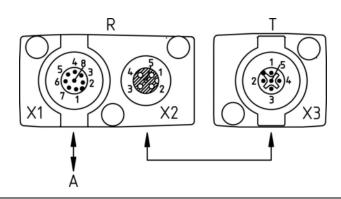
Dimensioned drawings

All dimensions in millimeters





- A Beam spacing 5 mm B Measurement field length 2720 mm
- F M6 thread
- G Fastening groove
- L Profile length 2728 mm
- T Transmitter
- R Receiver
- Y 2.5 mm



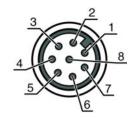


APWR / SW IN/OUT

Electrical connection

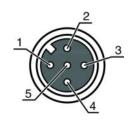
| Connection 1 | |
|--------------------|---|
| Function | Configuration interface Signal IN Signal OUT Voltage supply |
| Type of connection | Connector |
| Thread size | M12 |
| Туре | Male |
| Material | Metal |
| No. of pins | 8 -pin |
| Encoding | A-coded |

| Pin | Pin assignment |
|-----|----------------|
| 1 | V+ |
| 2 | 101 |
| 3 | GND |
| 4 | IO-Link |
| 5 | 102 |
| 6 | 103 |
| 7 | 104 |
| 8 | GND |



| Connection 2 | |
|--------------------|---------------------------|
| Function | Connection to transmitter |
| Type of connection | Connector |
| Thread size | M12 |
| Туре | Female |
| Material | Metal |
| No. of pins | 5 -pin |
| Encoding | A-coded |

| Pin | Pin assignment |
|-----|----------------|
| 1 | FE/SHIELD |
| 2 | V+ |
| 3 | GND |
| 4 | RS 485 Tx+ |
| 5 | RS 485 Tx- |





Operation and display

LEDs

| LED | Display | Meaning |
|-----|--------------------------|--|
| 1 | Green, continuous light | Operational readiness |
| | Green, flashing | Teach / error |
| | | Measurement frequency display |
| 2 | Yellow, continuous light | Light path free, with function reserve |
| | Yellow, flashing | No function reserve |
| | Off | Object detected |

Suitable transmitters

| Part no. | Designation | Article | Description |
|----------|----------------------------|------------------------------|---|
| 50118609 | CML730i- T05-2720.A-M12 | Light curtain transmitter | Operating range: 0.1 4 m Connection: Connector, M12, Axial, 5 -pin |

Part number code

Part designation: CML7XXi-YZZ-AAAA.BCCCDDD-EEEFFF

| CML | Operating principle: Measuring light curtain | | |
|------|--|--|--|
| 7XXi | Series: 720i: 720i series 730i: 730i series | | |
| Υ | Device type: T: transmitter R: receiver | | |
| ZZ | Beam spacing: 05: 5 mm 10: 10 mm 20: 20 mm 40: 40 mm | | |
| AAAA | Measurement field length [mm], dependent on beam spacing | | |
| В | Equipment: A: connector outlet, axial R: rear connector outlet | | |
| ccc | Interface: L: IO-Link /CN: CANopen /PB: PROFIBUS /PN: PROFINET /CV: Analog current and voltage output /D3: RS 485 Modbus | | |
| DDD | Special equipment: -PS: Power Setting | | |
| EEE | Electrical connection: M12: M12 connector | | |
| FFF | -EX: Explosion protection: | | |

A list with all available device types can be found on the Leuze electronic website at www.leuze.com.



Notes

Observe intended use!

- · This product is not a safety sensor and is not intended as personnel protection.
- The product may only be put into operation by competent persons.
- · Only use the product in accordance with its intended use.

For UL applications:

- · For UL applications, use is only permitted in Class 2 circuits in accordance with the NEC (National Electric Code).
- These proximity switches shall be used with UL Listed Cable assemblies rated 30V, 0.5A min, in the field installation, or equivalent (categories: CYJV/CYJV7 or PVVA/PVVA7)

Accessories

Connection technology - Connection cables

| Part no. | Designation | Article | Description |
|----------|------------------------|------------------|--|
| 50135128 | KD S-M12-8A- P1-050 | Connection cable | Connection 1: Connector, M12, Axial, Female, A-coded, 8 -pin Connection 2: Open end Shielded: Yes Cable length: 5,000 mm Sheathing material: PUR |

Connection technology - Interconnection cables

| | Part no. | Designation | Article | Description |
|---|----------|-------------|---------|---|
| (a) (b) (c) (c) (c) (c) (c) (c) (c) (c) (c) (c | | | cable | Suitable for interface: IO-Link, DeviceNet, CANopen Connection 1: Connector, M12, Axial, Female, A-coded, 5 -pin Connection 2: Connector, M12, Axial, Male, A-coded, 5 -pin Shielded: Yes Cable length: 5,000 mm Sheathing material: PUR |

Mounting technology - Mounting brackets

| Part no. | Designation | Article | Description |
|--------------|----------------|---------------------|--|
| 50142900 | BT 700M.5-2SET | Mounting device set | Contains: 2x mounting brackets, 1 teach template, 4 M6 x 10 screws Design of mounting device: Bracket mounting Fastening, at system: Through-hole mounting, T slotted hole Mounting bracket, at device: Screw type, Sliding block Type of mounting device: Rigid Material: Steel |

Leuze electronic GmbH + Co. KG, In der Braike 1, 73277 Owen Phone: +49 7021 573-0, Fax: +49 7021 573-199



Mounting technology - Swivel mounts

| | Part no. | Designation | Article | Description |
|-----|----------|-------------|----------------------|---|
| EE. | 429046 | BT-2R1 | Mounting bracket set | Contains: 2x BT-R swivel mount, 1 cylinder for mounting on the light curtain Fastening, at system: Through-hole mounting Mounting bracket, at device: Clampable Type of mounting device: Turning, 360° Material: Metal, Plastic |

| | Part no. | Designation | Article | Description |
|-----|----------|---------------------------------|---------|--|
| 166 | 50121098 | SET MD12-US2-IL1.1 + Zub. | | Interface: USB Connections: 2 Piece(s) Degree of protection: IP 20 |

Services

| Part no. | Designation | Article | Description |
|----------|-------------|------------------|---|
| S981001 | CS10-S-110 | Start-up support | Details: Performed at location of customer's choosing, duration: max. 10 hours. Conditions: Devices and connection cables are already mounted, price not including travel costs and, if applicable, accommodation expenses. Restrictions: No mechanical (mounting) and electrical (wiring) work performed, no changes (attachments, wiring, programming) to third-party components in the nearby environment. |
| S981005 | CS10-T-110 | Product training | Details: Location and content to be agreed upon, duration: max. 10 hours. Conditions: Price not including travel costs and, if applicable, accommodation expenses. Restrictions: Travel costs and accommodation expenses charged separately and according to expenditure. |

Note

A list with all available accessories can be found on the Leuze electronic website in the Download tab of the article detailed page.