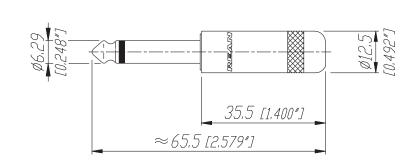



Technical Information hide	
Product	
Title	NYS201
Connection Type	Plug
Gender	male
Electrical	
Dielectric strength	0.5 kVdc
Insulation resistance	≥ 1 GΩ
Contact resistance	depends on mating connector
Rated current	depends on mating connector
Mechanical	
Cable O.D.	≤ 6 mm
Lifetime	1000 mating cycles
Wiresize	24 AWG
Material	
Contact plating	2 μm Ni
Contacts	Brass (CuZn39Pb3)
Insert	Polyamide (PA 6.6 30 % GR)
Shell	Zinc diecast (ZnAl4Cu1)
Shell plating	Nickel
Insulation	Thermoplastic
Strain relief	Crimp type SnCe plated
Environmental	
Solderability	Complies with IEC 68-2-20
Temperature range	-20 °C to +70 °C



					Werkstoff	Massstab:		Datum	Name
				*)Lieferant darf ohne Ruecksprache nicht		1:1	Gezeichnet	29.01.01	Battlogg
				geaendert werden		1'1	Geprueft		
				Zeichnung urheberrechtlich geschuetzt (DIN 34) (C)			Gesehen		
				Benennung: 1/4" PK	none Plugs		Ersetzt durc	:h:	Blatt
				NYS	201		Ersatz fuer:		von Blatt
							Zeichn, Nr.	102 ST	22 11
Ind.	Aenderung	Datum	Name).	10L 31	LL 14







Conten	t		Page
TINY xlr C	Table Connecto	ors	4
TINY xlr C	hassis Connec	tors and Ada	pters 6
1/4'' Vert	ical Jacks		8
1/4'' Phoi	ne Jacks		10
1/4'' Phoi	ne Plugs		12
3.5 mm P	hone Plugs, Ca	able Jacks and	d Adapter 14
Phono "R	CA"		16
DIN Conn	ectors		18
Patch Box	& Stage Boxe	s	20
Dual Bana	ana Plugs		22
Оссания точеского ф.		Consultry recoor	Ф ® Ф
1	2	3	4


REAN

With the brand REAN, the world's leading supplier of professional audio and video connectors – Neutrik AG – offers another interesting product range.

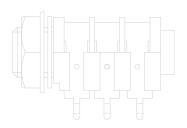
Excellent cost-performance ratio, attractive design and reliable functionality are the strengths of REAN.

Based on long-time know-how audio and video connectors for professional applications are developed and produced on up to date production facilities. An efficient logistics system and a global sales network make a high availability and short delivery times possible. The REAN product range is an alternative solution for cost sensitive applications.

REAN a brand of Neutrik AG













TINY xlr Cable Connectors







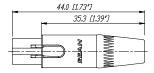


• 3, 4 and 5 pole versions available

- Easy to assemble
- Robust metal housing with best flex relief
- Shielded system high noise immunity and EMI protection
- Intuitive and rugged locking mechanism provides secure locking system
- Millionfold proven chuck type strain relief up to 4.00 mm cable diameter

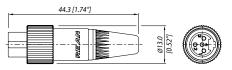
- Keyed insert and strain relief to avoid mispositioning/ rotation of insert respectively cable
- RT*FC-B-W: optional sealing boot (patent pending) for water/sweat protection if mated with RT*MP
- RT*FCT-B: screw locking design for outstanding ruggedness – fits with common rear mountable connectors
- BRT-L: Accessory kit for cables from 4.00 5.00 mm

RT3FC-B

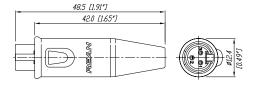




RT3FCT-B



RT3FC-B-W



Female Pin-Layouts (front view)







RT3MC-B



Male Pin-Layouts (front view)

3 pole





TINY xIr

Ordering Information

Type No.		Description
Cable connec	ctors	
Female	Male	
RT3FC-B	RT3MC-B	3 pole TINY cable connector, black metal shell, gold plated contacts
RT4FC-B	RT4MC-B	4 pole TINY cable connector, black metal shell, gold plated contacts
RT5FC-B	RT5MC-B	5 pole TINY cable connector, black metal shell, gold plated contacts
RT*FC-B-D	RT*MC-B-D	TINY cable connector, black metal shell, gold plated contacts; bulk packed, to be ordered in multiples of 100 pcs.

Cable connectors female	e water resistant
RT3FC-B-W	3 pole TINY female cable connector, black metal shell, water resistant boot, gold plated contacts
RT4FC-B-W	4 pole TINY female cable connector, black metal shell, water resistant boot, gold plated contacts
RT5FC-B-W	5 pole TINY female cable connector, black metal shell, water resistant boot, gold plated contacts
RT*FC-B-W-D	TINY female cable connector, black metal shell, water resistant boot, gold plated contacts; bulk packed,
	to be ordered in multiples of 100 pcs.

Cable connectors female screw locking		
RT3FCT-B	3 pole TINY female cable connector with screw locking, black metal shell & nut, gold plated contacts	
RT4FCT-B	4 pole TINY female cable connector with screw locking, black metal shell & nut, gold plated contacts	
RT5FCT-B	5 pole TINY female cable connector with screw locking, black metal shell & nut, gold plated contacts	
RT*FCT-B-D	TINY female cable connector with screw locking, black metal shell & nut, gold plated contacts; bulk packed,	
	to be ordered in multiples of 100 pcs.	

Accessories

BRT-L Bushing and chuck for cable diameters 4.0 - 5.0 mm

Specification	Cable connectors RT*FC-B*/RT*MC-B*	Screw locking RT*FCT-B*
Electrical		
Rated current per contact	< 5 A	< 5 A
Contact resistance	$<$ 5 m Ω	$<$ 5 m Ω
Insulation resistance	> 1 GΩ	> 1 GΩ
Dielectric strength	> 500 V rms	> 500 V rms

Mechanical		
Lifetime	> 1'000 mating cycles	> 1'000 mating cycles
Cable O.D. range	2.0 - 4.0 mm	2.0 - 4.0 mm
Wiring	solder contacts	solder contacts
Max. wire size	0.22 mm ² / 24 AWG	0.22 mm ² / 24 AWG

Material		
Bushing	ABS	ABS
Contacts	female CuSn6 / male CuZn39Pb3	CuSn6
Contact plating	Au plated	Au plated
Insert	PA 6 30% GR	PA 6 30% GR
Shell (housing)	ZnAl4Cu1	ZnAl4Cu1
Shell plating	black	black
Strain relief	PVC	PVC
Protection boot	EPDM	=
Locking nut	-	Al, black anodized

Environment		
Operating temperature	-30°C to +85°C	-30°C to +85°C
Solderability	complies with IEC68-2-20	complies with IEC68-2-20









TINY xlr Chassis Connectors

TINY xlr Adapters









RT3MP

RT4MPR

RA3FT-B

RA3MT-B

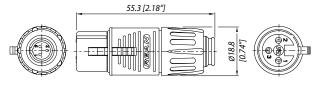
- Front and rear mountable receptacles in 3, 4 and 5 pole design
- Watertight chassis connector, even in unmated condition
- RT*MP provides water resistant connection if mated with RT*FC-B-W
- Easy and fast solution to interconnect mini XLRs
- Rugged metal housing
- Mini XLR 3 pin to XLR-Male or XLR-Female

RT3MP





RA3FT-B



Panel Cutout



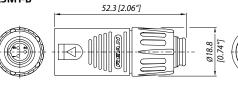
Male Pin-Layouts (front view)

3 pole





RA3MT-B



TINY xIr

Type No.	Description	Description			
Chassis connec	itors				
RT3MP	3 pole TINY male chassis conne	3 pole TINY male chassis connector, nickel metal housing, gold plated contacts, max. panel thickness: 6 mm			
RT4MP	4 pole TINY male chassis conne	4 pole TINY male chassis connector, nickel metal housing, gold plated contacts, max. panel thickness: 6 mm			
RT5MP	5 pole TINY male chassis conne	ector, nickel metal housing, gold plated conta	acts, max. panel thickness: 6 mm		
RT*MP-D		TINY male chassis connector, nickel metal housing, gold plated contacts, max. panel thickness: 6 mm; bulk packed, to be ordered in multiples of 100 pcs.			
Chassis connec	tors rearmountable				
RT3MPR	3 pole TINY rearmountable, ma	le chassis connector, nickel metal housing, gol	ld plated contacts, max. panel thickness: 3 mi		
RT4MPR	4 pole TINY rearmountable, ma	le chassis connector, nickel metal housing, gol	ld plated contacts, max. panel thickness: 3 mi		
RT5MPR	5 pole TINY rearmountable, ma	le chassis connector, nickel metal housing, gol	ld plated contacts, max. panel thickness: 3 mi		
RT*MPR-D	TINY rearmountable male chas	sis connector, nickel metal housing, gold plat	ed contacts, max. panel thickness: 3 mm;		
	bulk packed, to be ordered in	multiples of 100 pcs.			
Adapters					
RA3FT-B	3 pole adapter TINY male to fe	male XLR, black metall shell, gold plated con	tacts		
RA3MT-B	3 pole adapter TINY male to m	ale XLR, black metall shell, gold plated conta	cts		
Specificat	ion	Chassis connectors RT*MP*	Adapters RA*T-B		
Electrical					
Rated current pe	r contact	< 5 A	-		
Contact resistand	ce	< 5 mΩ	≤ 5 mΩ		
Insulation resista	nce	> 1 GΩ	> 1 GΩ		
Dielectric strengt	th	> 500 V rms	500 V rms		
Mechanical					
Lifetime		> 1'000 mating cycles	> 1'000 mating cycles		
Wiring		solder contacts			
Max. wire size		0.22 mm² / 24 AWG	-		
Material					
Contacts		CuZn39Pb3	female CuSn6 / male CuZn39Pb3		
Contact plating		Au plated	Au plated		
nsert		PA 6 30% GR	PA 6 30% GR		
Shell (housing)		ZnAl4Cu1	ZnAl4Cu1		
Shell plating		nickel	black		
Environment					
Operating tempe	erature	-30°C to +85°C	-20°C to +65°C		
بيفئل المسمامات		annualisa with IECCO 2 20			

complies with IEC68-2-20

Solderability

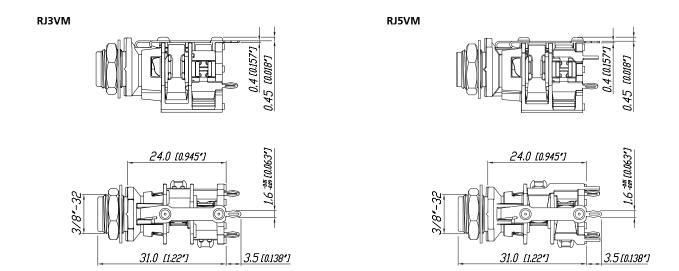




1 / 4 " Vertical Jacks



- Vertical PCB-mount Fit's widely used PCB layout of existing vertical jacks
- Space saving 1/4" jack enables highest packing density
- Circumferential contact arrangement provides reliable switching function
- Integrated body stop for the inserted 1/4" plug ensures best conductivity independent from mating tip shape
- Spring loaded ground contact maintains superior contact integrity



Ordering Information

Type No.	Description	
1/4" Vertical Jack (bu	ulk packed, to be ordered in multiples of 100 pcs.)	
RJ3VM	1/4" TRS Jack, vertical PCB, plastic housing, metal washer and nut, no normalling contacts	
RJ5VM	1/4" TRS Jack, vertical PCB, plastic housing, metal washer and nut, with tip and ring normalling contacts	

Specification

Electrical	
Rated current per contact	3 A
Contact resistance	< 10 mΩ
Insulation resistance	≥ 1 GΩ
Dielectric strength	500 V dc

Mechanical	
Lifetime	> 1'000 mating cycles
Insertion / withdrawal force	≤ 20 N / ≥ 10 N

Material	
Contacts	CuSn6
Contact plating	Ag
Shell (housing)	PA6 30% GR
Thread nose	ZnAl4Cu1

Environment	
Operating temperature	-20°C to +70°C
Solderability	complies with IEC68-2-20







1/4" Phone Jacks



NYS 216 Horizontal Jack



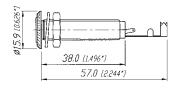
Long Bushing



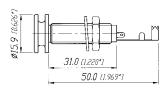
NYS 230 Open Jack

- Robust and reliable jacks in metal or plastic housing
- Horizontal and vertical PCB-mount
- Extra long-threaded bushing for thick panel and guitar bodies
- Plastic nut or chrome ferrule nut
- Kinked solder pins secure jack to PCB

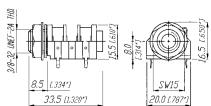
NYS 220



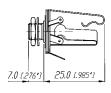
NYS 221



NYS 2162

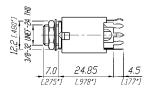


NYS 230





NYS 232



Type No.	Mono 2 pole	Stereo 3 pole	Description	Distance to PCE
 1/4" long bu	shing jacks			
NYS 2202	•		Jack for thick panels, long-threaded bushing with washer and nut, full metal	-
NYS 2203		•	Jack for thick panels, long-threaded bushing with washer and nut, full metal	_
NYS 221		•	Jack with special design head for guitar strap, for thick panels,	-
			long-threaded bushing with washer and nut, full metal	
1/4" horizon	tal jacks (all c	ontacts switche	od)	
NYS 212		•	Plastic housing with washer and nut, solder tap version	-
NYS 2122	•		Plastic housing with washer and nut, solder tap version	_
NYS 215		•	With chrome ferrule nut	8.2 mm
NYS 2152	•		With chrome ferrule nut	8.2 mm
NYS 2152G	•		With chrome ferrule nut and gold contacts	8.2 mm
NYS 2152G-DI-U	•		Solder tap version with chrome ferrule nut, gold contacts, bulk packaging	_
NYS 216		•	Plastic housing with washer and nut	8.2 mm
NYS 2162	•		Plastic housing with washer and nut	8.2 mm
NYS 216G		•	With gold contact	8.2 mm
NYS 218		•	With extra long contacts	15.0 mm
NYS 2182	•		With extra long contacts	15.0 mm
NYS 219		•	With long contacts	12.5 mm
NYS 2192	•		With long contacts	12.5 mm
1/4" open ja	cks			
NYS 229	•		2 contacts, with washer and nut, panel thickness 3.5 mm	-
NYS 229L	•		2 contacts, with longer threaded nose, washer and nut,	
			panel thickness 6.5 mm, with 0.205" faston tabs	
NYS 230		•	3 contacts, with washer and nut, panel thickness 3.5 mm	=
1/4" vertical	jacks			
NYS 232		•	Plastic housing, metal washer and nut, with tip and ring normalling contacts	24.85 mm
Specifica	ation		Phone jacks	
Electrical				
Rated current			depends on mating con	nector
Contact resista	ance		depends on mating con	nector
Insulation resis	stance		≥ 1 GΩ	
Dielectric strer	ngth		500 V dc	
Mechanical				
Lifetime			> 1`000 mating cycl	es
Insertion/with	drawal force		≤ 20 N / ≥ 10 N	
Solderability			complies with IEC68-2-20	
Operating tem	perature		-20°C to +70°C	
Material				
Housing/hand	le		Brass Ni / Thermopla:	stic









1/4"Phone Plugs

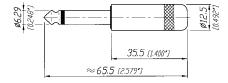




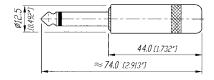
- Commercial 1/4" plugs and adapters
- All connectors according to EIA RS-453 / IEC 60603-11
- Short and long metal handles
- Plastic handle with flexible strain relief
- Heavy duty cable clamp for best strain relief

- Available with nickel, gold and black plating
- Large cable outlet and solder tabs
- Right angle version
- "Silent switch" on plug finger helps eliminate
 "pop" during insertion and withdrawal

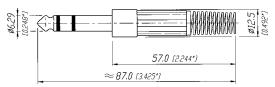
NYS 201



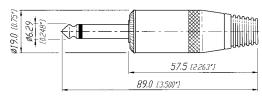
NYS 224



NYS 204



NYS 225



Part number coding: B black handle G.... gold plated contacts AG all gold, gold plated contacts and shell

BG ... black handle, gold plated contacts S ... silent switch GT ... gold plated tip contact

P I u g s

Orderin	g Informat	ion			
Type No.	Mono 2 pole	Stereo 3 pole	Description		Cable O.D.
1/4" plugs :	short handle				
NYS 201	•		Short turned metal handle		6 mm
NYS 202		•	Short turned metal handle		6 mm
1/4" pluas	plastic handle	_			_
NYS 203	•		Plastic handle with flexible strain relief		6 mm
NYS 204		•	Plastic handle with flexible strain relief		6 mm
1/4" plugs	right angle				
NYS 207	•		Metal housing, plastic bushing		6 mm
NYS 207-2	•		Metal housing, red cover & plastic bushin	ıg	6 mm
NYS 208		•	Metal housing, plastic bushing		6 mm
1/4" plugs	long handle				
NYS 224	•		Long polished diecast handle, no rivet		6 mm
NYS 224AG	•		With gold plated handle and contacts		6 mm
NYS 224BG	•		With black metal handle, gold plated con	tacts	6 mm
NYS 224G	•		With gold plated contacts		6 mm
NYS 224GT	•		With gold plated tip contact		6 mm
NYS 224L	•		With large cable outlet		8 mm
NYS 224S	•		With tip switched to ground if not inserte	ed (silent)	6 mm
NYS 224C-*	•		Diecast handle with coloured coding ring		6 mm
NYS 228		•	Stereo version of NYS 224		6 mm
NYS 228BG		•	With black metal handle, gold plated con	itacts	6 mm
NYS 228G		•	With gold plated contacts		6 mm
NYS 228GT		•	With gold plated tip contact		
*) 0 - black, 2 -	- red, 4 - yellow, 5 -	green, 6 - blue			
1/4" plugs	with large shell	for speaker ca	bles		
NYS 225	•		Large metal handle, rubber bushing		8 mm
NYS 225B	•		With black metal handle		8 mm
NYS 225L	•		With large cable outlet		9 mm
NYS 225S	•		With tip switched to ground if not inserte	ed (silent)	8 mm
Specific	ation			Phone plugs	
Electrical					
Rated current	t and contact resis	stance		depends on mating conr	ector
Insulation resistance			≥ 1 GΩ		
Dielectric strength		500 V dc			
Mechanical					
Lifetime				1`000 mating cycle:	5
Solderability					
Operating ter	mperature			-20°C to +70°C	
Material					
Housing/han	dle		Zinc Diecast, Ni / Au / black plated	• (NYS 203 / 204 AB	S)
Insulation				Thermoplastic	
				·	4
Contacts				Brass, Ni / Au plate	


Plugs











3.5 mm Phone Plugs

Cable Jacks & Adapters

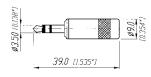




- Commercial 3.5 mm plugs
- All connectors according to EIA RS-453 / IEC 60603-11
- Heavy duty cable clamp for best strain relief
- Available with nickel and black plating
- Large cable outlet available

- Robust and reliable jacks (1/4" and 3.5 mm) in metal housing
- Heavy duty cable clamp
- Available with nickel and black plating
- 1/4" adapters to interconnect mono & stereo lines

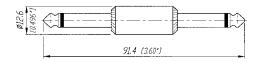
NYS 231



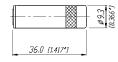
NYS 2202P



NYS 237



NYS 240



Ordering Info	ormation		
Type No. Mono	2 pole Stereo 3 pole	Description	Cable O.D.
/4" plug & jack ad	lapters		
IYS 237	•	Mono plug adapter to mate standard 1/4" jacks, full	metal –
IYS 239	•	Stereo plug adapter to mate standard 1/4" jacks, full	metal –
IYS 236	•	Mono jack adapter to mate standard 1/4" plugs, full	
IYS 238	•	Stereo jack adapter to mate standard 1/4" plugs, full	
3.5 mm plugs			
	•	Metal handle with crimp strain relief	4 mm
YS 226B	•	With black metal handle	4 mm
YS 226BG	•	With black metal handle, gold plated contacts	4 mm
YS 226G	•	With gold plated contacts	4 mm
	•	With large cable outlet	6 mm
YS 227	•	3.5 mm plug to 1/4" stereo jack adapter, all metal	_
YS 231	•	Metal handle with crimp strain relief	4 mm
YS 231B	•	With black metal handle	4 mm
YS 231BG	•	With black metal handle, gold plated contacts	4 mm
YS 231G	•	With gold plated contacts	4 mm
YS 231L	•	With large cable outlet	6 mm
IYS 231LBG	•	With large cable outlet, black metal handle, gold pla	
IYS 231LL	•	With x-large cable outlet	
IYS 231BG-LL	•	With x-large cable outlet, black metal handle, gold p	8 mm lated contacts 8 mm
113 23 IDG-EE	•	with x-large cable outlet, black metal handle, gold p	lated contacts o mini
Cable jacks			
IYS 2202P	•	1/4" mono cable jack with metal handle	6 mm
IYS 2203P	•	1/4" stereo cable jack with metal handle	6 mm
IYS 240	•	3.5 mm stereo cable jack with metal handle	4 mm
NYS 240BG	•	With black metal handle, gold plated contacts	4 mm
IYS 240L	•	With large cable outlet	6 mm
Specification		Cable Jacks &	Adapters
		3.5 mm plugs	
lectrical			
ated current		depends on mating connector	depends on mating connector
ontact resistance		depends on mating connector	depends on mating connector
sulation resistance		≥ 1 GΩ	≥ 1 GΩ
ielectric strength		500 V dc	500 V dc
Mechanical (1997)			
ifetime		1`000 mating cycles	1`000 mating cycles
olderability		complies with IEC68-2-20	complies with IEC68-2-20
nsertion/withdrawal f	orce	≤ 20 N / ≥ 10 N	complies with IEC68-2-20
perating temperature	е	-25°C to +70°C	-25°C to +70°C
Material			
lousing/handle - Zin	nc Diecast Ni/Au/black pl	ated 3.5 mm plugs	•
_	ass, Ni/black plated	cable jacks	_
nsulation	, , ,	Thermoplastic	Thermoplastic
Contacts		Brass, Ni / Au plated	Brass, Ni / Au plated
train relief		Crimp type SnCe plated	
	5 11		
Part number coding:	B black handle BG black handle, gol		AG all gold, gold plated contacts and she GT gold plated tip contact



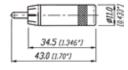


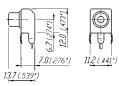
Phono ("RCA/Cinch")

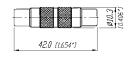


- Heavy duty phono plugs
- All metal
- Cable O.D. up to 7.2 mm
- Cable clamp or chuck type strain relief (NYS373*)
- Phono receptacle for PCB-mounting
- Phono to phono female adapter

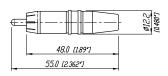
NYS 352 NYS 354 NYS 355







NYS 373-*



Ordering Information

Type No.	Description	Cable O.D.
Phono ("RCA/Cin	och")	
NYS 352	Phono plug	7.2 mm
NYS 352AG	Phono plug, all gold plated	7.2 mm
NYS 352B	Phono plug with black metal handle	7.2 mm
NYS 352BG	Phono plug with gold plated contacts and black metal handle	7.2 mm
NYS 352G	Phono plug with gold plated contacts	7.2 mm
NYS 354	Phono receptacle, PCB-mount, max. panel thickness 1.2 mm	-
NYS 355	Phono to phono female adapter	-
NYS 367-*	Phono chassis mount socket, gold plated contacts, color coding	_
NYS 372P	Phono jack with nickel plated contacts and handle	7.2 mm
NYS 372P-BG	Phono jack with gold plated contacts and black plated handle	7.2 mm
NYS 373-*	Phono plug with gold plated contacts, black chromium shell, chuck type strain relief	3.5 – 6.1 mm
	*) O black 2 and 4 wellow 5 many C blue 0 white	

^{*)} 0 - black, 2 - red, 4 - yellow, 5 - green, 6 - blue, 9 - white

Specification

Electrical	
Rated current	depends on mating connector
Contact resistance	depends on mating connector
Insulation resistance	≥ 1 GΩ
Dielectric strength	500 V dc

Mechanical	
Lifetime	> 1`000 mating cycles
Solderability	complies with IEC68-2-20
Operating temperature	-25°C to +70°C

Material			
Housing/handle			Zinc diecast or Brass Ni / Au / black plated
Insulation			Thermoplastic
Contacts			Brass, Ni / Au plated
Strain relief	- Crimp type SnCe plated		•
	- Chuck	tye (POM)	NYS 373
Part number coding:	B black handle BG black handle, gold plated contacts	G gold plated contact S silent switch	s AG all gold, gold plated contacts and shell GT gold plated tip contact





DIN Connectors

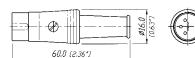




NYS 324

- Male cable connectors with rugged diecast shell
- Flexible bushing
- Gold or silver plated non-tarnishing contacts
- Heavy duty cable clamp
- Female receptacle, stamped housing
- Complete shielding with ground contact
- Nickel-plated shell

NYS 321



NYS 324





DIN Connectors

Type No.	Description	Cable O.D.
DIN male cable co	onnectors	
NYS 321	3 pole, with silver plated contacts	5.0 mm
NYS 321G	3 pole with gold plated contacts	5.0 mm
NYS 322	5 pole, with silver plated contacts	5.0 mm
NYS 322G	5 pole with gold plated contacts	5.0 mm
NYS 322AG	5 pole with gold plated shell and contacts	5.0 mm
NYS 323	7 pole, with silver plated contacts	5.0 mm
NYS 323G	7 pole, with gold plated contacts	5.0 mm
DIN female chass	is connectors	
NYS 324	3 pole, with silver plated contacts	
NYS 325	5 pole, with silver plated contacts	_
NYS 326	7 pole, with silver plated contacts	_
	, p. 1.4, 1.11. p. 1.	
Specificatio	n	DIN connectors
Electrical		
Rated current		depends on mating connector
Contact resistance		depends on mating connector
Insulation resistance	2	≥ 1 GΩ
Dielectric strength		500 V dc
Mechanical		
Lifetime		> 1`000 mating cycles
Cable O.D.		5 mm
Solderability		complies with IEC68-2-20
Operating temperat	ure	-25°C to +70°C
Material		
Housing/handle	- Zinc diecast Ni/Au plated	
Troading/Handle	- Steel, Ni plated	NYS 324 / 325 / 326
Insulation	Steel, M plated	Thermoplastic
Contacts		Brass, Ni / Au plated
Contacts		brass, Nr. / Au plateu

B black handle G.... gold plated contacts BG ... black handle, gold plated contacts S silent switch

Part number coding:

 $\begin{array}{lll} \mathsf{AG} \;\; \;\; \mathsf{all} \;\; \mathsf{gold}, \; \mathsf{gold} \;\; \mathsf{plated} \;\; \mathsf{contacts} \;\; \mathsf{and} \;\; \mathsf{shell} \\ \mathsf{GT} \;\;\; \;\; \mathsf{gold} \;\; \mathsf{plated} \;\; \mathsf{tip} \;\; \mathsf{contact} \end{array}$







Patch Box





NYS-SSR-8

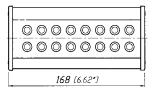


NSB2B-12/4 NSB1C-8/0

- "The Easy Way to Link your Audio System"
- 1/4" Patch box with 8 send/return moduls (split print)
- Metal housing reliable and robust
- Easy to assemble, simple to use

- Modular system for individual size and configuration
- Designed to be in an individual combination of connectors for "IN" and "OUT" and length
- Easy to assemble
- 3 pole XLR IDC receptacles eliminate stripping and tinning of wires
- Luminescent, self-adhesive labels for connector identification
- Extremely price competitive

NYS SSR-8





Type A

Type A	L
NSB1A	132 (5.2')
NSB2A	252 (9.93')
NSB3A	372 (14.65')
NSB4A	491 (19.33')

Type B

Type B	L
NSB1B	132 (5.2')
NSB2B	252 (9.93')
NSB3B	372 (14.65')

lype C	
€ 111111 }	

	Тур
	NSE
	NSE
87 (34")	NSE

Type C	L
NSB1C	132 (5.2')
NSB2C	252 (9.93')
NSB3C	372 (14.65')

Ordering Information

Patch box	
NYS-SSR-8	1/4" patch box with 8 send/return moduls (split print)

Stage boxes – ty	pe A
NSB1A-8/4	Length 1, 8 IN (female/send) and 4 OUT (male/return)
NSB2A-12/4	Length 2, 12 IN (female/send) and 4 OUT (male/return)
NSB2A-20/4	Length 2, 20 IN (female/send) and 4 OUT (male/return)
NSB3A-32/4	Length 3, 32 IN (female/send) and 4 OUT (male/return)
NSB4A-40/4	Lenght 4, 40 IN (female/send) and 4 OUT (male/return)
NSB4A-40/8	Lenght 4, 40 IN (female/send) and 8 OUT (male/return)

Stage boxes – typ	е В
NSB1B-8/0	Length 1, 8 IN (female/send)
NSB2B-12/4	Length 2, 12 IN (female/send) and 4 OUT (male/return)
NSB2B-16/0	Length 2, 16 IN (female/send)
NSB3B-20/4	Length 3, 20 IN (female/send) and 4 OUT (male/return)

Stage boxes – type (
NSB1C-8/0	Length 1, 8 IN (female/send)
NSB2C-12/4	Length 2, 12 IN (female/send) and 4 OUT (male/return)
NSB3C-20/4	Length 3, 20 IN (female/send) and 4 OUT (male/return)

(Supplied as disassembled set comprising of all hardware parts including plates, profiles, strain relief, endpieces and screws.)

Specification	i	1/4" patch box	Stage boxes
Electrical			
Rated current	depends on mating connector	•	2 A
Contact resistance	depends on mating connector	•	$<$ 5 m Ω
Insulation resistance		≥ 1 GΩ	≥ 1 GΩ
Dielectric strength		500 V dc	500 V dc

Mechanical		
Lifetime	> 10'000 mating cycles	> 1'000 mating cycles
Insertion/withdrawal force	\leq 10 N / \geq 10 N	≤ 10 N / ≥ 10 N
Multicore cable O.D.	-	15/20 mm
Applicable wire size	_	0.22 mm ² / 24 AWG and 0.14 mm ² / 26 AWG
Operating temperature	-25°C to + 70°C	-25°C to + 70°C

Material			
Housing		Aluminium	Aluminium
Quad plates		_	POM
End pieces		Thermoplastic	Thermoplastic
Contacts	Brass/Bronze	Ni plated	Au plated
Part number coding:	B black handle BG black handle, gold plated conta		AG all gold, gold plated contacts and shell GT gold plated tip contact

Dual Banana Plugs





Dual Banana Plugs



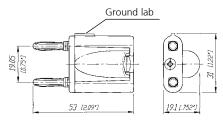




NYS 508-B

- Cable strain relief: teethed cable clamp featuring cable O.D. 6.0–10.5 mm
- Protection against electric shock: cable ends and plugs are completely covered in mated condition
- Gold plated contacts for tarnish resistance & long insertion life

NYS 508-*



Dual Banana Plugs

Ord	lerin	a Int	form	ation	
~		,	• • • • • • • • • • • • • • • • • • • •		

Type No.	Description	Cable O.D.
Dual banana plugs		
NYS 508-R	Dual banana plug, red housing	6.0 – 10.5 mm
NYS 508-B	Dual banana plug, black housing	6.0 – 10.5 mm

Specification	Dual banana plug	
Electrical		
Rated current	20 A	
Insulation resistance	≥ 1 GΩ	
Dielectric strength	500 V dc	

Mechanical	
Lifetime	> 1`000 mating cycles
Operating temperature	-25°C to +50°C

Material	
Insulation	Thermoplastic
Contacts	Brass plated
Strain relief	Teethed cable clamp

Part number coding:		G gold plated contacts	AG all gold, gold plated contacts and shell
	BG black handle, gold plated contacts	S silent switch	GT gold plated tip contact

Liechtenstein (Headquarters)

NEUTRIK AG, Im alten Riet 143, 9494 Schaan T +423 237 24 24, F +423 232 53 93, neutrik@neutrik.com

Germany/Netherlands/Denmark/Austria

Neutrik Vertriebs GmbH, Felix-Wankel-Strasse 1, 85221 Dachau, Germany T +49 8131 28 08 90, info@neutrik.de

Great Britain

Neutrik (UK) Ltd., Westridge Business Park, Cothey Way Ryde, Isle of Wight PO33 1 QT T +44 1983 811 441, sales@neutrik.co.uk

France

Neutrik France SARL, Rue du Parchamp 13, 92100 Boulogne-Billancourt T +33 1 41 31 67 50, info@neutrik.fr

USA

Neutrik USA Inc., 4115 Taggart Creek Road, Charlotte, North Carolina, 28208 T +1 704 972 30 50, info@neutrikusa.com

Japan

Neutrik Limited, Yusen-Higashinihonbashi-Ekimae Bldg., 3-7-19 Higashinihonbashi, Chuo-ku, Tokyo 103 T +81 3 3663 47 33 mail@neutrik co in

Hong Kong

Neutrik Hong Kong LTD., Unit 18, 7 Floor Shatin Galleria
Nr. 18-24 Shan Mei Street, Foatan, Shatin

China

Ningbo Neutrik Electronics Co., Ltd., Shiqi Street, Yinxian Road West Fengjia Villiage, Yinzhou Area, Ningbo, Zhejiang; 315153 T +86 574 88250488 800, neutrik@neutrik.com.cn