# IHHP-0805ZH-01

www.vishay.com

Vishay Dale

## Low Profile, High Current Inductors



STANDARD ELECTRICAL SPECIFICATIONS							
L <sub>0</sub> INDUCTANCE ± 20 % AT 1 MHz,	DCR 25 °C (mΩ)		HEAT RATING CURRENT DC (A) <sup>(3)</sup>		SATURATION CURRENT DC (A) <sup>(4)</sup>		
1.0 V, 0 A (μH)	TYP.	MAX.	TYP.	MAX.	TYP.	MAX.	
0.47	26	33	3.9	3.7	4.8	4.3	
1.0	45	55	3.5	3.2	3.8	3.3	
2.2	90	110	1.8	1.6	2.1	1.9	

#### Notes

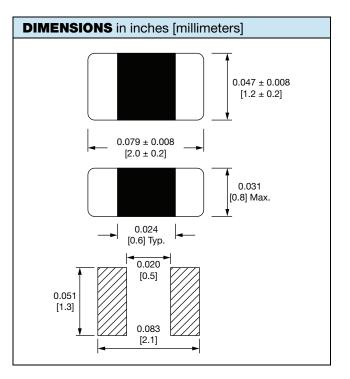
- <sup>(1)</sup> All test data is referenced to 25 °C ambient
- $^{(2)}$  Operating temperature range -55 °C to +125 °C
- $^{(3)}$  DC current (A) that will cause an approximate  $\Delta T$  of 40  $^{\circ}C$
- $^{(4)}\,$  DC current (A) that will cause  $L_0$  to drop approximately 30 %
- <sup>(5)</sup> The part temperature (ambient + temp. rise) should not exceed 125 °C under worst case operating conditions. Circuit design, component placement, PWB trace size and thickness, airflow and other cooling provisions all affect the part temperature. Part temperature should be verified in the end application

### **FEATURES**

- · Composite powdered iron construction
- Miniature size (2.0 x 1.2) and low profile
- Magnetic shielded
- Low DCR and core loss for improved efficiency
- Material categorization: for definitions of compliance please see <u>www.vishay.com/doc?99912</u>

#### **APPLICATIONS**

- · Portable electronics
- · Tablets and notebook computers
- POL DC/DC converters
- Battery powered devices
- Internet of things (IoT) devices



			DESCRIPTION							
IHHP-0805ZH-01 1.0 μH	± 20 %	ER	e3							
MODEL INDUCTANCE	VALUE INDUCTANCE TOLERANCE	PACKAGE CODE	JEDEC <sup>®</sup> LEAD (Pb)-FREE STANDARD							

GLOBAL PART NUMBER							
	0 8 0 5 Z H SIZE	E R 1 R 0 M 0 1   PACKAGE INDUCTANCE TOL. SERIES					
		CODE VALUE					

Revision: 10-May-2022

1 For technical questions, contact: <u>magnetics@vishay.com</u> Document Number: 34590

Pb-free

**RoHS** COMPLIANT

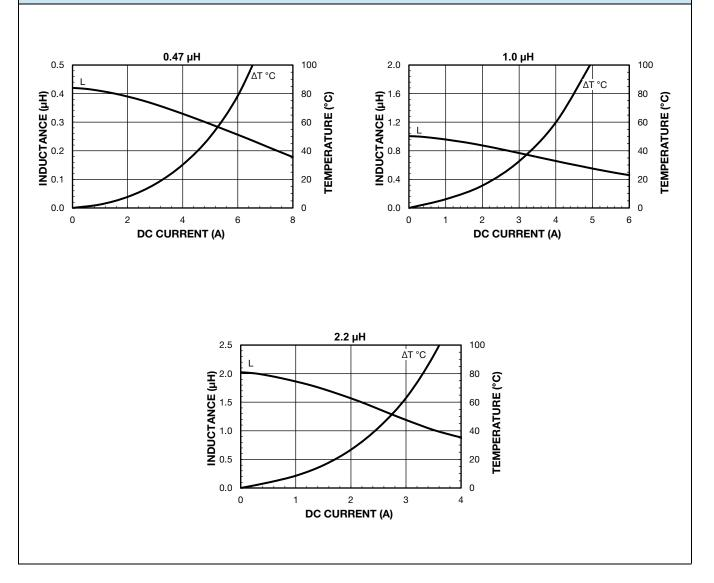
THIS DOCUMENT IS SUBJECT TO CHANGE WITHOUT NOTICE. THE PRODUCTS DESCRIBED HEREIN AND THIS DOCUMENT ARE SUBJECT TO SPECIFIC DISCLAIMERS, SET FORTH AT www.vishav.com/doc?91000



IHHP-0805ZH-01

Vishay Dale

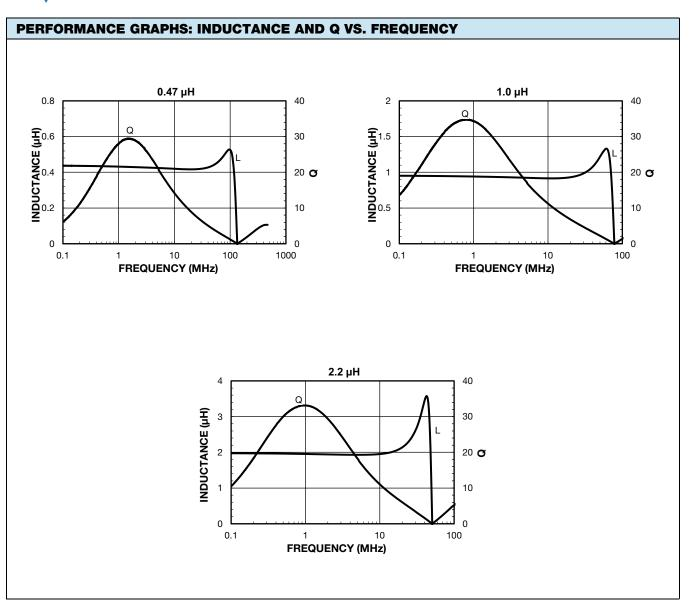
#### **PERFORMANCE GRAPHS**





## IHHP-0805ZH-01

Vishay Dale



3

For technical questions, contact: <u>magnetics@vishay.com</u> THIS DOCUMENT IS SUBJECT TO CHANGE WITHOUT NOTICE. THE PRODUCTS DESCRIBED HEREIN AND THIS DOCUMENT ARE SUBJECT TO SPECIFIC DISCLAIMERS, SET FORTH AT <u>www.vishay.com/doc?91000</u>



Vishay

### Disclaimer

ALL PRODUCT, PRODUCT SPECIFICATIONS AND DATA ARE SUBJECT TO CHANGE WITHOUT NOTICE TO IMPROVE RELIABILITY, FUNCTION OR DESIGN OR OTHERWISE.

Vishay Intertechnology, Inc., its affiliates, agents, and employees, and all persons acting on its or their behalf (collectively, "Vishay"), disclaim any and all liability for any errors, inaccuracies or incompleteness contained in any datasheet or in any other disclosure relating to any product.

Vishay makes no warranty, representation or guarantee regarding the suitability of the products for any particular purpose or the continuing production of any product. To the maximum extent permitted by applicable law, Vishay disclaims (i) any and all liability arising out of the application or use of any product, (ii) any and all liability, including without limitation special, consequential or incidental damages, and (iii) any and all implied warranties, including warranties of fitness for particular purpose, non-infringement and merchantability.

Statements regarding the suitability of products for certain types of applications are based on Vishay's knowledge of typical requirements that are often placed on Vishay products in generic applications. Such statements are not binding statements about the suitability of products for a particular application. It is the customer's responsibility to validate that a particular product with the properties described in the product specification is suitable for use in a particular application. Parameters provided in datasheets and / or specifications may vary in different applications and performance may vary over time. All operating parameters, including typical parameters, must be validated for each customer application by the customer's technical experts. Product specifications do not expand or otherwise modify Vishay's terms and conditions of purchase, including but not limited to the warranty expressed therein.

Hyperlinks included in this datasheet may direct users to third-party websites. These links are provided as a convenience and for informational purposes only. Inclusion of these hyperlinks does not constitute an endorsement or an approval by Vishay of any of the products, services or opinions of the corporation, organization or individual associated with the third-party website. Vishay disclaims any and all liability and bears no responsibility for the accuracy, legality or content of the third-party website or for that of subsequent links.

Except as expressly indicated in writing, Vishay products are not designed for use in medical, life-saving, or life-sustaining applications or for any other application in which the failure of the Vishay product could result in personal injury or death. Customers using or selling Vishay products not expressly indicated for use in such applications do so at their own risk. Please contact authorized Vishay personnel to obtain written terms and conditions regarding products designed for such applications.

No license, express or implied, by estoppel or otherwise, to any intellectual property rights is granted by this document or by any conduct of Vishay. Product names and markings noted herein may be trademarks of their respective owners.