## **SIEMENS**

## Data sheet



## 3VA2063-7KQ46-0AA0

CIRCUIT BREAKER 3VA2 IEC FRAME 100 BREAKING CAPACITY CLASS C ICU=110KA @ 415 V 4POLE, LINE PROTECTION ETU860, LSIG, IN=63A OVERLOAD PROTECTION IR=25A ...63A SHORT CIRCUIT PROTECTION ISD=0,6..10X IN, II=1,5..12X IN NEUTRAL PROTECTION ADJUSTABLE (OFF, UPTO 160%) GROUNDFAULT, SWITCHABLE IG=0,2... 1 X IN, TG=0,050,8MS CABLE CONNECTION

Model		
product brand name		SENTRON
Product designation		Molded case circuit breaker
Design of the product		Line protection
Product variations		Selective Applications
Ground fault monitoring version		Summation current formation L + N conductor
Design of the auxiliary release		without auxiliaryrelease
Design of the auxiliary switch		Without
Design of the operating mechanism		toggle handle
Type of the driving mechanism / motor drive		No
Design of the overcurrent release		ETU860
General technical data		
Number of poles		4
Trip class / of the L-trip / with I2t characteristic / initial value		0.5
Trip class / of the L-trip / with I2t characteristic / Full- scale value		25
Electrical endurance (switching cycles)		
• at AC-1 / at 380/415 V / at 50/60 Hz		12 000
Total disconnection time / for G-tripping / with standard characteristic / initial value	S	0.05
Total disconnection time / for G-tripping / with standard characteristic / Full-scale value	S	0.8
circuit-breaker / Design		3VA
Mechanical service life (switching cycles) / typical		20 000

Voltage					
Insulation voltage / Rated value	V	800			
Protection class					
Protection class IP		IP40			
Protection class IP / on the front	-	IP40			
Protective function of the overcurrent release	-	LSIG			
Switching capacity Switching capacity class of the circuit breaker	_	С			
		c			
Dissipation					
Active power loss					
• maximum	W	5.4			
Electricity					
Continuous current / Rated value / maximum	А	100			
Continuous current / Rated value	А	63			
Adjustable response value current / of the	А	1.5			
instantaneous short-circuit release / initial value					
Main circuit					
Operating voltage					
• with AC / at 50/60 Hz / Rated value	V	690			
Operating current					
• at 40 °C / Rated value	А	63			
• at 50 °C / Rated value	A	63			
• at 60 °C / Rated value	А	63			
• at 65 °C / Rated value	А	63			
• at 70 °C / Rated value	А	63			
Auxiliary circuit					
Number of NC contacts / for auxiliary contacts		0			
Number of NO contacts / for auxiliary contacts	_	0			
Suitability					
Suitability for use		system protection			
Adjustable parameters					
Adjustable response value current					
for G-tripping / with I2t characteristic / initial	А	0.25			
value					
• for G-tripping / with I2t characteristic / Full-scale	А	1			
value					
<ul> <li>for G-tripping / with standard characteristic / initial value</li> </ul>	A	0.25			
<ul> <li>for G-tripping / with standard characteristic / Full-scale value</li> </ul>	A	1			

<ul> <li>of I-trip / Full-scale value</li> </ul>	А	12
<ul> <li>of the short-time delayed short-circuit release / initial value</li> </ul>	A	0.6
<ul> <li>of the short-time delayed short-circuit release / Full-scale value</li> </ul>	A	10
<ul> <li>of S-trip / with standard characteristic / initial value</li> </ul>	А	0.6
<ul> <li>of S-trip / with standard characteristic / Full- scale value</li> </ul>	A	10
Adjustable delay time	_	
<ul> <li>for G-tripping / with I2t characteristic / initial value</li> </ul>	S	0.05
<ul> <li>for G-tripping / with I2t characteristic / Full-scale value</li> </ul>	S	0.8
<ul> <li>of S-trip / with I2t characteristic / initial value</li> </ul>	s	0.05
<ul> <li>of S-trip / with I2t characteristic / Full-scale value</li> </ul>	S	0.5
<ul> <li>of S-trip / with standard characteristic / initial value</li> </ul>	S	0.05
<ul> <li>of S-trip / with standard characteristic / Full- scale value</li> </ul>	S	0.5
Adjustable response value current / of the current-	А	0.4
dependent overload release / initial value		
Product details		
Product component		
Trip indicator		No
• display		Yes
• undervoltage release		No
Product property		
<ul> <li>of the circuit breaker with tripping unit / Tripping characteristic adjustable</li> </ul>		Yes
<ul> <li>for neutral conductors / upgradeable/retrofittable / Short-circuit and overload proof</li> </ul>		No
Product expansion / optional / motor drive		Yes
Product function		
Product function		
<ul> <li>Intrinsic device protection</li> </ul>		Yes
communication function		Yes
Phase failure detection		No

other measurement function

Accessories

Yes

Manufacturer article number / of the supplied basic switch

Short circuit		
Operational short-circuit current breaking capacity		
(Ics)		
• at 240 V / Rated value	kA	150
● at 415 V / Rated value	kA	110
• at 440 V / Rated value	kA	110
• at 500 V / Rated value	kA	85
• at 690 V / Rated value	kA	2
Maximum short-circuit current breaking capacity (Icu)		
• at 240 V / Rated value	kA	150
• at 415 V / Rated value	kA	110
• at 440 V / Rated value	kA	110
• at 500 V / Rated value	kA	85
• at 690 V / Rated value	kA	2
Short-circuit current making capacity (Icm)		
• at 240 V / Rated value	kA	330
• at 415 V / Rated value	kA	242
• at 440 V / Rated value	kA	242
• at 500 V / Rated value	kA	187
• at 690 V / Rated value	kA	3

Connections	
Arrangement of electrical connectors / for main	Front terminal
current circuit	
Type of connectable conductor cross-section	
<ul> <li>of the round conductor terminal / stranded</li> </ul>	1 x (6-120 mm²)
Type of electrical connection / for main current circuit	Box terminal

Mechanical Design				
Height	mm	181		
Width	mm	140		
Depth	mm	107		
Mounting type		fixed mounting		
Environmental conditions Ambient temperature				

•	• during operation / minimum	°C	-25
•	• during operation / maximum	°C	70
•	• during storage / minimum	°C	-40
	• during storage / maximum	°C	80

Certificates

Equipment marking

<ul><li>acc. to DIN</li><li>acc. to DIN</li></ul>				Q Q		
General Prod	luct Approval		EM	С	Declaration of Conformity	Shipping Approval
	VDE	EHC		other	EG-Konf.	ĴÅ DNV DNV
Shipping Approval	other					
	other					

GL@

Further information

Information- and Downloadcenter (Catalogs, Brochures,...) http://www.siemens.com/lowvoltage/catalogs

Industry Mall (Online ordering system)

https://eb.automation.siemens.com/mall/en/WW/Catalog/Product/3VA20637KQ460AA0

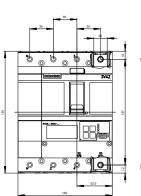
Service&Support (Manuals, Certificates, Characteristics, FAQs,...) http://support.automation.siemens.com/WW/view/en/3VA20637KQ460AA0/all

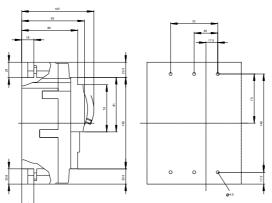
Image database (product images, 2D dimension drawings, 3D models, device circuit diagrams, ...) http://www.automation.siemens.com/bilddb/cax\_en.aspx?mlfb=3VA20637KQ460AA0

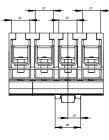
CAx-Online-Generator http://www.siemens.com/cax

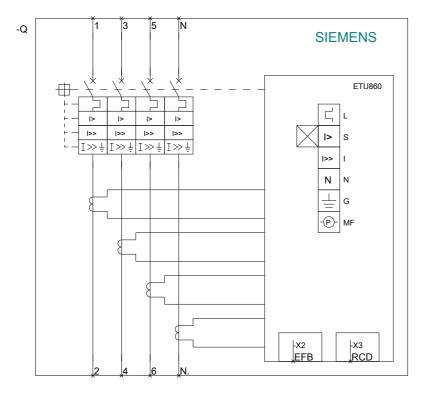
## Tender specifications

http://ausschreibungstexte.siemens.com/tiplv









last modified:

11.03.2015