Sensing the Future

TMR1362

Nano-Ampere TMR Omnipolar Switch

General Description

The TMR1362 is a 200nA ultra-low power magnetic switch sensor. It is a digital omnipolar magnetic switch that integrates TMR and CMOS technology in order to provide a magnetically triggered digital switch with high sensitivity, high speed, and ultra-low power consumption. It integrates a push-pull half-bridge TMR magnetic sensor and CMOS signal processing circuitry within the same package. Designed for use in applications that are both power-critical and performance-demanding, this device includes an on-chip TMR voltage generator for precise magnetic sensing, TMR voltage amplifier and comparator, a Schmitt trigger to provide switching hysteresis for noise rejection, and CMOS push-pull output. An internal band gap regulator is used to provide temperature compensated supply voltage for internal circuits, and it allows a wide range of operating supply voltages. The TMR1362 features ultra-low power consumption at 200nA with a fast internal switching frequency at 50Hz. Other important features include accurate switching points, excellent thermal stability, and a wide range of supply voltages. It is available in two packaging form factors: SOT23-3 (P/N TMR1362S), or TO-92S (P/N TMR1362T).

Features and Benefits

- Tunneling Magnetoresistance (TMR) Technology
- Nano-Ampere Ultra-low Power Consumption at 200nA
- Fast Internal Switching Frequency at 50Hz
- Omnipolar Operation with High Sensitivity
- Operating Temperature Range from -40°C to 125°C
- Wide Range of Supply Voltages from 1.8V to 5.5V
- **CMOS Output**

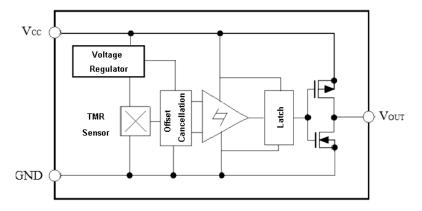
Applications

- Utility Meters including Water, Gas, and Heat Meters
- **Proximity Switches**
- Speed Sensing
- Rotary and Linear Position Sensing

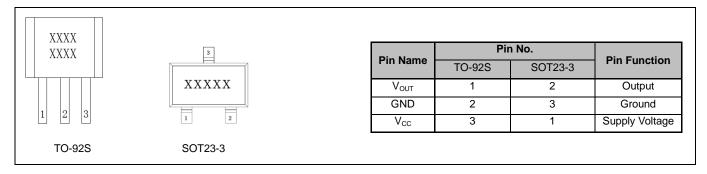


TMR1362S (Left), TMR1362T (Right)

Block Diagram



Pin Configuration



Absolute Maximum Ratings

Characteristic	Symbol	Rating	Units
Supply Voltage	V _{CC}	7	V
Reverse Supply Voltage	V_{RCC}	0.3	V
Output Current	I _{OUTSINK}	9	mA
Magnetic Flux Density	В	4000	G
ESD Level (HBM)	V _{ESD}	2	kV
Operating Ambient Temperature	T _A	- 40∼125	℃
Storage Temperature	T _{stg}	- 50∼150	°C

Electrical Characteristics (V_{CC} =3.0V, T_A =25°C)

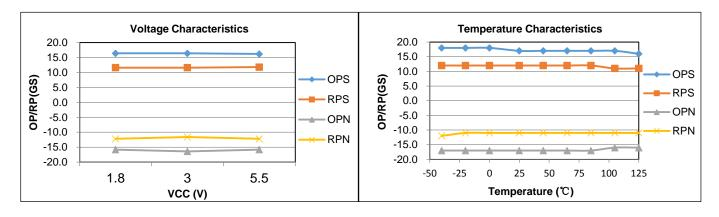
Characteristic	Symbol	Test Conditions	Min.	Тур.	Max.	Units
Supply Voltage	V _{CC}	Operating	1.8	3.0	5.5	V
Output High Voltage	V _{OH}		V _{CC} -0.3		Vcc	V
Output Low Voltage	V_{OL}		0		0.2	V
Supply Current	I _{CC}	Output open		200		nA
Switching Frequency	F			50		Hz

Note: A 0.1µF capacitor is connected between VCC and GND during all tests in the table above.

Magnetic Characteristics ($V_{CC} = 3.0V$, $T_A = 25$ °C)

Characteristic	Symbol	Min.	Тур.	Max.	Units
Onevete Beint	B _{OPS}		17		G
Operate Point	B _{OPN}		-17		G
Release Point	B _{RPS}		12		G
	B_RPN		-12		G
Hysteresis	Вн		5		G

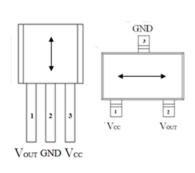
Voltage and Temperature Characteristics



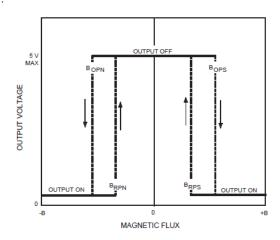
Output Behavior vs. Magnetic Polarity

Magnetic Polarity	Test Conditions	Output	
South	B > B _{OPS}	Low (On)	
	0 <b< b<sub="">RPS</b<>	High (Off)	
North	B < B _{OPN}	Low (On)	
	0>B> B _{RPN}	High (Off)	

Note: when power is turned on under zero magnetic field, the output is "High".



Sensing Direction

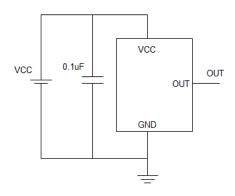


Switching Behavior of TMR1362

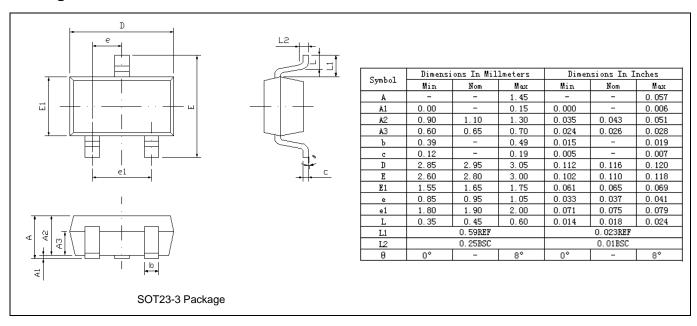
Application Information

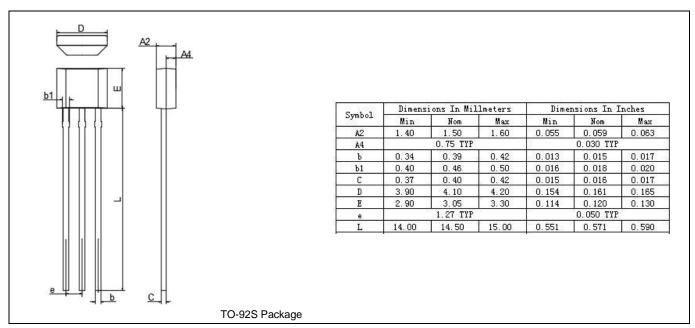
The output of the TMR1362 switches low (turns on) when a magnetic field parallel to the TMR sensor exceeds the operate point threshold, B_{OP} . When the magnetic field is reduced below the release point, B_{RP} , the device output goes high (turns off). The difference between the magnetic operate point and release point is the hysteresis B_H of the device.

It is strongly recommended that an external bypass capacitor be connected in close proximity to the device between the supply and ground to reduce noise. The typical value of the external capacitor is $0.1\mu F$.

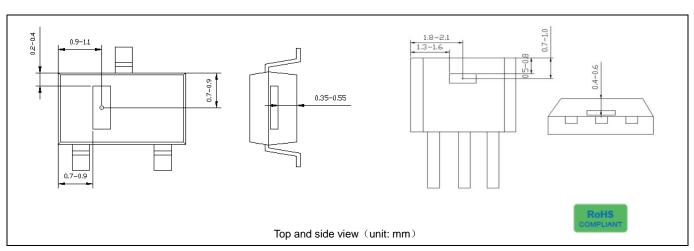


Package Information





TMR Sensor Position







American Electronic Components Inc.,

Address: 1101 Lafayette Street, Elkhart, Indiana 46516, United States of America.

Web: www.aecsensors.com
Email: sales@aecsensors.com

The information provided herein by MultiDimension Technology Co., Ltd. (hereinafter MultiDimension) is believed to be accurate and reliable. Publication neither conveys nor implies any license under patent or other industrial or intellectual property rights. MultiDimension reserves the right to make changes to product specifications for the purpose of improving product quality, reliability, and functionality. MultiDimension does not assume any liability arising out of the application and use of its products. MultiDimension's customers using or selling this product for use in appliances, devices, or systems where malfunction can reasonably be expected to result in personal injury do so at their own risk and agree to fully indemnify MultiDimension for any damages resulting from such applications.