





FORK SENSORS

WFS3-40P415 | WFS

FORK SENSORS



Ordering information

Туре	Part no.
WFS3-40P415	6043919

Other models and accessories -> www.sick.com/WFS

Illustration may differ



Detailed technical data

Features

Functional principle	Optical detection principle
Dimensions (W x H x D)	10 mm x 25 mm x 64.3 mm
Housing design (light emission)	Fork shaped
Fork width	3 mm
Fork depth	42 mm
Minimum detectable object (MDO)	Gap between Labels / Size of labels: 2 mm $^{1)}$
Label detection	✓
Light source	LED, infrared, Infrared light
Adjustment	Plus/minus button (Teach-in, sensitivity, light/dark switching) Cable (Teach-in dynamic)
Teach-in mode	2-point teach-in Teach-in dynamic

 $^{1)}\ {\rm Depends}$ on the label thickness.

Mechanics/electronics

Supply voltage	10 V DC 30 V DC ¹⁾
Ripple	< 10 % ²⁾
Current consumption	20 mA ³⁾
Switching frequency	10 kHz ⁴⁾
Response time	50 μs ⁵⁾
Stability of response time	± 20 µs
Jitter	40 µs

 $^{(1)}$ Limit values, reverse-polarity protected, operation in short-circuit protected network: max. 8 A.

²⁾ May not exceed or fall below U_v tolerances.

³⁾ Without load.

⁴⁾ With light/dark ratio 1:1.

 $^{\rm 5)}$ Signal transit time with resistive load.

WFS3-40P415 | WFS

FORK SENSORS

• • • • • • •	210	
Switching output	PNP	
Switching output (voltage)	PNP: HIGH = $U_V \le 2 V / LOW$ approx. 0 V	
Switching mode	Light/dark switching	
Output current I _{max.}	100 mA	
Input, teach-in (ET)	PNP Teach: U > 5 V < U _V Run: U < 4 V	
Initialization time	20 ms	
Connection type	Male connector M8, 4-pin	
Protection class	III	
Circuit protection	U _v connections, reverse polarity protected Output Q short-circuit protected Interference pulse suppression	
Enclosure rating	IP65	
Weight	Approx. 36 g	
Housing material	Plastic, PA (glass-fiber reinforced)	

 $^{(1)}$ Limit values, reverse-polarity protected, operation in short-circuit protected network: max. 8 A. $^{(2)}$ May not exceed or fall below U $_v$ tolerances.

³⁾ Without load.

⁴⁾ With light/dark ratio 1:1.

⁵⁾ Signal transit time with resistive load.

Ambient data

Ambient operating temperature	-20 °C +60 °C ¹⁾
Ambient temperature, storage	-30 °C +80 °C
Ambient light immunity	≤ 10,000 lx
Shock load	According to EN 60068-2-27
UL File No.	NRKH.E191603

 $^{(1)}$ Do not bend below 0 °C.

Classifications

ECI@ss 5.0	27270909
ECI@ss 5.1.4	27270909
ECI@ss 6.0	27270909
ECI@ss 6.2	27270909
ECI@ss 7.0	27270909
ECI@ss 8.0	27270909
ECI@ss 8.1	27270909
ECI@ss 9.0	27270909
ECI@ss 10.0	27270909
ECI@ss 11.0	27270909
ETIM 5.0	EC002720
ETIM 6.0	EC002720
ETIM 7.0	EC002720
ETIM 8.0	EC002720

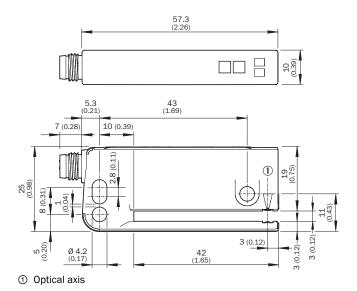
WFS3-40P415 | WFS

FORK SENSORS

UNSPSC 16.0901

39121528

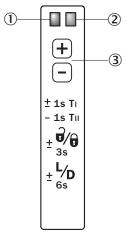
Dimensional drawing (Dimensions in mm (inch))





Adjustments

Adjustment: teach-in via plus/minus buttons (WFxx-B416)



- ① Function signal indicator (yellow), switching output
- ② Function indicator (red)
- (3) "+"/"-" buttons and function button

Connection diagram

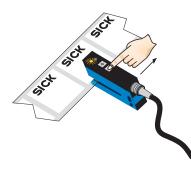
Cd-092



Concept of operation

- 1. Position label or substrate in the active area of the fork sensor
- 2. Move multiple labels through the fork sensor





Press both the "+" and "-" buttons together, hold > 1 s and than release the teach-in buttons. The red LED flashes.

Press "-" button, teach-in process is finished.

Notes

Switching threshold adaptation:

Only, the first teach-in procedure after switching on is permanently stored. Teach-in can be repeated cyclically. Switching output also during teach-in active.



Once teach-in process is complete, the switching threshold can be adjusted at any time using the "+" or "-" button. To make minor adjustments, press the "+" or "-" button once. To configure settings quickly, keep the "+" or "-" button pressed for longer.



 $\pm \frac{2}{3s}$ Press both the "+" and "-" buttons together (3 seconds) to lock the device and prevent unintentional actuation.



 $\frac{1}{6}$ Press both the "+" and "-" buttons together (6 seconds) to define the switching function (light/dark switching). Standard setting: O = light arcticles to the setting of the switching of the setting of the switching of the switching(light/dark switching). Standard setting: Q = light switching.

Teach-in (static): Setting the switching threshold without movements of label, cf. operating instruction.

FORK SENSORS

Recommended accessories

Other models and accessories -> www.sick.com/WFS

	Brief description	Туре	Part no.
Universal bar clamp systems			
	WFS mounting rod, straight, including 2 x fixing screws, Aluminum	BEF-M12GF-A	2059414
00	Bar clamp for bar diameter of 12 mm (fixing the mounting rod), Aluminum, 2 screws M6 x 30, 2 spring discs	BEF-RMC-D12	5321878
Plug connectors and cables			
N o	Head A: female connector, M8, 4-pin, straight, A-coded Head B: Flying leads Cable: Sensor/actuator cable, PVC, unshielded, 5 m	YF8U14- 050VA3XLEAX	2095889
	Head A: male connector, M8, 4-pin, straight Cable: unshielded	STE-0804-G	6037323

SICK AT A GLANCE

SICK is one of the leading manufacturers of intelligent sensors and sensor solutions for industrial applications. A unique range of products and services creates the perfect basis for controlling processes securely and efficiently, protecting individuals from accidents and preventing damage to the environment.

We have extensive experience in a wide range of industries and understand their processes and requirements. With intelligent sensors, we can deliver exactly what our customers need. In application centers in Europe, Asia and North America, system solutions are tested and optimized in accordance with customer specifications. All this makes us a reliable supplier and development partner.

Comprehensive services complete our offering: SICK LifeTime Services provide support throughout the machine life cycle and ensure safety and productivity.

For us, that is "Sensor Intelligence."

WORLDWIDE PRESENCE:

Contacts and other locations -www.sick.com



Online data sheet

