


TE Internal #: 5786165-1 DIN Connectors, Circular DIN, Receptacle, Wire-to-Board / Wire-to-Panel, 7 Position, Selectively Loaded, Mating Alignment, Keyed Mating Alignment Type

#### View on TE.com >



Connectors > Circular Connectors > DIN Connectors



Circular DIN Connector Type: Circular DIN

Connector & Housing Type: Receptacle

Connector System: Wire-to-Board, Wire-to-Panel

Number of Positions: 7

Connector Contact Load Condition: Selectively Loaded

## Features

#### Product Type Features

ESD Protection	Without
Circular DIN Connector Type	Circular DIN
Connector & Housing Type	Receptacle
Connector System	Wire-to-Board, Wire-to-Panel
Sealable	No
Connector & Contact Terminates To	Printed Circuit Board
Connector Type	Header
Shape	Circular
Shielded	Yes
Strain Relief	With
Wire/Cable Type	Discrete Wire
Product Type	Connector
Configuration Features	
Stacked	No
Number of Positions	7

**C** For support call+1 800 522 6752

DIN Connectors, Circular DIN, Receptacle, Wire-to-Board / Wire-to-Panel, 7 Position, Selectively Loaded, Mating Alignment, Keyed Mating Alignment Type



Connector Contact Load Condition	Selectively Loaded
PCB Mount Orientation	Right Angle
Electrical Characteristics	
Hot Pluggable	No
Operating Voltage	250 VAC
Body Features	
	100 μin[2.54 μin]
Shield Underplate Material	Nickel
Shield Underplate Thickness	1.27 μm[50 μin]
Shield Material	Brass
Contact Features	
Contact Layout	Staggered
Reverse Gender	No
Contact Base Material	Brass
Contact Current Rating (Max)	7.5 A
Contact Design	Tuning Fork
Contact Termination Area Plating Material	Tin

Contact Type	Socket
Contact Transmits (Typical)	Power, Signal (Data), Signal (Data)/Power
Contact Mating Area Plating Thickness	2.54 μm[100 μin]
Contact Mating Area Plating Material	Tin
Contact Termination Area Plating Thickness	2.54 μm[100 μin]
Termination Features	
Termination Method to Printed Circuit Board	Through Hole - Solder
Mechanical Attachment	
PCB Mount Alignment Type	Solder Tail Layout
PCB Mount Alignment	With
Panel Mount Feature	With
Panel Mount Feature Type	Self-Tapping Screw
Mating Alignment	With
Mating Alignment Type	Keyed
PCB Mount Retention	With

**C** For support call+1 800 522 6752

DIN Connectors, Circular DIN, Receptacle, Wire-to-Board / Wire-to-Panel, 7 Position, Selectively Loaded, Mating Alignment, Keyed Mating Alignment Type



PCB Mount Retention Type	Kinked Legs
Connector Mounting Type	Panel Mount
Mating Retention	Without
Housing Features	
Centerline (Pitch)	2.49 mm[.1 in]
Housing Color	Black
Housing Material	Nylon
Dimensions	
Width	20.07 mm[.79 in]
Tail Length	3.56 mm[.14 in]
Length	15.49 mm[.61 in]
Height	20.83 mm[.824 in]
PCB Thickness (Recommended)	2.36 mm
Usage Conditions	
Operating Temperature Range	-55 – 105 °C[-67 – 221 °F]
Operation/Application	
Circuit Application	Signal

## Industry Standards

CSA File Number	LR 3507
VDE Tested	No
Agency/Standard	CSA, UL
UL Rating	Recognized
UL File Number	E28476
UL Flammability Rating	UL 94V-0
Packaging Features	
Packaging Method	Tray
Packaging Quantity	100
Other	
Comment	For applications requiring a 3-position connector, use a 5-position connector (contact positions 4 and 5 not used).

# **Product Compliance**

DIN Connectors, Circular DIN, Receptacle, Wire-to-Board / Wire-to-Panel, 7 Position, Selectively Loaded, Mating Alignment, Keyed Mating Alignment Type



#### For compliance documentation, visit the product page on TE.com>

EU RoHS Directive 2011/65/EU	Compliant
EU ELV Directive 2000/53/EC	Compliant
China RoHS 2 Directive MIIT Order No 32, 2016	No Restricted Materials Above Threshold
EU REACH Regulation (EC) No. 1907/2006	Current ECHA Candidate List: JAN 2021 (211) Candidate List Declared Against: JUL 2019 (201) SVHC > Threshold: Not Yet Reviewed
Halogen Content	Not Low Halogen - contains Br or Cl > 900 ppm.
Solder Process Capability	Wave solder capable to 265°C

#### Product Compliance Disclaimer

This information is provided based on reasonable inquiry of our suppliers and represents our current actual knowledge based on the information they provided. This information is subject to change. The part numbers that TE has identified as EU RoHS compliant have a maximum concentration of 0.1% by weight in homogenous materials for lead, hexavalent chromium, mercury, PBB, PBDE, DBP, BBP, DEHP, DIBP, and 0.01% for cadmium, or qualify for an exemption to these limits as defined in the Annexes of Directive 2011/65/EU (RoHS2). Finished electrical and electronic equipment products will be CE marked as required by Directive 2011/65/EU. Components may not be CE marked. Additionally, the part numbers that TE has identified as EU ELV compliant have a maximum concentration of 0.1% by weight in homogenous materials for lead, hexavalent chromium, and mercury, and 0.01% for cadmium, or qualify for an exemption to these limits as defined in the Annexes of Directive 2000/53/EC (ELV). Regarding the REACH Regulation, the information TE provides on SVHC in articles for this part number is based on the latest European Chemicals Agency (ECHA) 'Guidance on

requirements for substances in articles' posted at this URL: https://echa.europa.eu/guidance-documents/guidance-onreach

# **Compatible Parts**

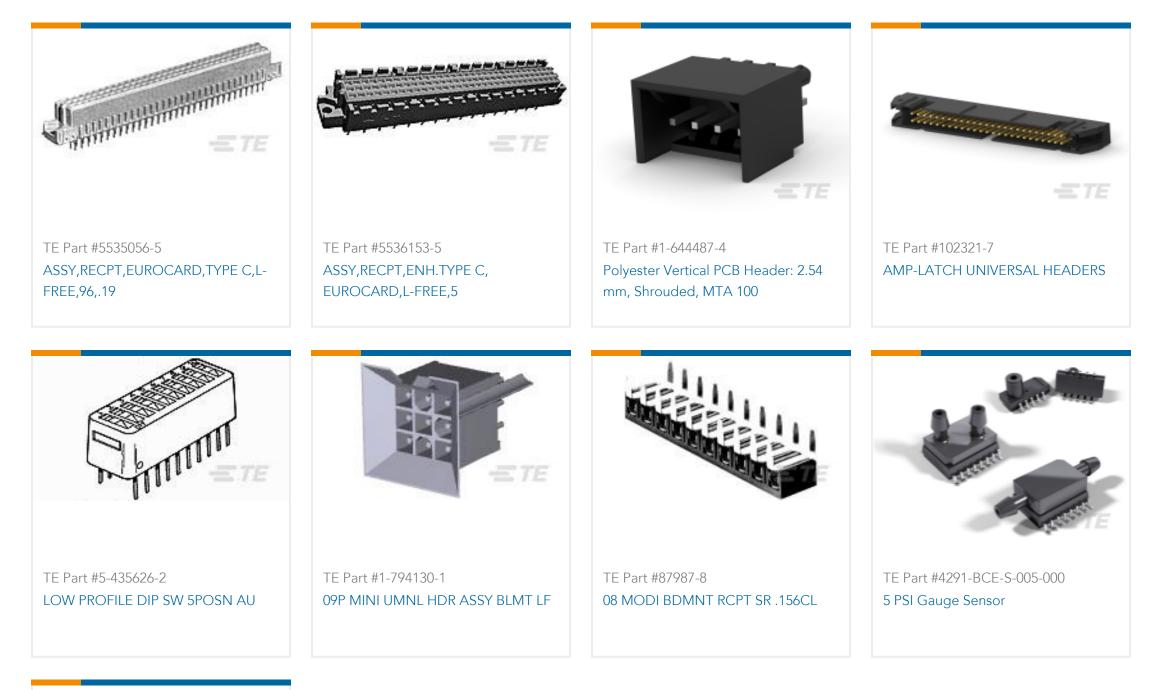



TE Part # 5212046-1
7 CIRC DIN RCPT GRND SHLD

# **Customers Also Bought**

DIN Connectors, Circular DIN, Receptacle, Wire-to-Board / Wire-to-Panel, 7 Position, Selectively Loaded, Mating Alignment, Keyed Mating Alignment Type







TE Part #4-1437536-2 DIP Socket: Standard, Stamped & Formed, Closed, Gold

## Documents

Product Drawings CIRC DIN RCPT ASY W/GRND CLIP

English

CAD Files Customer View Model ENG\_CVM\_5786165-1\_O1.3d\_igs.zip English Customer View Model ENG\_CVM\_5786165-1\_O1.3d\_stp.zip English Customer View Model ENG\_CVM\_5786165-1\_O1.2d\_dxf.zip English 3D PDF English

By downloading the CAD file I accept and agree to the **Terms and Conditions** of use.

**Product Specifications** 

**C** For support call+1 800 522 6752

DIN Connectors, Circular DIN, Receptacle, Wire-to-Board / Wire-to-Panel, 7 Position, Selectively Loaded, Mating Alignment, Keyed Mating Alignment Type



Application Specification

English

Agency Approvals Agency Approval Document

English