# **SIEMENS**

### Data sheet

## 3VA1180-6ED42-0AA0



CIRCUIT BREAKER 3VA1 IEC FRAME 160 BREAKING CAPACITY CLASS H ICU=70KA @ 415 V 4-POLE, LINE PROTECTION TM210, FTFM, IN=80A OVERLOAD PROTECTION IR=80A FIXED SHORT CIRCUIT PROTECTION II=10 X IN NEUTRAL UNPROTECTED BUSBAR CONNECTION

Figure similar

Model				
product brand name		SENTRON		
Product designation		Molded case circuit breaker		
Design of the product		Line protection		
Product variations		General Applications		
Ground fault monitoring version		Without		
Design of the auxiliary release		Without auxiliary release		
Design of the auxiliary switch		Without		
Design of the operating mechanism		toggle handle		
Type of the driving mechanism / motor drive		No		
Design of the overcurrent release		TM210		
General technical data				
Number of poles		4		
Trip class / of the L-trip / with I2t characteristic / initial value		1		
Trip class / of the L-trip / with I2t characteristic / Full- scale value		1		
Electrical endurance (switching cycles)				
• at AC-1 / at 380/415 V / at 50/60 Hz		8 000		
circuit-breaker / Design		3VA		
Mechanical service life (switching cycles) / typical		15 000		
Voltage				
Insulation voltage / Rated value	V	800		
Protection class				

Protection class IP		IP40
Protection class IP / on the front	-	IP40
Protective function of the overcurrent release	-	LI
Quitching conscitu	_	
Switching capacity Switching capacity class of the circuit breaker	-	Н
Dissipation		
Active power loss	14/	10.0
• maximum	W	19.2
Electricity		
Continuous current / Rated value / maximum	А	160
Continuous current / Rated value	A	80
Adjustable response value current		
<ul> <li>of the current-dependent overload release / Full-scale value</li> </ul>	A	1
<ul> <li>of the instantaneous short-circuit release / initial value</li> </ul>	A	10
Main circuit		
Operating voltage		
<ul> <li>with AC / at 50/60 Hz / Rated value</li> </ul>	V	690
<ul> <li>for DC / Rated value</li> </ul>	V	600
Operating current	_	
• at 40 °C / Rated value	А	80
• at 50 °C / Rated value	А	80
● at 55 °C / Rated value	А	78
• at 60 °C / Rated value	А	77
● at 65 °C / Rated value	А	75
• at 70 °C / Rated value	А	74
Auxiliary circuit		
Number of CO contacts / for auxiliary contacts		0
Suitability		
Suitability for use		system protection
Adjustable parameters		
Adjustable response value current		
<ul> <li>of I-trip / Full-scale value</li> </ul>	А	10
<ul> <li>for N-conductor protection / initial value</li> </ul>	А	0
<ul> <li>for N-conductor protection / Full-scale value</li> </ul>	А	0
Adjustable response value current / of the current- dependent overload release / initial value	A	1
Product details		
Product component		

		A1_
• Trip indicator		No
● display		No
Voltage trigger		No
<ul> <li>undervoltage release</li> </ul>		No
<ul> <li>undervoltage release with leading contact</li> </ul>		No
Product property		
<ul> <li>for neutral conductors / upgradeable/retrofittable / Short-circuit and overload proof</li> </ul>		No
Product expansion / optional / motor drive		Yes
Product function		
Product function		
<ul> <li>Intrinsic device protection</li> </ul>		Yes
<ul> <li>communication function</li> </ul>		No
<ul> <li>Phase failure detection</li> </ul>		No
<ul> <li>other measurement function</li> </ul>		No
Accessories		
Manufacturer article number / of the supplied basic		3VA1180-6ED42-0AA0
switch		
Short circuit		
Operational short-circuit current breaking capacity (Ics)		
at 240 V / Rated value	kA	100
at 415 V / Rated value	kA	70
at 440 V / Rated value	kA	36
at 500 V / Rated value	kA	15
at 690 V / Rated value	kA	5
Maximum short-circuit current breaking capacity (Icu)		
at 240 V / Rated value	kA	100
at 415 V / Rated value	kA	70
at 440 V / Rated value	kA	36
at 500 V / Rated value	kA	20
at 690 V / Rated value	kA	10
Short-circuit current making capacity (Icm)	-	
at 240 V / Rated value	kA	220
at 415 V / Rated value	kA	154
at 690 V / Rated value	kA	17
Connections Arrangement of electrical connectors / for main		Front terminal
current circuit		

Type of connectable conductor cross-section

	r	EG-Konf.	
General Product Approval EMC		Declaration of Conformity	Shipping Approval
• acc. to DIN EN 81346-2		Q	
• acc. to DIN EN 61346-2		Q	
quipment marking			
ertificates			
<ul> <li>during storage / maximum</li> </ul>	°C	80	
<ul> <li>during storage / minimum</li> </ul>	°C	-40	
<ul> <li>during operation / maximum</li> </ul>	°C	70	
<ul> <li>during operation / minimum</li> </ul>	°C	-25	
mbient temperature			
vironmental conditions			
Nounting type		fixed mount	ing
Depth	mm	70	
Vidth	mm	101.6	
leight	mm	130	
echanical Design			
Type of electrical connection / for main current circuit		Lug termina	
<ul> <li>for flat-bar terminal connection / maximum</li> </ul>		17 x 6.5	

<sup>-</sup> urther	Intori	mation
ununu		nation

Information- and Downloadcenter (Catalogs, Brochures,...) http://www.siemens.com/lowvoltage/catalogs

Industry Mall (Online ordering system)

https://eb.automation.siemens.com/mall/en/WW/Catalog/Product/3VA11806ED420AA0

Service&Support (Manuals, Certificates, Characteristics, FAQs,...) http://support.automation.siemens.com/WW/view/en/3VA11806ED420AA0/all

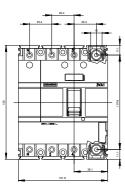
Image database (product images, 2D dimension drawings, 3D models, device circuit diagrams, ...) http://www.automation.siemens.com/bilddb/cax\_en.aspx?mlfb=3VA11806ED420AA0

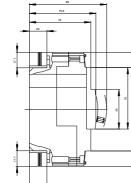
#### CAx-Online-Generator

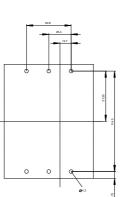
http://www.siemens.com/cax

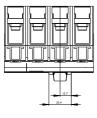
#### **Tender specifications**

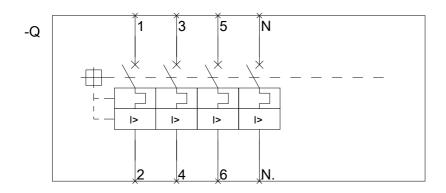
http://ausschreibungstexte.siemens.com/tiplv











last modified:

11.03.2015