SMART SENSOR BUSINESS

Leuze electronic

the sensor people



Part no.: 50119223 CML730i-R05-1120.R/CV-M12 Light curtain receiver



Figure can vary

Contents

- Technical data
- · Dimensioned drawings
- Electrical connection
- · Operation and display
- Suitable transmitters
- Part number code
- Notes
- Accessories

Part no.: 50119223 – CML730i-R05-1120.R/CV-M12 – Light curtain receiver

Technical data

Basic data				
Series	730			
Operating principle	Throughbeam principle			
Device type	Receiver			
Contains	Accessories for the use of the BT-2R1			
Application	Detection of transparent objects Object measurement			
Optical data				
Operating range	Guaranteed operating range			
Operating range	0.1 4.5 m			
Operating range, transparent media	0.1 1.75 m			
Operating range limit	Typical operating range			
Operating range limit	0.1 6 m			
Measurement field length	1,120 mm			
Number of beams	224 Piece(s)			
Beam spacing	5 mm			
Measurement data				
Minimum object diameter	10 mm			
Electrical data				
Protective circuit	Polarity reversal protection Short circuit protected Transient protection			
Performance data				
Supply voltage UB	18 30 V , DC			
Residual ripple	0 15 % , From U _B			
Open-circuit current	0 270 mA , The specified values refer to the entire package con- sisting of transmitter and receiver.			
Outputs				
Number of analog outputs	2 Piece(s)			
Analog outputs				
Current	0 24 mA			
Voltage	0 11 V			
Analog output 1				
Туре	Voltage			
	Analog output 2			

Part no.: 50119223 – CML730i-R05-1120.R/CV-M12 – Light curtain receiver

Inputs/outputs selectable				
	100 mA			
Output current, max.				
Input resistance	6,000 Ω			
Number of inputs/outputs selectable	2 Piece(s)			
Туре	Inputs/outputs selectable			
Voltage type, outputs	DC			
Switching voltage, outputs	Тур. U _B / 0 V			
Voltage type, inputs	DC			
Switching voltage, inputs	high: ≥6V Iow: ≤4V			
Input/output 1				
Activation/disable delay	1 ms			
ïming				
Readiness delay	450 ms			
Cycle time	2.39 ms			
Response time per beam	10 µs			
Service interface				
уре	IO-Link			
IO-Link				
Function	Configuration via software Service			
Connection				
lumber of connections	2 Piece(s)			
Plug outlet	Rear side			
Connection 1				
Function	Configuration interface			
	Signal IN			
	Signal OUT			
Turo of connection	Signal OUT Voltage supply			
Type of connection	Signal OUT Voltage supply Connector			
Thread size	Signal OUT Voltage supply Connector M12			
Thread size Type	Signal OUT Voltage supply Connector M12 Male			
Thread size Type Material	Signal OUT Voltage supply Connector M12 Male Metal			
Thread size Type Material No. of pins	Signal OUT Voltage supply Connector M12 Male Metal 8 -pin			
Thread size Type Material No. of pins Encoding	Signal OUT Voltage supply Connector M12 Male Metal			
Thread size Type Material No. of pins Encoding Connection 2	Signal OUT Voltage supply Connector M12 Male Metal 8 -pin A-coded			
Thread size Type Material No. of pins Encoding Connection 2 Function	Signal OUT Voltage supply Connector M12 Male Metal 8 -pin A-coded Connection to transmitter			
Thread size Type Material No. of pins Encoding Connection 2 Function Type of connection	Signal OUT Voltage supply Connector M12 Male Metal 8 -pin A-coded Connection to transmitter Connector Connector			
Thread size Type Material No. of pins Encoding Connection 2 Function Type of connection Thread size	Signal OUT Voltage supply Connector M12 Male Metal 8 -pin A-coded Connection to transmitter Connector M12			
Thread size Type Material No. of pins Encoding Connection 2 Function Type of connection Thread size Type	Signal OUT Voltage supply Connector M12 Male Metal 8 -pin A-coded Connection to transmitter Connector M12 Female			
Thread size Type Material No. of pins Encoding Connection 2 Function Type of connection Thread size Type Material	Signal OUT Voltage supply Connector M12 Male Metal 8 -pin A-coded Connection to transmitter Connector M12 Female Metal			
Thread size Type Material No. of pins Encoding Connection 2 Function Type of connection Thread size Type Material No. of pins	Signal OUT Voltage supply Connector M12 Male Metal 8 -pin A-coded Connection to transmitter Connector M12 Female Metal 5 -pin			
Thread size Type Material No. of pins Encoding Connection 2 Function Type of connection Thread size Type Material	Signal OUT Voltage supply Connector M12 Male Metal 8 -pin A-coded Connection to transmitter Connector M12 Female Metal			
Thread sizeTypeMaterialNo. of pinsEncodingConnection 2FunctionType of connectionThread sizeTypeMaterialNo. of pins	Signal OUT Voltage supply Connector M12 Male Metal 8 -pin A-coded Connection to transmitter Connector M12 Female Metal 5 -pin			
Thread size Type Material No. of pins Encoding Connection 2 Function Type of connection Thread size Type Material No. of pins Encoding	Signal OUT Voltage supply Connector M12 Male Metal 8 -pin A-coded Connection to transmitter Connector M12 Female Metal 5 -pin			
Thread size Type Material No. of pins Encoding Connection 2 Function Type of connection Thread size Type Material No. of pins Encoding	Signal OUT Voltage supply Connector M12 Male Metal 8 -pin A-coded Connection to transmitter Connector M12 Female Metal A-coded			

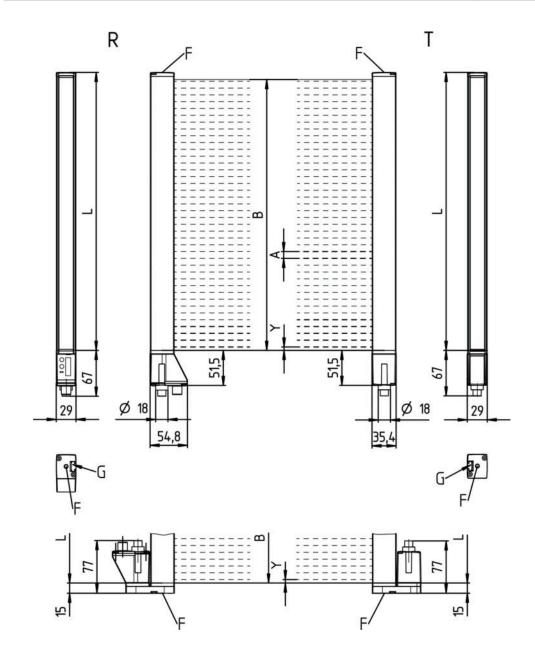
Part no.: 50119223 – CML730i-R05-1120.R/CV-M12 – Light curtain receiver

Lens cover material	Plastic		
Net weight	1,350 g		
Housing color	Silver		
Type of fastening	Groove mounting Via optional mounting device		
Operation and display			
Type of display	LED OLED display		
Number of LEDs	2 Piece(s)		
Type of configuration	Software Teach-in		
Operational controls	Membrane keyboard		
Environmental data			
Ambient temperature, operation	-30 60 °C		
Ambient temperature, storage	-40 70 °C		
Certifications			
Degree of protection	IP 65		
Protection class	III		
Certifications	c CSA US		
Standards applied	IEC 60947-5-2		
Classification			
Customs tariff number	90314990		
eCl@ss 8.0	27270910		
eCl@ss 9.0	27270910		
ETIM 5.0	EC002549		
ETIM 6.0	EC002549		

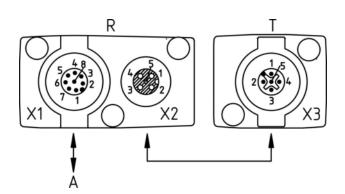
Dimensioned drawings

All dimensions in millimeters

Part no.: 50119223 – CML730i-R05-1120.R/CV-M12 – Light curtain receiver



- A Beam spacing 5 mm B Measurement field length 1120 mm
- F M6 thread
- G Fastening groove
- L Profile length 1128 mm
- T Transmitter
- R Receiver
- Y 2.5 mm



Leuze electronic GmbH + Co. KG, In der Braike 1, 73277 Owen Phone: +49 7021 573-0, Fax: +49 7021 573-199

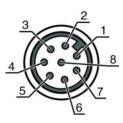
Part no.: 50119223 – CML730i-R05-1120.R/CV-M12 – Light curtain receiver

A PWR / SW IN/OUT

Electrical connection

Connection 1		
Function	Configuration interface Signal IN Signal OUT Voltage supply	
Type of connection	Connector	
Thread size	M12	
Туре	Male	
Material	Metal	
No. of pins	8 -pin	
Encoding	A-coded	

Pin	Pin assignment
1	V+
2	I/O 1
3	GND
4	IO-Link
5	I/O 2
6	OUT V
7	OUT mA
8	AGND



Connection 2	
Function	Connection to transmitter
Type of connection	Connector
Thread size	M12
Туре	Female
Material	Metal
No. of pins	5 -pin
Encoding	A-coded

Pin	Pin assignment
1	FE/SHIELD
2	V+
3	GND
4	RS 485 Tx+
5	RS 485 Tx-



Part no.: 50119223 - CML730i-R05-1120.R/CV-M12 - Light curtain receiver

Operation and display

LEDs

LED	Display	Meaning
1	Green, continuous light	Operational readiness
	Green, flashing	Teach / error
		Measurement frequency display
2	Yellow, continuous light	Light path free, with function reserve
	Yellow, flashing	No function reserve
	Off	Object detected

Suitable transmitters

Part no.	Designation	Article	Description
50118925	CML730i- T05-1120.R-M12	Light curtain transmitter	Operating range: 0.1 4 m Connection: Connector, M12, Rear side, 5 -pin

Part number code

Part designation: CML7XXi-YZZ-AAAA.BCCCDDD-EEEFFF

CML	Operating principle: Measuring light curtain
7XXi	Series: 720i: 720i series 730i: 730i series
Y	Device type: T: transmitter R: receiver
ZZ	Beam spacing: 05: 5 mm 10: 10 mm 20: 20 mm 40: 40 mm
AAAA	Measurement field length [mm], dependent on beam spacing
В	Equipment: A: connector outlet, axial R: rear connector outlet
CCC	Interface: L: IO-Link /CN: CANopen /PB: PROFIBUS /PN: PROFINET /CV: Analog current and voltage output /D3: RS 485 Modbus
DDD	Special equipment: -PS: Power Setting
EEE	Electrical connection: M12: M12 connector
FFF	-EX: Explosion protection:

Note

A list with all available device types can be found on the Leuze electronic website at www.leuze.com.

Part no.: 50119223 – CML730i-R05-1120.R/CV-M12 – Light curtain receiver

Notes

Observe intended use!

- This product is not a safety sensor and is not intended as personnel protection.
- The product may only be put into operation by competent persons.
- Only use the product in accordance with its intended use.

For UL applications:

• For UL applications, use is only permitted in Class 2 circuits in accordance with the NEC (National Electric Code).

 These proximity switches shall be used with UL Listed Cable assemblies rated 30V, 0.5A min, in the field installation, or equivalent (categories: CYJV/CYJV7 or PVVA/PVVA7)

Accessories

Connection technology - Connection cables

	Part no.	Designation	Article	Description
50		KD S-M12-8A- P1-050		Connection 1: Connector, M12, Axial, Female, A-coded, 8 -pin Connection 2: Open end Shielded: Yes Cable length: 5,000 mm Sheathing material: PUR

Connection technology - Interconnection cables

Part no.	Designation	Article	Description
50129781	KDS DN-M12-5A- M12-5A-P3-050	Interconnection cable	Suitable for interface: IO-Link, DeviceNet, CANopen Connection 1: Connector, M12, Axial, Female, A-coded, 5 -pin Connection 2: Connector, M12, Axial, Male, A-coded, 5 -pin Shielded: Yes Cable length: 5,000 mm Sheathing material: PUR

Mounting technology - Mounting brackets

Part no.	Designation	Article	Description
50142900	BT 700M.5-2SET	Mounting device set	Contains: 2x mounting brackets, 1 teach template, 4 M6 x 10 screws Design of mounting device: Bracket mounting Fastening, at system: Through-hole mounting, T slotted hole Mounting bracket, at device: Screw type, Sliding block Type of mounting device: Rigid Material: Steel

Part no.: 50119223 – CML730i-R05-1120.R/CV-M12 – Light curtain receiver

Mounting technology - Swivel mounts

	Part no.	Designation	Article	Description
R.	429046	BT-2R1	Mounting bracket set	Contains: 2x BT-R swivel mount, 1 cylinder for mounting on the light curtain Fastening, at system: Through-hole mounting Mounting bracket, at device: Clampable Type of mounting device: Turning, 360° Material: Metal, Plastic

Part no.	Designation	Article	Description
50121098	SET MD12-US2-IL1.1 + Zub.		Interface: USB Connections: 2 Piece(s) Degree of protection: IP 20

Services

Part no.	Designation	Article	Description
S981001	CS10-S-110	Start-up support	Details: Performed at location of customer's choosing, duration: max. 10 hours. Conditions: Devices and connection cables are already mounted, price not including travel costs and, if applicable, accommodation expenses. Restrictions: No mechanical (mounting) and electrical (wiring) work performed, no changes (attachments, wiring, programming) to third-party components in the nearby environment.
S981005	CS10-T-110	Product training	Details: Location and content to be agreed upon, duration: max. 10 hours. Conditions: Price not including travel costs and, if applicable, accommodation expenses. Restrictions: Travel costs and accommodation expenses charged separately and according to expenditure.

Note

A list with all available accessories can be found on the Leuze electronic website in the Download tab of the article detailed page.