



## **Model Number**

# ML100-8-W-200-RT/103/115b

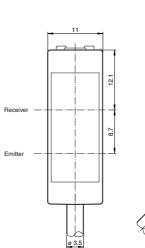
Diffuse mode sensor with 2 m fixed cable and 4-pin, M12 x 1 connector

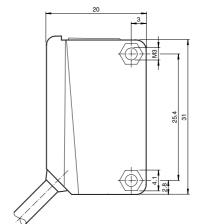
### **Features**

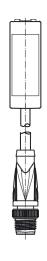
- ٠ Miniature design
- Easy to use
- Very bright, highly visible light spot
- Full metal thread mounting
- Highly visible LEDs for Power ON and switching state
- Not sensitive to ambient light ٠

## **Product information**

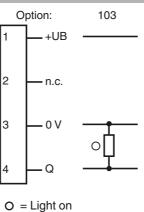
The ML100 series is characterized by its miniature housing with integral, all-metal threaded bushings. All versions are equipped with a visible red transmitter LED. This greatly simplifies installation and commissioning. The switching states are easily visible from all directions thanks to the highly visible LEDs.







### **Electrical connection**

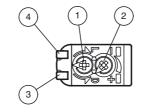


= Dark on

**Pinout** 



# Indicators/operating means



1	Light-Dark-switching		
2	Sensitivity adjuster		
3	Signal display	yellow	
4	Operating display	green	

Pepperl+Fuchs Group www.pepperl-fuchs.com

Refer to "General Notes Relating to Pepperl+Fuchs Product Information" USA: +1 330 486 0001 fa-info@us.pepperl-fuchs.com

Germany: +49 621 776 4411 fa-info@de.pepperl-fuchs.com

Singapore: +65 6779 9091 fa-info@sg.pepperl-fuchs.com



#### **Technical data**

General specifications		
Detection range		0 200 mm
Adjustment range		15 200 mm
Reference target		standard white, 200 mm x 200 mm
Light source		LED
Light type		modulated visible red light
Diameter of the light spot		approx. 170 mm at a distance of 200 mm
Optical face		frontal
Ambient light limit		EN 60947-5-2
Functional safety related parame	eters	
MTTF <sub>d</sub>		860 a
Mission Time (T <sub>M</sub> )		20 a
Diagnostic Coverage (DC)		0 %
Indicators/operating means		
Operation indicator		LED green: power on
Function indicator		LED yellow, lights up with receiver lit
Control elements		sensitivity adjustment
Control elements		Light/Dark switch
Electrical specifications		
Operating voltage	UB	10 30 V DC , class 2
Ripple		max. 10 %
No-load supply current	I <sub>0</sub>	< 20 mA
Output		
Switching type		light/dark on, switchable
Signal output		1 PNP output, short-circuit protected, reverse polarity protecte
		open collector
Switching voltage		max. 30 V DC
Switching current		max. 100 mA , resistive load
Voltage drop	U <sub>d</sub> f	≤ 1.5 V DC
Switching frequency	1	1000 Hz 0.5 ms
Response time		0.5 ms
Ambient conditions		
Ambient temperature		-30 60 °C (-22 140 °F)
Storage temperature		-40 70 °C (-40 158 °F)
Mechanical specifications		1007
Protection degree		
Connection		300 mm fixed cable with 4-pin, M12 x 1 connector
Material		PC (Polycosthonoto)
Housing Optical face		PC (Polycarbonate) PMMA
Mass		
Cable length		approx. 20 g 0.3 m
Compliance with standards and	direct:	
ves	anecu-	-
Directive conformity		
EMC Directive 2004/108/EC		EN 60947-5-2
Standard conformity		
Standards		UL 508
Approvals and certificates		
Approvals and certificates		cULus Listed, Class 2 Power Source. Type 1 enclosure
Approvals and certificates UL approval CCC approval		cULus Listed, Class 2 Power Source, Type 1 enclosure CCC approval / marking not required for products rated ≤36 \

#### Accessories

OMH-ML100-01 Mounting bracket

OMH-ML100-02 Mounting bracket

OMH-ML100-03 Mounting aid for round steel ø 12 mm or sheet 1.5 mm ... 3 mm

OMH-ML100-04 Mounting bracket

OMH-ML100-05 Mounting bracket

OMH-F10-ML100 Mounting aid for ML100 series

**OMH-10** Mounting aid

OMH-ML100-S1 Mounting bracket

V1-G-2M-PUR Female cordset, M12, 4-pin, PUR cable

V1-W-2M-PUR Female cordset, M12, 4-pin, PUR cable

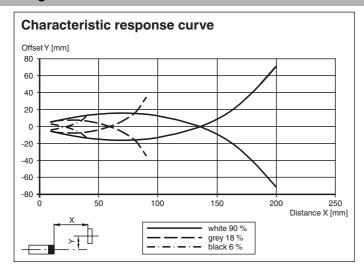
Other suitable accessories can be found at www.pepperl-fuchs.com

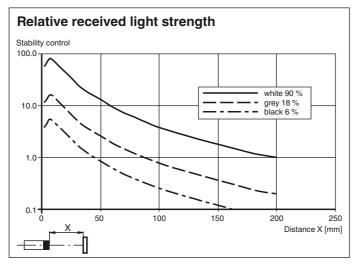
Germany: +49 621 776 4411 fa-info@de.pepperl-fuchs.com

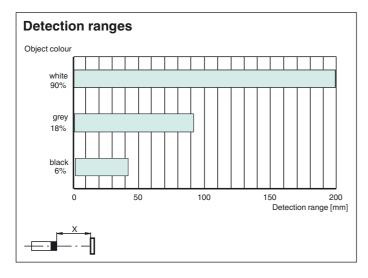


2

## **Curves/Diagrams**







Refer to "General Notes Relating to Pepperl+Fuchs Product Information" Pepperl+Fuchs Group www.pepperl-fuchs.com

USA: +1 330 486 0001 fa-info@us.pepperl-fuchs.com

Germany: +49 621 776 4411 fa-info@de.pepperl-fuchs.com

Singapore: +65 6779 9091 fa-info@sg.pepperl-fuchs.com

