# **SIEMENS**

## Data sheet

## 3LD2164-1GP53




EMERG. STOP SWITCH 3-POLE IU=25, P/AC-23A AT 400V=9.5KW 1NO+1NC, 1 N-TERMINAL INSULATION-ENCLOSED, IP65 ROTARY ACTUATOR RED/YELLOW (EMERG. STOP) METRIC SCREW CONNECTION

Figure similar

Model				
product brand name		SENTRON		
Product designation		Main and EMERGENCY-STOP switches		
Design of the operating mechanism		rotary actuator, red/yellow		
Type of the driving mechanism / motor drive		No		
General technical data				
Number of poles		3		
Type of device		fixed mounting		
Protection against electrical shock		finger-safe		
Mechanical service life (switching cycles) / of the		100 000		
main contacts / typical				
Operating frequency / maximum	1/h	50		
Voltage				
Insulation voltage / Rated value	V	690		
Surge voltage resistance / Rated value	V	6 000		
Protection class				
Protection class IP		IP65		
Electricity				
Continuous current / Rated value	A	25		
Short-time current resistance (Icw) / at 690 V / limited	А	640		
to 1 s / Rated value				
Main circuit				
Operating frequency				
• initial value	Hz	50		

• Full-scale value	Hz	60
Operating power		
• at AC-23 A / at 400 V / Rated value	kW	9.5
• at AC-23 A / at 690 V / Rated value	kW	9.5
• at AC-3 / at 400 V / Rated value	kW	7.5
• at AC-3 / at 690 V / Rated value	kW	7.5
Operating voltage		
• with AC / at 50/60 Hz / Rated value	V	690
Operating current / at AC-21 / Rated value	А	25
Auxiliary circuit		
Number of CO contacts / for auxiliary contacts		0
Number of NC contacts / for auxiliary contacts		1
Number of NO contacts / for auxiliary contacts		1
Operating voltage / of the auxiliary contacts / with AC / maximum	V	500
Continuous current / of the auxiliary contact / Rated value	A	10
Insulation voltage / of the auxiliary switch / Rated value	V	500
Suitability		
Suitability for use		
Main switch		Yes
<ul> <li>switch disconnector</li> </ul>		Yes
<ul> <li>EMERGENCY OFF switch</li> </ul>		Yes
<ul> <li>safety switch</li> </ul>		Yes
<ul> <li>maintenance/repair switch</li> </ul>		Yes
Product details		
Product feature / interlock		Yes
Product expansion / optional		
motor drive		No
Voltage trigger		No
Connections		
Connectable conductor cross-section		
• for main contacts		
— single or multi-stranded / minimum	mm²	1.5
— single or multi-stranded / maximum	mm²	16
<ul> <li>finely stranded / with core end processing / maximum</li> </ul>	mm²	10
— stranded / minimum	mm²	1.5
— stranded / maximum	mm²	16
<ul> <li>for auxiliary contacts</li> </ul>		

— single or multi-stranded / minimum	mm²	0.75
— single or multi-stranded / maximum	mm²	4
— finely stranded / with core end processing / minimum	mm²	0.75
<ul> <li>finely stranded / with core end processing / maximum</li> </ul>	mm²	2.5
— stranded / minimum	mm²	0.75
— stranded / maximum	mm²	4
Type of connectable conductor cross-section	-	
<ul> <li>for main contacts / finely stranded / with core end processing</li> </ul>		10
<ul> <li>for auxiliary contacts</li> </ul>		
— solid		50
— finely stranded / with core end processing		2x (0.75 1.5 mm2), 1x 2.5 mm2
Type of electrical connection		
<ul> <li>for main current circuit</li> </ul>		connection terminals
<ul> <li>for auxiliary contacts</li> </ul>		connection terminals
Requirements		
Design of the fuse link		
<ul> <li>for short-circuit protection of the main circuit / required</li> </ul>		fuse gL/gG: 25 A
<ul> <li>for short-circuit protection of the auxiliary switch</li> <li>/ required</li> </ul>		fuse gL/gG: 10 A
Mechanical Design		
Height	mm	152
Width	mm	100
Depth	mm	117
Mounting type	-	floor mounting
Mounting type		
<ul> <li>front mounting</li> </ul>		No
<ul> <li>front mounting with 4-hole attachment</li> </ul>		No
<ul> <li>front mounting with central attachment</li> </ul>		Yes
<ul> <li>Side-by-side mounting</li> </ul>		No
<ul> <li>rail mounting</li> </ul>		No
Environmental conditions		
Ambient temperature		
<ul> <li>during operation / minimum</li> </ul>	°C	-25
<ul> <li>during operation / maximum</li> </ul>	°C	55
Certificates		
Certificates Equipment marking		
		S



#### Further information

Information- and Downloadcenter (Catalogs, Brochures,...) http://www.siemens.com/lowvoltage/catalogs

Industry Mall (Online ordering system)

https://eb.automation.siemens.com/mall/en/WW/Catalog/Product/3LD21641GP53

Service&Support (Manuals, Certificates, Characteristics, FAQs,...) http://support.automation.siemens.com/WW/view/en/3LD21641GP53/all

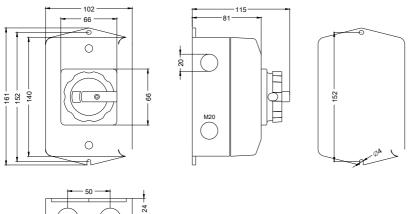
Image database (product images, 2D dimension drawings, 3D models, device circuit diagrams, ...) http://www.automation.siemens.com/bilddb/cax\_en.aspx?mlfb=3LD21641GP53

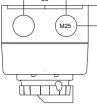
### CAx-Online-Generator

http://www.siemens.com/cax

#### **Tender specifications**

http://ausschreibungstexte.siemens.com/tiplv





last modified:

11.03.2015