

### SURFACE MOUNT DISPLAY

Part Number: KCSA39-105

Hyper Red

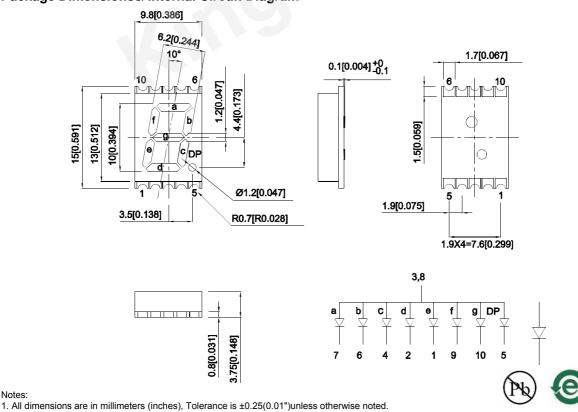
### **Features**

- 0.39 inch digit height.
- Low current operation.
- Excellent character appearance.
- Mechanically rugged.
- Gray face, white segment.
- Package :400pcs / reel.
- Moisture sensitivity level : level 2a.
- RoHS compliant.

## **Description**

The Hyper Red source color devices are made with Al-GalnP on GaAs substrate Light Emitting Diode.

# Package Dimensions& Internal Circuit Diagram



The specifications, characteristics and technical data described in the datasheet are subject to change without prior notice.
 The gap between the reflector and PCB shall not exceed 0.25mm.

SPEC NO: DSAG1140 REV NO: V.9A DATE: JUN/18/2016 PAGE: 1 OF 5
APPROVED: Wynec CHECKED: Joe Lee DRAWN: L.T.Zhang ERP: 1351000344

## **Selection Guide**

Part No.	Emitting Color (Material)	Lens Type	lv (ucd) [1] @ 10mA		Description
			Min.	Тур.	
KCSA39-105	Hyper Red (AlGaInP)	White Diffused	14000	36000	Common Anode, Rt. Hand Decimal.
			*3600	*9000	

### Notes:

- 1. Luminous intensity/ luminous Flux: +/-15%.

  \* Luminous intensity value is traceable to CIE127-2007 standards.

### Electrical / Optical Characteristics at TA=25°C

Symbol	Parameter	Emitting Color	Тур.	Max.	Units	Test Conditions
λpeak	Peak Wavelength	Hyper Red	645		nm	IF=10mA
λD [1]	Dominant Wavelength	Hyper Red	630		nm	IF=10mA
Δλ1/2	Spectral Line Half-width	Hyper Red	28		nm	IF=10mA
С	Capacitance	Hyper Red	35		pF	VF=0V;f=1MHz
VF [2]	Forward Voltage	Hyper Red	1.85	2.5	V	IF=10mA
lr	Reverse Current	Hyper Red		10	uA	V <sub>R</sub> =5V

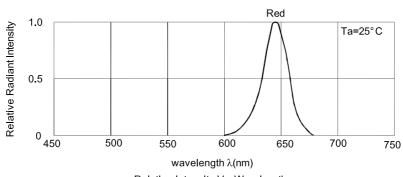
- 1. Wavelength: +/-1nm.
- 2. Forward Voltage: +/-0.1V.
- 3. Wavelength value is traceable to CIE127-2007 standards.
- 4. Excess driving current and / or operating temperature higher than recommended conditions may result in severe light degradation or premature failure.

# Absolute Maximum Ratings at TA=25°C

Parameter	Values	Units	
Power dissipation	75	mW	
DC Forward Current	30	mA	
Peak Forward Current [1]	185	mA	
Reverse Voltage	5	V	
Operating / Storage Temperature	-40°C To +85°C		

- 1.1/10 Duty Cycle, 0.1ms Pulse Width.
   Relative humidity levels maintained between 40% and 60% in production area are recommended to avoid the build-up of static electricity Ref JEDEC/JESD625-A and JEDEC/J-STD-033.

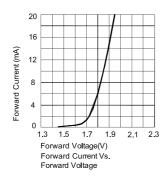
SPEC NO: DSAG1140 **REV NO: V.9A DATE: JUN/18/2016** PAGE: 2 OF 5 APPROVED: Wynec **CHECKED:** Joe Lee DRAWN: L.T.Zhang ERP: 1351000344

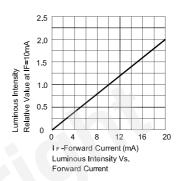


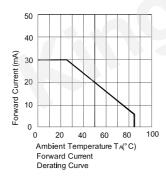
Relative Intensity Vs. Wavelength

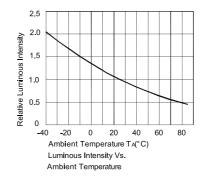
**Hyper Red** 

KCSA39-105



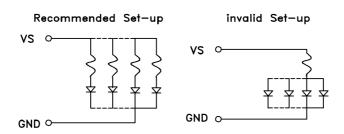




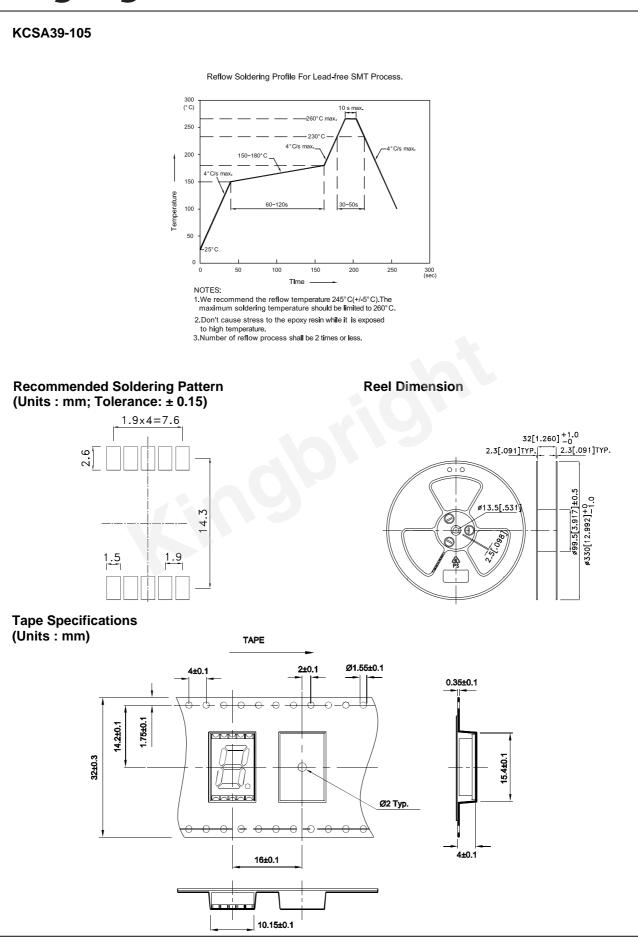


# CIRCUIT DESIGN NOTES

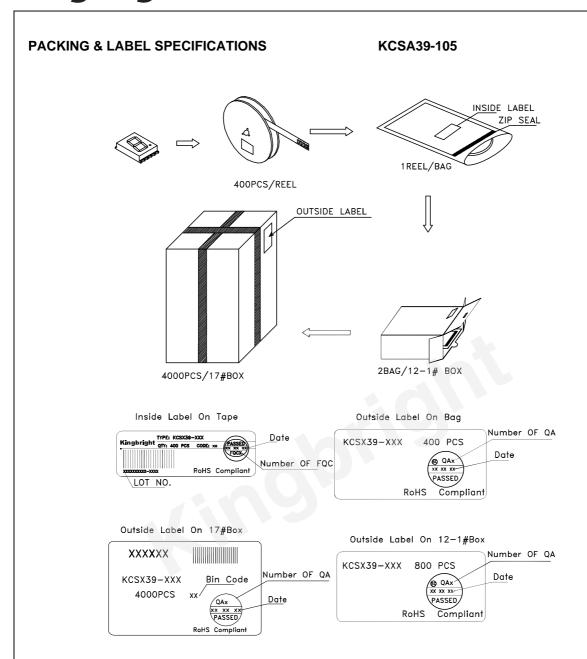
- 1.Protective current—limiting resistors may be necessary to operate the Displays.
- 2.LEDs mounted in parallel should each be placed in series with its own current—limiting resistor.



SPEC NO: DSAG1140 APPROVED: Wynec REV NO: V.9A CHECKED: Joe Lee DATE: JUN/18/2016 DRAWN: L.T.Zhang PAGE: 3 OF 5 ERP: 1351000344



SPEC NO: DSAG1140 APPROVED: Wynec REV NO: V.9A CHECKED: Joe Lee DATE: JUN/18/2016 DRAWN: L.T.Zhang PAGE: 4 OF 5 ERP: 1351000344



### Terms and conditions for the usage of this document

- 1. The information included in this document reflects representative usage scenarios and is intended for technical reference only.
- 2. The part number, type, and specifications mentioned in this document are subject to future change and improvement without notice. Before production usage customer should refer to the latest datasheet for the updated specifications.
- When using the products referenced in this document, please make sure the product is being operated within the environmental and electrical limits specified in the datasheet. If customer usage exceeds the specified limits, Kingbright will not be responsible for any subsequent issues.
- 4. The information in this document applies to typical usage in consumer electronics applications. If customer's application has special reliability requirements or have life-threatening liabilities, such as automotive or medical usage, please consult with Kingbright representative for further assistance.
- 5. The contents and information of this document may not be reproduced or re-transmitted without permission by Kingbright.
- 6. All design applications should refer to Kingbright application notes available at <a href="http://www.kingbright.com/application">http://www.kingbright.com/application</a> notes

SPEC NO: DSAG1140 REV NO: V.9A DATE: JUN/18/2016 PAGE: 5 OF 5
APPROVED: Wynec CHECKED: Joe Lee DRAWN: L.T.Zhang ERP: 1351000344