SIEMENS

Data sheet

3VA2340-5KQ42-0AA0



CIRCUIT BREAKER 3VA2 IEC FRAME 400 BREAKING CAPACITY CLASS M ICU=55KA @ 415 V 4-POLE, LINE PROTECTION ETU860, LSIG, IN=400A OVERLOAD PROTECTION IR=160A ...400A SHORT CIRCUIT PROTECTION ISD=0,6..10X IN, II=1,5..10X IN NEUTRAL PROTECTION ADJUSTABLE (OFF, UPTO 100%) GROUND-FAULT, SWITCHABLE IG=0,2... 1 X IN, TG=0,05-0,8MS BUSBAR CONNECTION

Figure similar

Model				
product brand name		SENTRON		
Product designation		Molded case circuit breaker		
Design of the product		Line protection		
Product variations		Selective Applications		
Ground fault monitoring version		Summation current formation L + N conductor		
Design of the auxiliary release		without auxiliaryrelease		
Design of the auxiliary switch		Without		
Design of the operating mechanism		toggle handle		
Type of the driving mechanism / motor drive		No		
Design of the overcurrent release		ETU860		
General technical data				
Number of poles		4		
Trip class / of the L-trip / with I2t characteristic / initial value		0.5		
Trip class / of the L-trip / with I2t characteristic / Full- scale value		20		
Electrical endurance (switching cycles)				
• at AC-1 / at 380/415 V / at 50/60 Hz		6 000		
Total disconnection time / for G-tripping / with standard characteristic / initial value	S	0.05		
Total disconnection time / for G-tripping / with standard characteristic / Full-scale value	S	0.8		
circuit-breaker / Design		3VA		
Mechanical service life (switching cycles) / typical		15 000		

Voltage		
Insulation voltage / Rated value	V	800
Protection class Protection class IP	-	IP40
Protection class IP / on the front		IP40
Protective function of the overcurrent release		LSIG
		2010
Switching capacity		
Switching capacity class of the circuit breaker		Μ
Dissipation		
Active power loss		
• maximum	W	70
Electricity		
Continuous current / Rated value / maximum	A	400
Continuous current / Rated value	A	400
Adjustable response value current / of the	A	1.5
instantaneous short-circuit release / initial value		
Main airauit	_	
Main circuit Operating voltage	_	
with AC / at 50/60 Hz / Rated value	V	690
Operating current		
at 40 °C / Rated value	А	400
• at 50 °C / Rated value	A	400
• at 60 °C / Rated value	A	380
• at 65 °C / Rated value	A	368
• at 70 °C / Rated value	A	352
	~	552
Auxiliary circuit		
Number of NC contacts / for auxiliary contacts		0
Number of NO contacts / for auxiliary contacts		0
Suitability		
Suitability for use		system protection
Adjustable parameters		
Adjustable response value current		
• for G-tripping / with I2t characteristic / initial	А	0.2
value		
• for G-tripping / with I2t characteristic / Full-scale	А	1
value		
 for G-tripping / with standard characteristic / 	А	0.2
initial value		
• for G-tripping / with standard characteristic /	А	1
Full-scale value		

• • • • • • • • • • • • • • • • • • •	٨	10
of I-trip / Full-scale value	A A	10 0.6
 of the short-time delayed short-circuit release / initial value 	A	0.6
 of the short-time delayed short-circuit release / Full-scale value 	A	10
 of S-trip / with standard characteristic / initial value 	А	0.6
 of S-trip / with standard characteristic / Full- scale value 	A	10
 for N-conductor protection / initial value 	А	0.2
 for N-conductor protection / Full-scale value 	А	1
Adjustable delay time		
 for G-tripping / with I2t characteristic / initial value 	S	0.05
 for G-tripping / with I2t characteristic / Full-scale value 	S	0.8
 of S-trip / with I2t characteristic / initial value 	S	0.05
 of S-trip / with I2t characteristic / Full-scale value 	S	0.5
 of S-trip / with standard characteristic / initial value 	S	0.05
 of S-trip / with standard characteristic / Full- scale value 	S	0.5
Adjustable response value current / of the current- dependent overload release / initial value	A	0.4
Product details		
Product component		
Trip indicator		No
● display		Yes
undervoltage release		No
Product property		
 of the circuit breaker with tripping unit / Tripping characteristic adjustable 		No
 for neutral conductors / upgradeable/retrofittable / Short-circuit and overload proof 		No
Product expansion / optional / motor drive		Yes
Product function		
Product function		
 Intrinsic device protection 		Yes
 communication function 		Yes
• Dhara failum data tian		No
 Phase failure detection 		NO

Accessories		
Manufacturer article number / of the supplied basic switch		<u>3VA2340-5KQ42-0AA0</u>
Short circuit		
Operational short-circuit current breaking capacity		
(lcs)		
• at 240 V / Rated value	kA	85
• at 415 V / Rated value	kA	55
• at 690 V / Rated value	kA	5
Maximum short-circuit current breaking capacity (Icu)		
• at 240 V / Rated value	kA	85
• at 415 V / Rated value	kA	55
• at 690 V / Rated value	kA	5
Short-circuit current making capacity (Icm)		
• at 240 V / Rated value	kA	187
 at 415 V / Rated value 	kA	121
• at 690 V / Rated value	kA	7.5
connections		
Arrangement of electrical connectors / for main		Front terminal
current circuit	_	
Type of connectable conductor cross-section		20 x 1
• for flat-bar terminal connection / minimum		
• for flat-bar terminal connection / maximum	_	35 x 10
Type of electrical connection / for main current circuit		Lug terminal
lechanical Design		
Height	mm	248
Width	mm	184
Depth Mounting form	mm	137
Mounting type		fixed mounting
nvironmental conditions		
Ambient temperature	°C	25
• during operation / minimum		-25
during operation / maximum	°C	70
• during storage / minimum	°C	-40
 during storage / maximum 	°C	80
Certificates		
Equipment marking		0
• acc. to DIN EN 61346-2		Q
• acc. to DIN EN 81346-2		Q

General Product Approval	EMC	Declaration of Conformity	other
EAC	other	EG-Konf.	other

urther information

Information- and Downloadcenter (Catalogs, Brochures,...) http://www.siemens.com/lowvoltage/catalogs

Industry Mall (Online ordering system)

https://eb.automation.siemens.com/mall/en/WW/Catalog/Product/3VA23405KQ420AA0

Service&Support (Manuals, Certificates, Characteristics, FAQs,...) http://support.automation.siemens.com/WW/view/en/3VA23405KQ420AA0/all

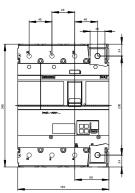
Image database (product images, 2D dimension drawings, 3D models, device circuit diagrams, ...) http://www.automation.siemens.com/bilddb/cax_en.aspx?mlfb=3VA23405KQ420AA0

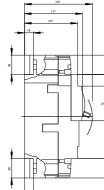
CAx-Online-Generator

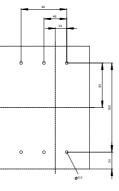
http://www.siemens.com/cax

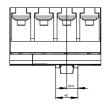
Tender specifications

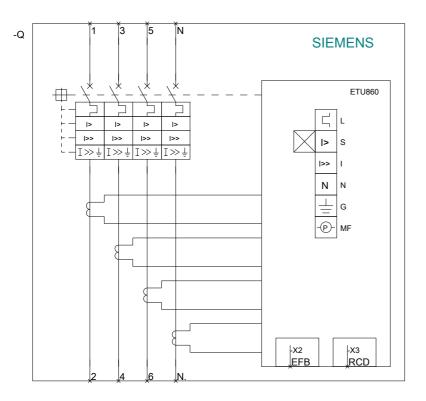
http://ausschreibungstexte.siemens.com/tiplv











last modified:

11.03.2015