Glass Passivated Bridge Rectifier





Features:

- Rating to 1,000V PRVP
- · Ideal for Printed Circuit Board
- · Low Forward Voltage Drop, High Current Capability
- Reliable Low Cost Construction Utilizing Moulded Plastic Technique Results in Inexpensive Product

Maximum Ratings and Thermal Characteristics

Ratings at 25°C ambient temperature unless otherwise specified Single phase, half wave, 60Hz, resistive or inductive load. For capacitive load, derate by 20%.

Characteristic	Symbol	DF06S-T	Units
Maximum repetitive peak reverse voltage	VRRM	600	V
Maximum RMS voltage	Vrws	420	V
Maximum DC blocking voltage	V DC	600	V
Maximum average forward Output current at T _A = 40°C	lf(AV)	1	А
Peak forward surge current 8.3ms single half-sine-wave superimposed on rated load (JEDEC METHOD)	IFSM	50	А
Maximum instantaneous forward voltage at 1A DC	VF	1.1	V
Maximum DC reverse current T _J =25°C at rated DC blocking voltage T _J =125°C	lr	10 500	μА
It Rating for fusing (t < 8.3ms)	l²t	10.4	A ² S
Typical junction capacitance per element (Note1)	Сл	25	pF
Typical thermal resistance (Note 2)	Rеја	40	°CW
Operating junction and storage temperature range	Тл, Тѕтс	-55 to +150	°C

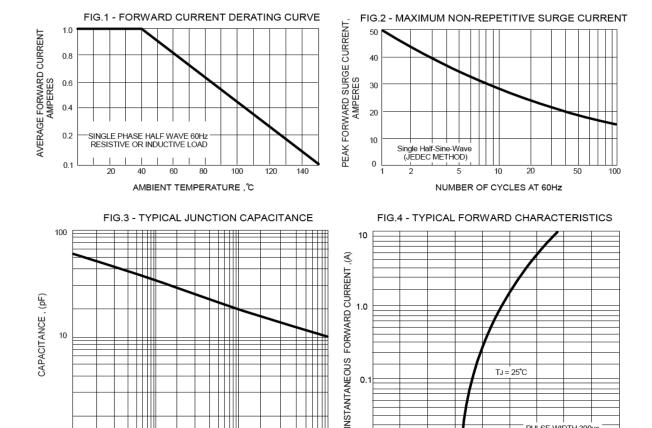
Note:

- (1) Measured at 1MHz and applied reverse voltage of 4V DC
- (2) Thermal resistance from junction to ambient mounted on PCB with 0.5" × 0.5" (13 × 13mm) copper pads



Glass Passivated Bridge Rectifier





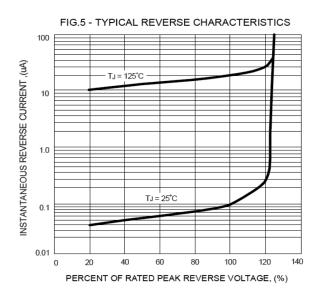
.01

0.4

0.6

8.0

INSTANTANEOUS FORWARD VOLTAGE, VOLTS



Newark.com/multicomp-pro Farnell.com/multicomp-pro Element14.com/multicomp-pro

T_J = 25°C, f = 1MHz

REVERSE VOLTAGE, VOLTS

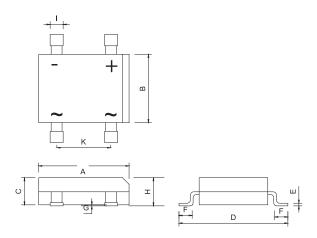


PULSE WIDTH 300us 2% DUTY CYCLE

Glass Passivated Bridge Rectifier



Package Outline Dimensions



DFS				
Dim.	Min.	Max.		
А	8.2	8.6		
В	6.1	6.5		
С	2.35	2.65		
D	9.6	10.1		
E	0.25 Typ.			
F	0.9	1.5		
G	0.2 Max.			
Н	2.5	2.8		
I	1	1.4		
K	4.8	5.2		

Dimensions: Millimetres

Package Information

Device	Package	Shipping
DF06S-T	DFS	50unit/pipe

Part Number Table

Description	Part Number
Glass Passivated Bridge Rectifier	DF06S-T

Important Notice: This data sheet and its contents (the "Information") belong to the members of the AVNET group of companies (the "Group") or are licensed to it. No licence is granted for the use of it other than for information purposes in connection with the products to which it relates. No licence of any intellectual property rights is granted. The Information is subject to change without notice and replaces all data sheets previously supplied. The Information supplied is believed to be accurate but the Group assumes no responsibility for its accuracy or completeness, any error in or omission from it or for any use made of it. Users of this data sheet should check for themselves the Information and the suitability of the products for their purpose and not make any assumptions based on information included or omitted. Liability for loss or damage resulting from any reliance on the Information or use of it (including liability resulting from negligence or where the Group was aware of the possibility of such loss or damage arising) is excluded. This will not operate to limit or restrict the Group's liability for death or personal injury resulting from its negligence. Multicomp Pro is the registered trademark of Premier Famell Limited 2019.

Newark.com/multicomp-pro Farnell.com/multicomp-pro Element14.com/multicomp-pro

