Data sheet

REVERSING CONTACTOR COMBINATION 37KW, SIZE S3, AC 110V, 50/60HZ



Figure similar

Product brand name	SIRIUS		
Product designation	Reversing contactor assembly		
Product type designation	3RA23		
Manufacturer's article number			
 1 of the supplied contactor 	3RT2045-1AG20		
 2 of the supplied contactor 	3RT2045-1AG20		
 of the supplied RS assembly kit 	3RA2943-2AA1		

General technical data		
Size of contactor	S3	
Product extension		
 Auxiliary switch 	Yes	
Insulation voltage		
 with degree of pollution 3 rated value 	690 V	
Degree of pollution	3	
Surge voltage resistance rated value	6 kV	
Protection class IP		
• on the front	IP20	

Shock resistance at rectangular impulse	07.45
• at AC	6.7 g / 5 ms, 4.0 g / 10 ms
Shock resistance with sine pulse	
• at AC	10.6 g / 5 ms, 6.3 g / 10 ms
Mechanical service life (switching cycles)	
 of contactor typical 	10 000 000
 of the contactor with added auxiliary switch 	10 000 000
block typical	
Equipment marking	
• acc. to DIN EN 81346-2	Q
Ambient conditions	
Installation altitude at height above sea level	
• maximum	2 000 m
Ambient temperature	
during operation	60 °C
during storage	-55 +80 °C
Main circuit	
Number of poles for main current circuit	3
Number of NO contacts for main contacts	3
Number of NC contacts for main contacts	0
Operating voltage	
at AC-3 rated value maximum	1 000 V
Operating current	
● at AC-1 at 400 V	
— at ambient temperature 40 °C rated value	125 A
— at ambient temperature 60 °C rated value	105 A
Operating frequency	
• at AC-1 maximum	900 1/h
• at AC-2 maximum	400 1/h
• at AC-3 maximum	1 000 1/h
• at AC-4 maximum	300 1/h
Control circuit/ Control	
Type of voltage of the control supply voltage	AC
Control supply voltage 1 at AC	
• at 50 Hz rated value	110 V
• at 60 Hz rated value	110 V
Operating range factor control supply voltage rated value of magnet coil at AC	
● at 50 Hz	0.8 1.1
● at 60 Hz	0.85 1.1
Apparent pick-up power of magnet coil at AC	

● at 50 Hz	348 V·A
● at 60 Hz	296 V·A
Inductive power factor with closing power of the coil	
● at 50 Hz	0.62
● at 60 Hz	0.55
Apparent holding power of magnet coil at AC	
● at 50 Hz	25 V·A
● at 60 Hz	18 V·A
Inductive power factor with the holding power of the coil	
● at 50 Hz	0.35
● at 60 Hz	0.41
Auxiliary circuit Number of NC contacts	
• for auxiliary contacts	0
— per direction of rotation	0
— instantaneous contact	O .
Number of NO contacts	
• for auxiliary contacts	
— per direction of rotation	1
— instantaneous contact	0
Operating current of auxiliary contacts at AC-12 maximum	10 A
Operating current of auxiliary contacts at AC-15	
• at 230 V	6 A
● at 400 V	3 A
Operating current of auxiliary contacts at DC-13	
● at 24 V	10 A
● at 60 V	2 A
• at 110 V	1 A
• at 220 V	0.3 A
UL/CSA ratings	
Full-load current (FLA) for three-phase AC motor	
• at 480 V rated value	77 A
• at 600 V rated value	62 A
Yielded mechanical performance [hp]	
• for single-phase AC motor	
— at 110/120 V rated value	7.5 hp
— at 230 V rated value	15 hp
• for three-phase AC motor	
— at 200/208 V rated value	25 hp

— at 220/230 V rated value	30 hp
— at 460/480 V rated value	60 hp
— at 575/600 V rated value	60 hp
Contact rating of auxiliary contacts according to UL	A600 / Q600

Short-circuit protection

Design of the fuse link

• for short-circuit protection of the main circuit

— with type of coordination 1 required

- with type of assignment 2 required

• for short-circuit protection of the auxiliary switch required

gG NH 3NA, DIAZED 5SB, NEOZED 5SE: 250 A gG NH 3NA, DIAZED 5SB, NEOZED 5SE: 160 A fuse gG: 10 A

nstallation/ mounting/ dimensions Mounting position	+/-180° rotation possible on vertical mounting surface; can be
Mounting position	tilted forward and backward by +/- 22.5° on vertical mounting
	surface
Mounting type	screw and snap-on mounting onto 35 mm standard mounting rail
Height	160 mm
Width	150 mm
Depth	152 mm
Required spacing	
with side-by-side mounting	
— forwards	10 mm
— Backwards	0 mm
— upwards	10 mm
— downwards	10 mm
— at the side	10 mm
for grounded parts	
— forwards	10 mm
— Backwards	0 mm
— upwards	10 mm
— at the side	10 mm
— downwards	10 mm
• for live parts	
— forwards	10 mm
— Backwards	0 mm
— upwards	10 mm
— downwards	10 mm
	10 mm
— at the side	10 111111

Connections/Terminals

Type of electrical connection

• for main current circuit screw-type terminals

 for auxiliary and control current circuit 	screw-type terminals		
Type of connectable conductor cross-sections			
• for main contacts			
— single or multi-stranded	2x (2.5 16 mm²), 2x (10 50 mm²), 1x (10 70 mm²)		
 finely stranded with core end processing 	2x (2.5 35 mm²), 1x (2.5 50 mm²)		
 finely stranded without core end processing 	2x (10 35 mm²), 1x (10 50 mm²)		
 at AWG conductors for main contacts 	2x (10 1/0), 1x (10 2/0)		
Type of connectable conductor cross-sections			
 for auxiliary contacts 			
— single or multi-stranded	2x (0,5 1,5 mm²), 2x (0,75 2,5 mm²)		
 finely stranded with core end processing 	2x (0.5 1.5 mm²), 2x (0.75 2.5 mm²)		
at AWG conductors for auxiliary contacts	2x (20 16), 2x (18 14)		

Safety related data	
Proportion of dangerous failures	
 with low demand rate acc. to SN 31920 	40 %
• with high demand rate acc. to SN 31920	73 %
T1 value for proof test interval or service life acc. to IEC 61508	20 y

Communication/ Protocol	
Product function Bus communication	No
Protocol is supported	
AS-interface protocol	No
Product function Control circuit interface with IO link	No

Certificates/approvals

General Product Approval	Declaration of	Test	Marine / Shipping	
	Conformity	Certificates		













GL

Marine / Shipping

RMR



Confirmation

other

Further informatior

LRS

Information- and Downloadcenter (Catalogs, Brochures,...) http://www.siemens.com/industrial-controls/catalogs

Industry Mall (Online ordering system)

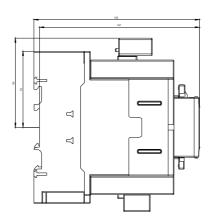
https://mall.industry.siemens.com/mall/en/en/Catalog/product?mlfb=3RA2345-8XB30-1AG2

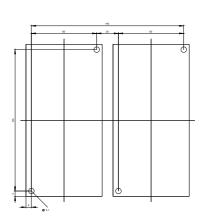
Cax online generator

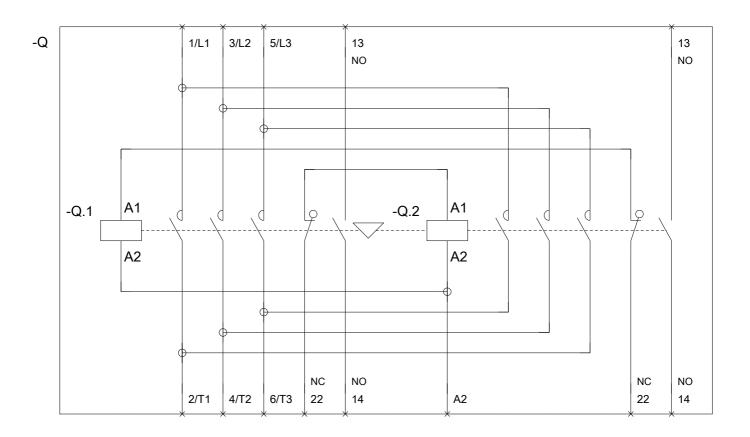
http://support.automation.siemens.com/WW/CAXorder/default.aspx?lang=en&mlfb=3RA2345-8XB30-1AG2

Service&Support (Manuals, Certificates, Characteristics, FAQs,...) https://support.industry.siemens.com/cs/ww/en/ps/3RA2345-8XB30-1AG2

Image database (product images, 2D dimension drawings, 3D models, device circuit diagrams, EPLAN macros, ...) http://www.automation.siemens.com/bilddb/cax_de.aspx?mlfb=3RA2345-8XB30-1AG2&lang=en







last modified: 10/13/2017