



SICK Sensor Intelligence.

ELECTRO-MECHANICAL SAFETY SWITCHES

i10-HB213 | i10H ELECTRO-MECHANICAL SAFETY SWITCHES

Ordering information



Туре	Part no.
i10-HB213	6025053

Other models and accessories -> www.sick.com/i10H

Detailed technical data

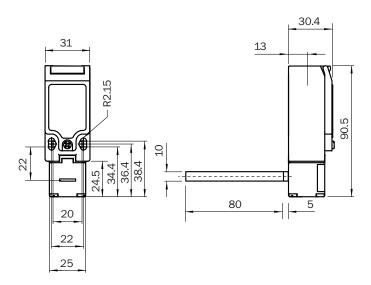
Features	
Number of positive action N/C contacts	2
Number of N/O contacts	1
Actuation frequency	≤ 3,600 /h
Actuation torque	≥ 0.08 Nm
Directions of rotation	2
Switching angle	Adjustable 5° 14°
Safety-related parameters	
B _{10d} parameter	2×10^6 switching cycles (with small load)
Туре	Type 1 (EN ISO 14119)
Actuator coding level	Uncoded (EN ISO 14119)
Safe state in the event of a fault	The switch has no internal fault detection and is unable to assume a safe state in the event of a fault. Fault detection is performed by the connected safety-related logic unit.
Functions	
Safe series connection	None, only individual wiring (with diagnostics)
Interfaces	
Connection type	Cable gland, 1 x M16
Electrical data	
Switching principle	Slow action switching element
Usage category	AC-15/DC-13 (IEC 60947-5-1)
Rated operating current (voltage)	3 A (240 V AC) 2 A (24 V DC)
Rated insulation voltage U _i	250 V
Rated impulse withstand voltage $\mathbf{U}_{\mathrm{imp}}$	2,500 V AC
Short-circuit protection	3 A gG
Switching voltage	≥ 5 V DC
Switching current (switching voltage)	≥ 5 mA (5 V DC)

i10-HB213 | i10H ELECTRO-MECHANICAL SAFETY SWITCHES

Mechanical data

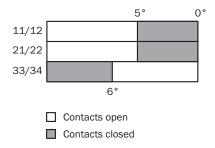
Weight	0.17 kg	
Housing material	Glass-fiber reinforced polyester	
Mechanical life	1 x 10 ⁶ switching cycles	
Ambient data		
Enclosure rating	IP67 (IEC 60529)	
Ambient operating temperature	-20 °C +80 °C	
Storage temperature	-20 °C +80 °C	
Classifications		
eCl@ss 5.0	27272601	
eCl@ss 5.1.4	27272601	
eCl@ss 6.0	27272601	
eCl@ss 6.2	27272601	
eCl@ss 7.0	27272601	
eCl@ss 8.0	27272601	
eCl@ss 8.1	27272601	
eCl@ss 9.0	27272601	
eCl@ss 10.0	27272601	
eCl@ss 11.0	27272601	
eCl@ss 12.0	27272601	
ETIM 5.0	EC001829	
ETIM 6.0	EC001829	
ETIM 7.0	EC001829	
ETIM 8.0	EC001829	
UNSPSC 16.0901	39122205	

Dimensional drawing (Dimensions in mm (inch))



i10-HB213 | i10H ELECTRO-MECHANICAL SAFETY SWITCHES

Actuator travel diagram



Switching elements

	Not actuated	Actuated
Switching element 11	⊖ 11 010 12 23 0 0 24	ρ 11 <u>οιο</u> 12 23 σ¹ο 24
Switching element Switching element 21 11	$ \begin{array}{c} & & & \\ \Theta & 11 & \bullet 10 & 12 \\ \Theta & 21 & \bullet 0 & 22 \\ & & 33 & \bullet & 34 \end{array} $	ρ 11 οιο 12 21 οιο 22 33 σιο 34

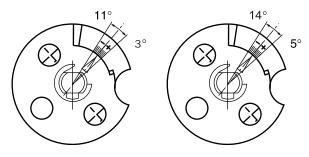
Switching element 11:

1 positive action N/C contact + 1 N/O contact

Switching element 21:

2 positive action N/C contacts + 1 N/O contact

Adjustments



SICK AT A GLANCE

SICK is one of the leading manufacturers of intelligent sensors and sensor solutions for industrial applications. A unique range of products and services creates the perfect basis for controlling processes securely and efficiently, protecting individuals from accidents and preventing damage to the environment.

We have extensive experience in a wide range of industries and understand their processes and requirements. With intelligent sensors, we can deliver exactly what our customers need. In application centers in Europe, Asia and North America, system solutions are tested and optimized in accordance with customer specifications. All this makes us a reliable supplier and development partner.

Comprehensive services complete our offering: SICK LifeTime Services provide support throughout the machine life cycle and ensure safety and productivity.

For us, that is "Sensor Intelligence."

WORLDWIDE PRESENCE:

Contacts and other locations -www.sick.com



Online data sheet

