# **SIEMENS**

### Data sheet

## 3VA1180-6EE42-0AA0



CIRCUIT BREAKER 3VA1 IEC FRAME 160 BREAKING CAPACITY CLASS H ICU=70KA @ 415 V 4-POLE, LINE PROTECTION TM220, ATFM, IN=80A OVERLOAD PROTECTION IR=56A ...80A SHORT CIRCUIT PROTECTION II=10 X IN NEUTRAL UNPROTECTED BUSBAR CONNECTION

Figure similar

| Model   |   |                             |
|---|---|-----------------------------|
| product brand name  |   | SENTRON                     |
| Product designation   |   | Molded case circuit breaker |
| Design of the product   |   | Line protection             |
| Product variations  |   | General Applications        |
| Ground fault monitoring version   |   | Without                     |
| Design of the auxiliary release   |   | Without auxiliary release   |
| Design of the auxiliary switch  |   | Without                     |
| Design of the operating mechanism   |   | toggle handle               |
| Type of the driving mechanism / motor drive                                 |   | No                          |
| Design of the overcurrent release   |   | TM220                       |
| General technical data  |   |                             |
| Number of poles   |   | 4                           |
| Trip class / of the L-trip / with I2t characteristic / initial value        |   | 1                           |
| Trip class / of the L-trip / with I2t characteristic / Full-<br>scale value |   | 1                           |
| Electrical endurance (switching cycles)                                     |   |                             |
| • at AC-1 / at 380/415 V / at 50/60 Hz                                      |   | 8 000                       |
| circuit-breaker / Design  |   | 3VA                         |
| Mechanical service life (switching cycles) / typical                        |   | 15 000                      |
| Voltage   |   |                             |
| Insulation voltage / Rated value  | V | 800                         |
| Protection class  |   |                             |

| Protection class IP   |     | IP40              |
|---|-----|-------------------|
| Protection class IP / on the front  | -   | IP40              |
| Protective function of the overcurrent release  | -   | LI                |
| Quitching conscitu  | _   |                   |
| Switching capacity Switching capacity class of the circuit breaker                                | -   | Н                 |
|   |     |                   |
| Dissipation   |     |                   |
| Active power loss   | 14/ | 10.0              |
| • maximum   | W   | 19.2              |
| Electricity   |     |                   |
| Continuous current / Rated value / maximum  | А   | 160               |
| Continuous current / Rated value  | А   | 80                |
| Adjustable response value current   |     |                   |
| <ul> <li>of the current-dependent overload release /<br/>Full-scale value</li> </ul>              | A   | 1                 |
| <ul> <li>of the instantaneous short-circuit release / initial value</li> </ul>                    | A   | 10                |
| Main circuit  |     |                   |
| Operating voltage   |     |                   |
| <ul> <li>with AC / at 50/60 Hz / Rated value</li> </ul>   | V   | 690               |
| <ul> <li>for DC / Rated value</li> </ul>  | V   | 600               |
| Operating current   | _   |                   |
| • at 40 °C / Rated value  | А   | 80                |
| • at 50 °C / Rated value  | А   | 80                |
| ● at 55 °C / Rated value  | А   | 78                |
| • at 60 °C / Rated value  | А   | 77                |
| ● at 65 °C / Rated value  | А   | 75                |
| • at 70 °C / Rated value  | А   | 74                |
| Auxiliary circuit   |     |                   |
| Number of CO contacts / for auxiliary contacts  |     | 0                 |
| Suitability   |     |                   |
| Suitability for use   |     | system protection |
| Adjustable parameters   |     |                   |
| Adjustable response value current   |     |                   |
| <ul> <li>of I-trip / Full-scale value</li> </ul>  | А   | 10                |
| <ul> <li>for N-conductor protection / initial value</li> </ul>                                    | А   | 0                 |
| <ul> <li>for N-conductor protection / Full-scale value</li> </ul>                                 | А   | 0                 |
| Adjustable response value current / of the current-<br>dependent overload release / initial value | A   | 0.7               |
| Product details   |     |                   |
| Product component   |     |                   |

| • Trip indicator  |    | No                        |
|---|----|---------------------------|
| ● display   |    | No                        |
| Voltage trigger   |    | No                        |
| <ul> <li>undervoltage release</li> </ul>  |    | No                        |
| <ul> <li>undervoltage release with leading contact</li> </ul>   |    | No                        |
| Product property  |    |                           |
| <ul> <li>for neutral conductors /<br/>upgradeable/retrofittable / Short-circuit and<br/>overload proof</li> </ul> |    | No                        |
| Product expansion / optional / motor drive  |    | Yes                       |
| Product function  |    |                           |
| Product function  |    |                           |
| <ul> <li>Intrinsic device protection</li> </ul>   |    | Yes                       |
| <ul> <li>communication function</li> </ul>  |    | No                        |
| <ul> <li>Phase failure detection</li> </ul>   |    | No                        |
| <ul> <li>other measurement function</li> </ul>  |    | No                        |
| Accessories   |    |                           |
| Manufacturer article number / of the supplied basic switch  |    | <u>3VA1180-6EE42-0AA0</u> |
| Short circuit   |    |                           |
| Operational short-circuit current breaking capacity (Ics)   |    |                           |
| • at 240 V / Rated value  | kA | 100                       |
| • at 415 V / Rated value  | kA | 70                        |
| • at 440 V / Rated value  | kA | 36                        |
| • at 500 V / Rated value  | kA | 15                        |
| • at 690 V / Rated value  | kA | 5                         |
| Maximum short-circuit current breaking capacity (Icu)   |    |                           |
| • at 240 V / Rated value  | kA | 100                       |
| • at 415 V / Rated value  | kA | 70                        |
| • at 440 V / Rated value  | kA | 36                        |
| • at 500 V / Rated value  | kA | 20                        |
| • at 690 V / Rated value  | kA | 10                        |
| Short-circuit current making capacity (Icm)   |    |                           |
| • at 240 V / Rated value  | kA | 220                       |
| • at 415 V / Rated value  | kA | 154                       |
| • at 690 V / Rated value  | kA | 17                        |
| Connections   |    |                           |
| Arrangement of electrical connectors / for main   |    | Front terminal            |
| current circuit   |    |                           |

Type of connectable conductor cross-section

|  | <u>ther</u> | EG-Konf.                     |                   |
|--|-------------|------------------------------|-------------------|
| General Product Approval EMC                                   |             | Declaration of<br>Conformity | Shipping Approval |
| • acc. to DIN EN 81346-2                                       |             | Q                            |                   |
| • acc. to DIN EN 61346-2                                       |             | Q                            |                   |
| quipment marking   |             |                              |                   |
| rtificates   |             |                              |                   |
| <ul> <li>during storage / maximum</li> </ul>                   | °C          | 80                           |                   |
| <ul> <li>during storage / minimum</li> </ul>                   | °C          | -40                          |                   |
| <ul> <li>during operation / maximum</li> </ul>                 | °C          | 70                           |                   |
| <ul> <li>during operation / minimum</li> </ul>                 | °C          | -25                          |                   |
| mbient temperature   |             |                              |                   |
| vironmental conditions   |             |                              |                   |
| Nounting type  |             | fixed mount                  | ing               |
| Depth  | mm          | 70                           |                   |
| Vidth  | mm          | 101.6                        |                   |
| leight   | mm          | 130                          |                   |
| echanical Design   |             |                              |                   |
| ype of electrical connection / for main current circ           | uit         | Lug termina                  | l                 |
| <ul> <li>for flat-bar terminal connection / maximum</li> </ul> |             | 17 x 6.5                     |                   |
|  |             |                              |                   |

| -urther | information |  |
|---------|-------------|--|
| ununun  | mornation   |  |

Information- and Downloadcenter (Catalogs, Brochures,...) http://www.siemens.com/lowvoltage/catalogs

Industry Mall (Online ordering system)

https://eb.automation.siemens.com/mall/en/WW/Catalog/Product/3VA11806EE420AA0

Service&Support (Manuals, Certificates, Characteristics, FAQs,...) http://support.automation.siemens.com/WW/view/en/3VA11806EE420AA0/all

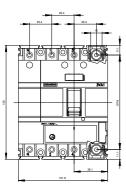
Image database (product images, 2D dimension drawings, 3D models, device circuit diagrams, ...) http://www.automation.siemens.com/bilddb/cax\_en.aspx?mlfb=3VA11806EE420AA0

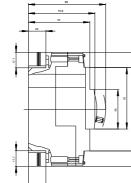
#### CAx-Online-Generator

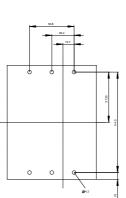
http://www.siemens.com/cax

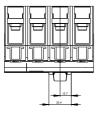
#### **Tender specifications**

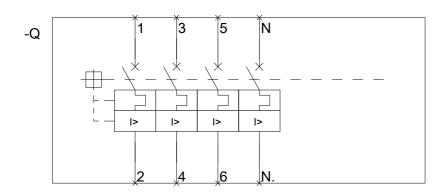
http://ausschreibungstexte.siemens.com/tiplv











last modified:

11.03.2015